MERIT PACKAGING LIMITED





ANNUAL REPORT 2018







Contents

Corporate Information	02
Notice of Annual General Meeting	03
Review Report by the Chairman	06
Review Report by the Chairman - Urdu	07
Directors' Report	08
Directors' Report - Urdu	15
Statement of Value Added and its Distribution	22
Six Years Key Operating and Financial Data	23
Vertical and Horizontal Analysis	24
Graphs	25
Independent Auditor's Review Report on Statement of Compliance	26
Statement of Compliance with listed Companies (Code Of Corporate Governance) Regulations, 2017	27
Pattern of Holding of Shares	29
Details of Pattern of Shareholding	30
Independent Auditor's Report to the Members	31
Statement of Financial Position	36
Profit and Loss Account	37
Statement of Comprehensive Income	38
Cash Flow Statement	39
Statement of Changes in Equity	40
Notes to the Financial Statements	41
Jama Punji	78
Form of Proxy	79
	Review Report by the Chairman Review Report by the Chairman - Urdu Directors' Report Directors' Report - Urdu Statement of Value Added and its Distribution Six Years Key Operating and Financial Data Vertical and Horizontal Analysis Graphs Independent Auditor's Review Report on Statement of Compliance Statement of Compliance with listed Companies (Code Of Corporate Governance) Regulations, 2017 Pattern of Holding of Shares Details of Pattern of Shareholding Independent Auditor's Report to the Members Statement of Financial Position Profit and Loss Account Statement of Comprehensive Income Cash Flow Statement Statement of Changes in Equity Notes to the Financial Statements Jama Punji



Corporate Information

Board of Directors Iqbal Ali Lakhani Amin Mohammed Lakhani Anushka Zulfiqar Lakhani Tasleemuddin Ahmed Batlay Shaikh Muhammad Barinuddin Sheikh Asim Rafiq Farrukh Shauket Ansari Moin M. Fudda (From May 04, 2018) Shahid Ahmed Khan (Upto May 04, 2018)

Chairman

Advisor

Sultan Ali Lakhani

Chief Executive Officer

Shahid Ahmed Khan

Audit Committee

Shaikh Muhammad Barinuddin Iqbal Ali Lakhani (Upto May 15, 2018) Amin Mohammed Lakhani (From May 15, 2018) Tasleemuddin Ahmed Batlay

Chairman

Human Resource and Remuneration Committee

Shaikh Muhammad Barinuddin (From May 15, 2018) Chairman Iqbal Ali Lakhani

Tasleemuddin Ahmed Batlay Shahid Ahmed Khan

Company Secretary Mansoor Ahmed

Auditors

BDO Ebrahim & Co. **Chartered Accountants**

Al-Baraka Bank (Pakistan) Limited Askari Bank Limited BankIslami Pakistan Limited Dubai Islamic Bank Pakistan Limited Habib Bank Limited Habib Bank Limited - Islamic Banking JS Bank Limited

MCB Bank Limited MCB Islamic Bank Limited Meezan Bank Limited National Bank of Pakistan Soneri Bank Limited United Bank Limited - Ameen

Shares Registrar

FAMCO Associates (Pvt) Ltd 8-F, Near Hotel Faran, Nursery Block-6, P.E.C.H.S., Shahra-e-Faisal, Karachi. Email: info.sharae@famco.com.pk Phone: (021) 34380101 - 2 Fax: (021) 34380106 Website: www.famco.com.pk

Registered Office

Lakson Square, Building No. 2, Sarwar Shaheed Road, Karachi-74200, Pakistan.

Karachi Factory
17-B, Sector 29, Korangi Industrial Township, Karachi.

Lahore Factory

224/B, Sunder Industrial Estate, Sunder, Raiwind Road, Lahore.

Website

www.meritpack.com



Notice of Annual General Meeting

NOTICE IS HEREBY GIVEN that the 38th Annual General Meeting of MERIT PACKAGING LIMITED will be held on Monday, October 22, 2018 at 11:00 a.m. at Avari Towers Hotel, Fatima Jinnah Road, Karachi to transact the following business:

ORDINARY BUSINESS

- 1. To receive, consider and adopt the audited financial statements of the Company for the year ended June 30, 2018 together with the Directors' and Auditors' reports thereon.
- 2. To appoint Auditors and fix their remuneration.

SPECIAL BUSINESS

- 3. To consider to pass the following resolutions as special resolution:
- a) "RESOLVED that the transactions carried out in normal course of business with associated companies/related parties as disclosed in Note No.46 during the year ended June 30, 2018 be and are hereby ratified and approved."
- b) "RESOLVED that the Chief Executive Officer of the Company be and is hereby authorized to approve all the transactions carried out and to be carried out in normal course of business with associated companies/related parties during the ensuing year ending June 30, 2019 and in this connection the Chief Executive Officer be and is hereby also authorized to take any and all necessary actions and sign/execute any and all such documents/indentures as may be required in this regard on behalf of the Company."

Statement under Section 134 of the Companies Act, 2017 in the above matters mentioned in item No.3 is annexed.

By Order of the Board

(MANSOOR AHMED)

Karachi: September 18, 2018 Company Secretary

NOTES:

- The share transfer books of the Company will remain closed from October 16, 2018 to October 22, 2018 (both days inclusive). Transfers received in order by the Shares Registrar of the Company, M/s. FAMCO Associates (Private) Limited, 8-F, Near Hotel Faran, Nursery, Block-6, P.E.C.H.S., Shahra-e-Faisal, Karachi up to the close of business on October 15, 2018 will be treated in time for the purpose of attendance at the Annual General Meeting.
- 2. A member, who has deposited his/her shares into Central Depository Company of Pakistan Limited, must bring his/her participant's ID number and CDC account/sub-account number along with original Computerized National Identity Card (CNIC) or original Passport at the time of attending the meeting.



- 3. A member entitled to attend and vote at the Annual General Meeting may appoint another member as his/her proxy to attend, speak and vote instead of him/her.
- 4. Form of proxy, in order to be valid must be properly filled-in/executed and received at the registered office of the Company situated at Lakson Square, Building No.2, Sarwar Shaheed Road, Karachi not later than 48 hours before the time of the meeting.
- 5. Members holding shares in physical form are requested to promptly notify Share Registrar of the Company of any change in their addresses. Shareholders maintaining their shares in electronic form should have their address updated with their participant or CDC Investor Accounts Service.
- 6. Shareholders who have not yet submitted their International Bank Account Number (IBAN) are requested to fill in Electronic Credit Mandate Form available on Company's website and send it duly signed along with a copy of CNIC to the Registrar of the Company M/s. FAMCO Associates (Private) Limited in case of physical shares.

In case shares are held in CDC then Electronic Credit Mandate Form must be submitted directly to shareholder's broker/participant/CDC account services.

- 7. Pursuant to Notification vide SRO.787(1)/2014 of September 08, 2014, SECP has directed to facilitate the members of the company receiving Annual Financial Statements and Notices through electronic mail system (e-mail). We are pleased to offer this facility to our members who desire to receive Annual Financial Statements and Notices of the Company through e-mail in future. In this respect members are hereby requested to convey their consent via e-mail on a standard request form which is available at the Company website i.e. www.meritpack.com. Please ensure that your e-mail has sufficient rights and space available to receive such e-mail which may be larger than 1 MB file in size. Further, it is the responsibility of the member to timely update the Share Registrar of any change in the registered e-mail address.
- 8. Members can also avail video conference facility, in this regard, please fill the following and submit to registered address of the Company 10 days before holding of the Annual General Meeting. If the Company receives consent from members holding in aggregate 10% or more shareholding residing at a geographical location, to participate in the meeting through video conference at least 10 days prior to date of the meeting, the Company will arrange video conference facility in the city subject to availability of such facility in that city.

"I/We,	of	, being a m	ember of Merit Packaging Limited, holde	r of
	ordinary share(s) as per Registered F	olio No	hereby opt for video conference facilit	y at
	."			

The Company will intimate members regarding venue of video conference facility at least 5 days before the date of the Annual General Meeting along with complete information necessary to enable them to access the facility.

- 9. Members can exercise their right to demand a poll subject to meeting requirements of Section 143 to Section 145 of the Companies Act, 2017 and applicable clauses of the Companies (Postal Ballot) Regulations, 2018.
- 10. Form of Proxy is enclosed.



STATEMENT OF MATERIAL FACTS CONCERNING SPECIAL BUSINESS PURSUANT TO SECTION 134 OF THE COMPANIES ACT, 2017

This statement sets out the material facts concerning the Special Business, given in agenda item No. 3 of the notice will be considered to be passed by the members. The purpose of the Statement is to set forth the material facts concerning such Special Business.

1 - Agenda Item No.3(a) of the Notice - Transactions carried out with associated companies/related parties during the year ended June 30, 2018 to be passed as a Special Resolution.

The transactions carried out in normal course of business with associated companies (Related parties) were being approved by the Board as recommended by the Audit Committee on quarterly basis pursuant to clause 15 of Listed Companies (Code of Corporate Governance) Regulations, 2017.

During the Board meeting it was pointed out by the Directors that as the majority of Company Directors were interested in these transactions due to their common directorship and holding of shares in the associated companies, the quorum of directors seemingly could not be formed for approval some of these transactions which have to be approved by the shareholders in the General meeting.

In view of the above, the transactions conducted during the financial year ended June 30, 2018 with associated companies shown in Note No.46 of the financial statements are being placed before the shareholders for their consideration and approval/ratification.

2 - Agenda Item No.3(b) of the Notice - Authorization to the Chief Executive Officer for the transactions carried out and to be carried out with associated companies during the ensuing year ending June 30, 2019 to be passed as a Special Resolution

The Company would be conducting transactions with associated companies in the normal course of business. The majority of Directors are interested in these transactions due to their common directorship and shareholding in the associated companies. Therefore, such transactions with associated companies have to be approved by the shareholders.

In order to comply with the provisions of clause 15 of Listed Companies (Code of Corporate Governance) Regulations, 2017, the shareholders may authorize the Chief Executive Officer to approve transactions carried out and to be carried out in normal course of business with associated companies/related parties during the ensuing year ending June 30, 2019.

The Directors are interested in the resolutions to the extent of their common directorships and shareholding in the associated companies and the privileges attached thereto only.





Review Report by the Chairman

As required under the Code of Corporate Governance, an annual evaluation of the Board of Directors of Merit Packaging Limited is carried out. The purpose of this evaluation is to ensure that the Board's overall performance and effectiveness is measured and benchmarked against expectations in the context of objectives set for the Company.

For the financial year ended June 30, 2018, the Board's overall performance and effectiveness has been assessed as Satisfactory. Improvements are an ongoing process leading to action plans. The overall assessment as Satisfactory is based on an evaluation of integral components, including vision, mission and values; engagement in strategic planning; formulation of policies; monitoring the organization's business activities; monitor financial resource management; effective fiscal oversight; equitable treatment of all employees and efficiency in carrying out the Board's business.

With the changing economic and political environment in the country the company feels there can be further increase in commodity prices and specially if devaluation of the rupee is not checked. Subsequent to the year end the rupee had further devalued by 6.22%. The pressure on margins are apprehended to further increase due to changes in duties, levies and taxes, including regulatory duties on raw materials, etc.

It could be a tough year ahead to face with challenges. The company will focus on business growth by offering even more competitive prices. Additionally the company will increase penetration in other sectors of the packaging market through increased marketing activities. With the advent of a new era with respect to austerity drives and future economic strategies to remain lower cost producer, looks full of hope.

The Board of Directors of your Company received agendas and supporting written material including follow up materials in sufficient time prior to the board and its committee meetings. The board meets frequently enough to adequately discharge its responsibilities. The non-executive and independent directors are equally involved in important decisions.

Karachi: September 17, 2018

IQBAL ALI LAKHANI Chairman



چیئر مین کی جائز ہر پورٹ

میرٹ پیکیجنگ کمیٹڈ کے بورڈ آف ڈائز کیٹرز کا سالانہ جائزہ کوڈ آف کارپوریٹ گورنینس کے تحت کیا جاتا ہے۔ اس جائزے کا مقصداس امر کو یقینی بنانا ہے کہ بورڈ کی مجموعی کارکردگی اورافادیت کو کمپنی کے مختص کردہ مقاصد کے تناظر میں پرکھا جاسکے۔

مالی سال برائے 30 جون، 2018 کے لیے بورڈ کی مجموعی کارکردگی اورافادیت اطمینان بخش قرار پائی ہے۔ بہتری ایک مستقل جاری رہنے والاعمل ہے جس کی مدد سے مملی منصوبہ بند یوں کومکن بنایا جاتا ہے۔ مجموعی جائزے کا اطمینان بخش ہونا ضروری اجزاء کے انفرادی جائزے پر منحصر ہے جن میں دوراندیشی، نصب العین اورافد ار، تحکمت عملی کے بنانے میں کردار، پالیسیز کی تشکیل، کمپنی میں جاری کاروباری سرگرمیوں کی نگرانی، موثر مالی نگرانی، موثر مالی نگرانی، بورڈ کے کاروبارکو پوراکر نے میں ملاز مین کے ساتھ منصفانہ سلوک اور پورڈ کی سرگرمیوں کو موثر انداز سے پوراکر ناشامل ہیں۔

پاکتان کے بدلتے ہوئے اقتصادی اور سیاسی ماحول کو مدنظر رکھتے ہوئے کمپنی محسوں کرتی ہے کہ اشیاء کی قیمتوں میں مزید اضافہ ہوسکتا ہے بلخصوص جب روپے کی قدر میں کمی کا جائزہ نہیں لیا جارہا۔ 30 جون ہوں 2018 کوختم ہونے والے مالی سال کے بعدرو پے کی قدر میں مزید 26.22 فیصد کمی ہوئی ہے۔ لیویز اور محصولات بشمول خام مال پرریگولیٹری ڈیوٹی میں تبدیلیوں کی وجہ سے منافہ پر دباؤمزید بردھا ہے۔

بیا یک مشکل سال ہوسکتا ہے کہ آ گے چیلجو کا سامنا ہے۔ آپ کی کمپنی زیادہ مسابقتی قیمتوں کے ذریعے کاروباری ترقی پر توجہ مرکوزر کھے گی۔ اسکے علاوہ کمپنی اضافی مارکیٹنگ سرگرمیوں کے ذریعے پہکنگ انڈسٹری کے دیگر شعبوں میں رسائی کو بڑھائے گی۔سادگی اور کم قیمت پروڈیوسر رہنے کے لحاظ ہے مستقبل کی حکمت عملی پر شروع ہونے والانیادورامیدوں سے بھرا ہوانظر آتا ہے۔

آپ کی تمپنی کے بورڈ آف ڈائر کیٹرز کواوراس کی تمبیٹی کی ملاقاتوں میں ایجنڈ امع دیگر ضروری دستاویزات قبل از وقت موصول ہوئے۔ بورڈ ضروری سرگرمیوں اور ذمہ داریوں کوموثر طریقے سے انجام دینے کے لیے با قاعد گی سے ملاقات کرتا ہے۔ نان ایگزیکٹواور آزادڈ ائر کیٹرز بھی اہم فیصلوں میں برابری کی بنیاد پرشامل ہوتے ہیں۔

ا قبال على لا كھانى چيئر مين

Jell. Lun

كراچي: 17 ستمبر 2018



Directors' Report

On behalf of the Board of Directors of Merit Packaging Limited, we are pleased to submit the Directors' report along with the 38th Annual Audited Financial Statements of the Company for the year ended June 30, 2018.

PERFORMANCE OUTLOOK

KEY NUMBERS

	2017-18	2016-17
	(Rupees in thousand)	
Sales - net Gross profit Operating profit (Loss)/profit before tax (Loss)/profit after tax	2,449,541 191,099 95,396 (39,862) (8,264)	1,801,452 183,988 102,811 2,775 32,677
Earnings per Share	(Rupees per share) (Restated) (0.14) 0.76	

OPERATING RESULTS

All time high sales resulting from recent CAPEX is the main feature of this year. Merit as a leading printing and packaging Company has registered net sales during the year ended June 30, 2018 at Rs. 2.450 billion, as compared to Rs. 1.801 billion in the last financial year, showing an increase of Rs. 649 million or 36%.

Current year 2017-18 has been a challenging year as it marched towards completion of Offset Lahore and Gravure Karachi Business units. However, despite efforts by the Company, bottom line margins remained depressed during the year due to less capacity utilization. Our selling prices could not keep up with the significant upsurge in input costs. This increased our overheads together with elevated financial charges due to rising markup rates and higher borrowings required for CAPEX and working capital requirements. All these factors have culminated in a pre-tax loss of Rs. 39.862 million for the year 2017-18.

COMPLIANCE WITH THE CODE OF CORPORATE GOVERNANCE

The statement of Compliance with the Code of Corporate Governance is annexed with the report.

As required under the Code of Corporate Governance, the Directors of your Company are pleased to state as follows:

- The financial statements prepared by the management of the Company present its state of affairs fairly, the results of its operations, cash flows and changes in equity.
- Proper books of accounts of the Company have been maintained.
- Appropriate accounting policies have been consistently applied in preparation of financial statements except for changes resulting on initial application of standards, amendments or interpretations to existing standards. Accounting estimates are based on reasonable prudent judgements.
- International Financial Reporting Standards, as applicable in Pakistan, have been followed in preparation of financial statements and any departures there from have been adequately disclosed and explained.
- The system of internal control is sound in design and has been effectively implemented and monitored.



Directors' Report

- There are no doubts upon the Company's ability to continue as a going concern.
- The summary of key operating and financial data for the last six years of the Company has been annexed to this report.
- Information about taxes, duties, levies and charges outstanding have been adequately disclosed in the notes forming part of the annexed financial statements.
- Three directors on Board of the Company are exempt from attending Director's Training Program, while all other Directors have completed the same.
- There has been no material departure from the best practices of Corporate Governance as detailed in the Listing Regulations.

RISKS FACING THE COMPANY

As required under the Listed Companies (Code of Corporate Governance) Regulations, 2017, the Board of Directors, Board Audit Committee and senior management teams led by the Chief Executive Officer of the Company have implemented and reviewed business risks to ensure that the management teams maintain a sound system of risk identification, risk management and internal controls to safeguard assets, resources, reputation and interest of the Company and shareholders.

Different categories of risks having possible impact on the Company are:

- 1) Strategic Risk: These risks are related to the business environment including the industry and are beyond Company's control. Under this category the company faces the risk of severe competition in the local markets from both Corporate and Non-Corporate competitors.
- 2) Commercial Risks: These risks emanate from commercial substance of the organization and involve decisions which may affect Company's position in the market. Risks affecting the company under this category are:
 - a. Variation in raw material and other input costs due to depreciating value of Pakistani Rupee;
 - b. Compliance of new and existing laws and regulations; and
 - c. Political uncertainty affecting business prospects.
- 3) Operational Risks: These risks are related to Company's internal operations, administrative procedures and daily affairs. Possible risks include the following:
 - a. The Company may be exposed to financial irregularities resulting in qualitative and quantitative losses in the absence of effective internal control;
 - b. Technology shift may render production process obsolete and cost inefficient;
 - c. The severe on-going energy crisis;
 - d. Vendors' operational / financial constraints and their deteriorating quality standards;
 - e. Disruptions due to data loss from possible operational failures or natural disasters;
 - f. Qualified and competent staff may not be available in sufficient numbers;
 - g. Operations may be subject to fraudulent activities; and
 - h. Injuries and accidents at workplace.
- 4) Financial Risks: These risks are related with financial matters including profitability, financing, liquidity and credit and include the following:



Directors' Report

- a. Devaluation of Pak Rupee against foreign currencies may adversely affect Company's financial performance;
- b. Liquidity risk arises when the Company has insufficient ready cash and encounters difficulty in meeting its financial obligation;
- c. Interest rate risk arises due to fluctuation in interest rate resulting in interest rate associated with the long-term loans and short-term borrowings; and
- d. The financial loss to the Company if a customer fails to meet their contractual obligation arising from trade receivables.

The management considers various factors including but not limited to best practices and all applicable laws & regulations to mitigate the risks stated above.

SAFETY, SECURITY, HEALTH AND ENVIRONMENT

Your Company provides employees a safe and secure working environment. All the employees are given environmental, health and safety trainings on a regular basis enabling them to carry out their duties safely without causing harm to themselves, to other individuals and to the environment.

CORPORATE SOCIAL RESPONSIBILITY

As a socially responsible Company, Merit Packaging has never overlooked the expectation of its stakeholders. We believe in strictly abiding by our social responsibility, by extending help to citizen whenever needed. We recognize that we cannot have a growing business unless the communities we serve are healthy and sustainable.

HUMAN RESOURCE DEVELOPMENT

Merit Packaging Limited focuses on providing best development opportunities to its employees, ensuring development of a diversely skilled workforce equipped with innovative ideas. All employees are treated fairly and compensated according to industry standards. They are provided benefits and a safe working environment to work. Comprehensive training programs, workshops and seminars are held every year to train them to become an efficient Human Resource as it is vital for the success of our operations.

AUDITORS

The present auditors, Messrs BDO Ebrahim & Co., Chartered Accountants, retire and being eligible, offer themselves for re-appointment for the year ending June 30, 2019. The Board of Directors endorses the recommendation of Audit Committee for their re-appointment as auditors of the Company for shareholders' consideration at the forthcoming Annual General Meeting.

MATERIAL CHANGES AND COMMITMENTS

There has been no material changes and commitments affecting the financial position of the company which have occurred between the end of the financial year of the company to which this annual report relates and the date of this Directors' report.

PATTERN OF SHAREHOLDING

A statement showing the pattern of shareholding of the Company and incidental information as at June 30, 2018, the disclosure of which is required under the reporting framework, is annexed to this report.

The Directors, Chief Executive Officer, Chief Financial Officer, Company Secretary, their spouses and minor children did not carry out any transaction in the shares of the Company during the year.



Directors' Report

INVESTMENTS IN RETIREMENT BENEFITS

Merit Packaging Limited provides retirement benefits to its employees in the shape of provident fund and gratuity fund.

Value of investment made by staff retirement benefit funds on their respective audited accounts as at December 31, 2017 and June 30, 2017 respectively are as follows:

	(Rs '000')
Provident Fund	93,576
Gratuity Fund	46,419

BOARD OF DIRECTORS

Election of Directors

The election of Board of Directors for a fresh term of three years was conducted on May 4, 2018.

Changes in composition

Composition of Board

•	Male	7
•	Female	1
•	Total	8

Independent Directors

Mr. Shaikh Muhammad Barinuddin

Mr. Farrukh Shouket Ansari

Mr. Moin M. Fudda

Non-executive Directors

Mr. Iqbal Ali Lakhani - Chairman

Mr. Amin Mohammed Lakhani

Ms. Anushka Zulfiqar Lakhani

Mr. Tasleemuddin Ahmed Batlay

Mr. Sheikh Asim Rafiq

During the year under review Mr. Shahid Ahmed Khan retired from the Board and Mr. Moin M. Fudda elected as Director. The Board welcomes Mr. Moin M. Fudda on the Board of Directors of the Company.

The Directors elected Mr. Iqbal Ali Lakhani as the Chairman of the Board for the term of three years.

BOARD MEETINGS AND ATTENDANCE

In 2017-18, seven (7) Board Meetings were held and attended by the Directors as follows to review Company's complete cycle of activities:



Directors' Report

Directors' Name	Attendance
Mr. Iqbal Ali Lakhani - (Chairman)	7
Mr. Amin Mohammed Lakhani	3
Ms. Anushka Zulfiqar Lakhani	5
Mr. Tasleemuddin Ahmed Batlay	7
Mr. Shaikh Muhammad Barinuddin	7
Mr. Sheikh Asim Rafiq	6
Mr. Farrukh Shauket Ansari	4
Mr. Moin M. Fudda - (From May 4, 2018)	1
Mr. Shahid Ahmed Khan - (Upto May 4, 2018) (Chief Executive Officer)	7

Leave of absence was granted to Directors who could not attend some of the Board meetings.

DIRECTOR REMUNERATION

The remuneration of the Board members is approved by the Board itself. However, in accordance with the Code of Corporate Governance, it is ensured that no Director takes part in deciding his own remuneration. The Company does not pay remuneration to non-executive directors except fee for attending the meetings. The terms and conditions of Chief Executive Officer Mr. Shahid Ahmed Khan were revised by the Board for a three year term after the election of Directors in May 4, 2018.

AUDIT COMMITTEE

Changes in composition

During the year the Audit Committee of the Board of Directors of the Company was re-constituted as under:

Chairman:

Mr. Shaikh Muhammad Barinuddin

Members:

Mr. Iqbal Ali Lakhani - (Upto May 15, 2018)

Mr. Amin Mohammed Lakhani - (From May 15, 2018)

Mr. Tasleemuddin Ahmed Batlay

The Committee wishes to place on record its appreciation for the valuable contribution made by Mr. Iqbal Ali Lakhani and welcomes Mr. Amin Mohammed Lakhani on the Audit Committee of the Company.

In 2017-18 four (4) Audit Committee Meetings were held and attended by members as follows on a quarterly basis to review its complete cycle of activities:

Members' Name	Attendance
Mr. Shaikh Muhammad Barinuddin - (Chairman)	4
Mr. Iqbal Ali Lakhani (Upto May 15, 2018)	3
Mr. Amin Mohammed Lakhani (From May 15, 2018)	0
Mr. Tasleemuddin Ahmed Batlay	4



Directors' Report

Leave of absence was granted to members who could not attend some of the Audit Committee meetings.

The accounts of your Company and relevant public announcements were reviewed by the Audit Committee before the approval by the Board.

HUMAN RESOURCE AND REMUNERATION COMMITTEE

Changes in HR&R Committee

The Human Resource & Remuneration Committee of the Board of Directors of the Company was re-constituted as under:

Chairman:

Mr. Shaikh Muhammad Barinuddin - (From May 15, 2018)

Members:

Mr. Iqbal Ali Lakhani

Mr. Tasleemuddin Ahmed Batlay

Mr. Shahid Ahmed Khan

In 2017-18 two (2) meetings of Human Resource and Remuneration (HR&R) Committee were held and attended by members as follows:

Members' Name	Meetings Attended
Mr. Shaikh Muhammad Barinuddin - (Chairman) (From May 15, 2018)	1
Mr. Iqbal Ali Lakhani	1
Mr. Tasleemuddin Ahmed Batlay	2
Mr. Shahid Ahmed Khan	2

Leave of absence was granted to members who could not attend some of the Human Resource & Remuneration Committee meetings.

QUALITY MANAGEMENT

The implementation of quality management system helps the Company to stay efficient and customer focused. It allows us to understand precisely what the customer needs and to ensure implementation of best business practices through quality and food systems management in order to deliver accurate solutions on a consistent basis. Your Company is now proud to be Quality Management System ISO 9001:2008(QMS), Food Safety Management System ISO 22000:2005(FSMS), Environment Management System ISO 14001:2004(EMS), PAS 223:2011, SEDEX (Supplier Ethical Data Exchange), HACCP (Hazard Analysis and Critical Control Point) and Yum International Food Safety Standard(IFSS) certified.

RIGHT ISSUE

We would like to mention here that the company has successfully completed the right issue and has generated proceeds of Rs. 403.142 million.



Directors' Report

FUTURE OUTLOOK

The Company has recently opened LC for the import of a state-of-art seven colours Heidelberg double coater offset printing machine from Germany fully loaded with inter-deck dryers for replacement of old printing machines. The induction of this new machine with its advanced features will help improve both quality and efficiency and is expected to give Offset printing a new dimension. Necessary infrastructure is being arranged to accommodate this machine with additional requirements. Recent capital expenditure in Company's assets has now generated new avenues of business consequent to which positive results will be observed in the coming years. New facilities for offset printing in Lahore setup and gravure printing in Karachi setup are operational. All these measures undertaken will ensure uninterrupted production with more value addition, besides ability to deliver better quality products in shorter period of time with high efficiency to broad based customers in Pakistan.

The Directors of your Company are confident that the improved sales with addition of value added products, operational efficiencies and better selling prices with improved customers' services would help create synergy that will reduce the existing pressure on profit and improve overall financial position of the Company soon.

ACKNOWLEDGEMENT

The Directors of your Company are grateful to all shareholders, customers, financial institutions, vendors and employees for their continued cooperation, understanding and support.

IQBAL ALI LAKHANI

Chairman

Karachi: September 17, 2018

Chief Executive Officer



ڈائریکٹرز رپورٹ

میرٹ پیکیجنگ لمیٹڈ کے بورڈ آف ڈائر کیٹرز کی طرف سے 30 جون 2018ء کونتم ہونے والے سال کے لیے ڈائر کیٹرزر پورٹ مع ممپنی کے 38 ویں سالانہ آڈٹ شدہ مالیاتی گوشوار سے پیش کرنا ہمارے لیے باعث مسرت ہے۔

كاركردگى كاجائزه

اہم اعداد وشار

	2017-18	2016-17
	(ہزارروپے)	(برارروپ)
نروخت _{- خا} لص	2,449,541	1,801,452
مجموعى منافع	191,099	183,988
آپریٹنگ منافع	95,396	102,811
(نقصان)/ قبل إز نيكس منافع	(39,862)	2,775
(نقصان) <i>ا</i> بعداز نیکس منافع	(8,264)	32,677
	(نی شیئرروپے)	(فی شیئرروپے)
		(تبدیل شده)
في خصص آمد ني	(0.14)	0.76

آپریٹنگ نتائج

عالیہ CAPEX کے نتیج میں سب سے بلند فروخت سال کی سب سے نمایاں خصوصیت ہے۔ بطورا یک ممتاز پر نٹنگ اور پیکیجنگ کمپنی، میرٹ نے گزشتہ مالیاتی سال میں 1.801 ارب روپے کے مقابلے میں 30 جون 2018 کوختم ہونے والے سال کے دوران 2.450 ارب روپے کی خالص فروخت ریکارڈ کرائی اوراس طرح 649 ملین روپے یا %36 فی صد کا اضافہ دکھایا۔

موجودہ سال 18-2017 ایک چیلنے سے بھر پورسال رہا جیسا کہ آفسیٹ لا ہوراور گریویئر (Gravure) برنس یوٹٹس کی پخیل کی طرف تیزی ہے آگے بڑھا، تا ہم کمپنی کی کاوشوں کے باوجود گنجائش سے کم استفادے کی وجہ سے منافع جات سال کے دوران دباؤ کا شکارر ہے۔ ہماری قیمتِ فروخت، پیداواری لاگت میں نمایاں اضافے کا ساتھ ندد ہے کمیں۔ اس سے ہمارے بڑھتے ہوئے مارک اپ ریٹس کی وجہ سے بلند مالیاتی چار جزاور CAPEX کے لیے درکارزیادہ قرضوں اور سرمایے کار (ورکنگ کیپیل) کے تقاضوں کے ساتھ بالائی اخراجات میں اضافہ ہوا۔ ان تمام عوامل کا نتیجہ سال 18-2017 کے لیے 39.862 ملین روپے کے قبل از میکس نقصان کی صورت میں سامنے آیا۔

کاروباری نظم وضبط کے ضابطے (Code of Corporate Governance) کی تغییل کاروباری نظم وضبط کے ضابطے کا تغییل کا گوشوارہ رپورٹ کے ساتھ نسلک ہے۔ جیسا کہ کو ڈ آف کارپوریٹ گوورنس کے تحت مطلوب ہے، آپ کی کمپنی کے ڈائز کیٹرز بصد مسرت مطلع کرتے ہیں کہ:



کہ سمپنی کی انتظامیہ کی طرف سے تیار کردہ مالیاتی گوشوارےاس کے معاملات ،اس کی کاروباری سرگرمیوں کے نتائج ،کیش فلوزاورا یکویٹی میں تبدیلی کی منصفانہ عکاسی کرتے ہیں۔ کی منصفانہ عکاسی کرتے ہیں۔

اکاؤنش کے کھاتے درست انداز میں رکھے ہوئے ہیں۔

ابتدائی اطلاق کے نتیج میں رونما ہونے والی تبدیلیوں کے مسلسل پیروی کی ہے، ماسوائے اسٹینڈ رڈ، ترامیم یاتشریحات کے موجودہ اسٹینڈ رڈزپر ابتدائی اطلاق کے نتیج میں رونما ہونے والی تبدیلیوں کے شاریاتی تخینے مناسب اور معقول نظریات پرمنی ہیں۔

الیاتی گوشواروں کی تیاریوں میں عالمی مالیاتی رپورٹنگ کے معیاروں جن کا پاکستان میں اطلاق ہے انکی پیروی کی جاتی ہے اورا گرکسی معیارکوترک کیا گیا ہے تو اسکی تفصیل کو بتایا اورتشریح کی گئی ہے۔

انظر کنٹرول کا نظام مشحکم ہے اور مؤثر نافذہے اور اس کی مسلسل نگرانی کی جاتی ہے۔

ار المرادوال دوال رکھنے کی صلاحیت کے بارے میں کوئی شکوک وشبہات نہیں ہیں۔

🖈 گزشتہ چھےسال کے اہم کاروباری اور مالیاتی اعدادوشاراس رپورٹ کے ہمراہ نسلک ہے۔

🖈 ٹیکسوں ، ڈیوٹیز مجصولات اور واجب الا دا چار جز کے بارے میں معلومات نوٹس میں مناسب انداز میں ظاہر کی گئی ہیں اور منسلکہ مالیاتی گوشواروں کا حصہ ہیں۔

کے کمپنی کے بورڈ کے تین ڈائر بکٹرز،ڈائر بکٹرزٹر بننگ پروگرام میں شرکت سے مشتنیٰ ہیں،جب کہ باقی تمام ڈائر بکٹرزاسے کممل کر چکے ہیں۔ کہاسٹنگ ریگولیشنز میں تفصیلاً درج کاریوریٹ گوورننس کی اعلیٰ ترین روایات سے کوئی پہلو تہی نہیں کی گئی۔

تمينى كودريبيش خطرات

جیسا کہ لٹو کمپنیز (کوڈ آف کارپوریٹ گوورننس) ریگولیشنز ،2017 کا تقاضا ہے، بورڈ آف ڈائر بکٹرز، بورڈ کی آڈٹ کمپنی اورسینیز منجمنٹ کی ٹیموں نے کمپنی کے چیف ایگز بکٹیو آفیسر کی قیادت میں بیقینی بنانے کے لیے کاروباری خطرات کا اطلاق اور جائزہ لیا ہے کمپنی جمیس اٹا شہجات، وسائل، شہرت اور کمپنی اورشیئر ہولڈرز کے مفادات کی حفاظت کے لیے رسک آئیڈ بنٹیفکیشن ، رسک منجمنٹ اورانٹرل کنٹرولز کا ایک مشخکم سٹم برقر ارر کھ کیس۔ کمپنی برمکندا اُڑ اے مرتب کرنے والے خطرات کی مختلف کیٹیگریز درج ذیل ہیں:

1)اسر يُجُك خطرات:

بیخطرات کاروباری ماحول بشمول انڈسٹری سے متعلق ہیں اور کمپنی کے کنٹرول سے باہر ہیں۔اس کیٹیگری کے تحت کمپنی کومقامی مار کیٹوں میں کارپوریٹ اور نان کارپوریٹ دونوں طرح کے حریفوں کی طرف سے تخت مقابلے کا خطرہ درپیش ہے۔

2) تجارتی خطرات

یہ خطرات کسی ادارے کی تجارتی املاک (substance) سے پیدا ہوتے ہیں اور اس میں ایسے فیصلے شامل ہوتے ہیں جو کمپنی کی مارکیٹ میں پوزیشن پراثر انداز ہو سکتے ہیں۔اس کیٹیگری کے تحت کمپنی پراثر انداز ہونے والے خطرات درج ذیل ہیں:



i- یا کتانی رویے کی قدر میں کی کے نتیج میں خام مال اور دیگر پیداواری لا گتوں میں ردوبدل،

ii- نے ادرموجودہ قوانین اورضوابط کی تعمیل،اور

iii- کاروباری امکانات متاثر کرنے والی سیاسی بیقینی ۔

3) آبریشنل خطرات

یہا لیے خطرات ہیں جو کمپنی کے داخلی آپریشنز ، انظامی طریقہ کاراورروز مرہ معاملات سے متعلق ہوتے ہیں۔ مکنه خطرات درج ذیل ہیں:

i- کمپنی کوموثر انٹرال کنٹر ولزکی غیرموجودگی میں بالحاظ معیار اور مقدار نقصانات کے نتیج میں مالیاتی بے ضابطگیوں کا سامنا کرنا پڑسکتا ہے،

ii- ئىكنالوجى مين تبديلى بىدادارى طريقة كاركوفرسوده اورمېنگابناسكتا ب،

iii- بجلی کا جاری سخت بحران،

iv-ويندُّر كي آپريشنل/مالياتي مجبوريان اوران كاكوالي كاگرتا موامعيار،

٧- مكنة آريشنل خرايول ياقدرتى آفات كے نتيج مين ڈيٹاضائع مونے كى وجه بينشين،

٧١-ممكن بيكواليفائيد اورالأق اساف كافى تعداديس دستياب ندجو،

vii- ممکن ہے آپریشنز فریب دہی کی سرگر میوں کا نشانہ بن جا کیں ،اور

viii- كام كى جگه برضر بات اور حادثات_

4) مالياتی خطرات

بخطرات مالیاتی معاملات بشمول منافع کمانے کی اہلیت، فنانسنگ ،لیکویٹریٹی اور کریٹرٹ سے متعلق ہیں اوران میں درج ذیل شامل ہیں:

i- غیرمکی کرنسیوں کے مقابلے میں پاکستانی روپے کی قدر میں کی کمپنی کی مالیاتی کارکردگی پر منفی اثرات مرتب کر سکتی ہے،

ii-جب کمپنی کے پاس تیارکیش کی مواورا سے اپنی مالیاتی ذمدواری پوری کرنے میں مشکل کا سامنا موتو لیکویڈیٹی سے متعلق خطرہ سامنے آتا ہے،

iii-طویل مدتی اور مختصر مدتی قرضوں ہے متعلق شرح سود میں اتار چڑھاؤکے نتیج میں شرح سود ہے متعلق خطرات ،اور

iv - کسی سٹمرکی طرف سے تجارتی وصولیوں سے متعلق اس کی معاہدہ جاتی ذمہداری پوری کرنے میں ناکامی کی صورت میں کمپنی کوہونے والا مالیاتی نقصان

ا تنظامیه مندرجه بالاخطرات کم کرنے کے لیے بہترین مشقوں اور تمام لا گوقوا نین سمیت مختلف عوامل پرغور وخوش کرتی ہے۔

سیفٹی،سیکیورٹی،ہیلتھاورانوائرمنٹ

آپ کی کمپنی ملاز مین کوخطرے سے یاک اور محفوظ کام کاماحول فراہم کرتی ہے۔ تمام ملاز مین کوماحولیات ، صحت اور تحفظ کے حوالے سے باقاعدہ بنیاد

پرتربیت دی جاتی ہے جوانہیں خودکواور دوسرے افراد کواور ماحول کونقصان پہنچائے بغیر بحفاظت اپنے فرائض انجام دینے کے قابل بناتی ہے۔

كاروباري ساجي ذمه داري

ساجی حوالے سے ذمہ دارا یک ممینی کی حیثیت سے میرٹ پیکیجنگ لمیٹٹر نے اپنے اسٹیک ہولڈرز کو بھی نظرانداز نہیں کیا۔ہم شہریوں کو حب ضرورت مدد کی فراہمی کے ذریعے اپنی ساجی ذمہ داری کی تختی سے پاس داری پریقین رکھتے ہیں۔ہم اعتراف کرتے ہیں کہ ہم اس وقت تک کاروباری وسعت حاصل نہیں

کر سکتے جب تک وہ کمیونیٹیز صحت منداور مشحکم نہ ہوں جنہیں ہم خدمات مہیا کرتے ہیں۔



افرادي وسائل كافروغ

میرٹ پیکیجنگ لمیٹڈا پنے ملاز مین کوتر تی کے بہترین مواقع مہیا کرنے ،ان کی مہارتوں کی بہتری یقینی بنانے اور جدت پیندانہ تصورات سامنے لانے پر توجہ مرکوزر کھتی ہے۔ تمام ملاز مین سے منصفانہ سلوک کیا جاتا ہے اور انہیں انڈسٹری اسٹینڈرڈ زکے مطابق مشاہرہ دیا جاتا ہے۔ انہیں مراعات اور کام کے لیے محفوظ ماحولِ کارمہیا کیا جاتا ہے۔ انہیں تربیت دینے کے لیے ہرسال جامع ٹریننگ پروگرامز، ورک شاپس اور سیمینارز کا انعقاد کیا جاتا ہے تا کہوہ مستعد افرادی قوت بن سکیس جو کہ ہمارے کاروبار کی کامیا بی کے لیے بہت اہم ہے۔

آڈیٹرز

موجودہ آڈیٹرز،میسرزBDOابراہیم اینڈ کمپنی ریٹائر ہورہے ہیں اور اہل ہونے کی بنیاد پرخودکو 300 جون 2019 کوختم ہونے والے سال کے لیے دوبارہ تقرری کے لیے آڈٹ کمیٹی کی سفارش کی توثیق کرتا ہے تقرری کے لیے آڈٹ کمیٹی کی سفارش کی توثیق کرتا ہے اور آئندہ سالا نہ اجلاس عام میں شیئر ہولڈرز کے سامنے ان آڈیٹرز کی دوبارہ تقرری کی تجویز رکھیں گے۔

مادی تبدیلیاں اور معامدے

کوئی الیی مادی تبدیلیاں اورمعاہدے رونمانہیں ہوئے ہیں جو کمپنی کے گزشتہ مالی سال کے دوران اختیام تک کمپنی کی مالی حیثیت پراٹر انداز ہوسکتے ، جے اس سالا ندریورٹ اوراس ڈائر کیٹرزریورٹ میں بیان کیا گیاہے۔

پیرن آفشیئر ہولڈنگ

30 جون2018ء کےمطابق کمپنی کے شیئر ہولڈنگ پیٹرن اور بشمول اضافی معلومات کوظا ہر کرنے والا ایک گوشوارہ، جس کا انکشاف رپورٹنگ فریم ورک کے تحت در کارہے، اس رپورٹ کے ساتھ منسلک ہے۔

ڈائر یکٹرز، چیف ایگز کیٹیوآ فیسر، چیف فائنانشل آفیسر، کمپنی سیکرٹری،ان سب کی بیگمات اور کم عمر بچوں نے سال کے دوران کمپنی کے شیئر ز کے کسی لین دین میں حصینہیں لیا۔

ریٹائرمنٹ ہینیفٹس میں سرمایہ کاریاں

میرٹ پیکیجنگ کمیٹڈا پنے ملاز مین کو پروویڈنٹ فنڈ اور گریچو یٹی فنڈ کی شکل میں ریٹائر منٹ بیٹیفٹس فراہم کرتی ہے۔

اسٹاف ریٹائر منٹ بینیفٹ فنڈز کی طرف سے کی جانے والی سر ماریکاری کی مالیت ان کے آڈٹ شدہ بالتر تیب اکا وَنٹس، بابت 31 وسمبر 2017 واور

30 جون2017ء كے مطابق درج ذيل ہے:

('000'روپے)

93,576

يروويدنث فنذ

46,419

گریجو پٹی فنڈ

بورد آف دارئيلر ز

ڈائر یکٹرز کےانتخابات

تین سال کی تازہ میعاد کے لیے 4 مئی 2018 کو بورڈ آف ڈائر بکٹرز کے انتخاب کا انعقاد کیا تھا۔



```
ساخت میں تبدیلی
                                                                                                                     بورڈ کی ساخت
                                                                                                                  مردماتون
                                                                                                          7
                                                                                                                   خودمختار ڈائر یکٹرز
                                                              نان ایگزیکٹیوڈ ائریکٹرز
                                                     جناب ا قبال على لا كھانى _ چيئر مين
                                                                                                             جناب شيخ محمر برين الدين
                                                               جناب امين محمد لا كهاني
                                                                                                           جناب فرخ شوكت انصاري
                                                         محترمها نوشكاذ والفقار لاكهاني
                                                                                                                    جناب معين ايم فدا
                                                          جناب شليم الدين احمرباط
                                                                جناب شيخ عاصم رفيق
زىر جائزه سال كے دوران جناب شاہدا حمد خان بورڈ سے ریٹائرڈ ہو گئے اور جناب معین ایم فدابطورڈ ائر یکٹر منتخب ہوگئے۔ بورڈ جناب معین ایم فداکو کمپنی
                                                                                        کے بورڈ آف ڈائر یکٹرز میں خوش آمدید کہتے ہیں۔
                                   ڈائر یکٹرزنے جناب اقبال علی لاکھانی کوتین سال کی میعاد کے لئے بورڈ کے چیئر مین کی حیثیت سے منتخب کرلیا۔
                                                                                                       بورڈ کے اجلاس اور حاضری
18-2017 کے دوران بورڈ آف ڈائز کیٹرز کے سات (7) اجلاس منعقد ہوئے اور کمپنی کے کمل دائر ہ کارکا جائزہ لینے کے لیے ڈائز کیٹرزنے برطابق
                                                                                                                       ذيل شركت كى:
                                                                                                                       ڈائر یکٹر کانام
                                                     اجلاسوں میں شرکت کی تعداد
                                                                                                      جناب ا قبال على لا كھانى (چيئر مين)
                                                                                                                  جناب امين محمدلا كهاني
                                                                                                           محترميا نوشكاذ والفقار لاكهاني
                                                                                                            جناب شليم الدين احد بالط
                                                                                                              جناب شيخ محمر بن الدين
                                                                                                                   جناب شيخ عاصم رفيق
                                                                                                             جناب فرخ شوكت انصاري
                                                                                                جناب معین ایم فدا (4 مئی 2018 سے)
                                                                         جناب شابداحمة خان (4 مئي 2018 تك) (چيف ايگريكيوآفيسر)
                                             جوڈ ائر کیٹرز بورڈ کے کچھا جلاسوں میں شریکے نہیں ہوسکے انہیں غیر حاضری کی رخصت دے دی گئی۔
                                                                                                                 ڈائر یکٹر کامشاہرہ
     بور ڈمبران کے مشاہرے کی منظوری خود بورڈ کی طرف سے دی جاتی ہے۔ تا ہم ، کوڈ آف کارپوریٹ گوورننس کےمطابق ، وہ پینی بناتی ہے کہ کوئی بھی
ڈائر یکٹراینے مشاہرے کے تعین کے فیصلے میں حصہ نہ لے۔ کمپنی اجلاس میں شرکت کے سوانان ایگزیکٹیوڈ ائر یکٹرزکومشاہرہ ادانہیں کرتی۔ 4 مئی 2018
  کوڈائر کیٹرز کےانتخاب کے بعد بورڈ کی طرف سے تین سالہ میعاد کے لیے چیف ایگزیکٹیوآ فیسر جناب شاہدا حمدخان کی شرائط وضوابط پرنظر ثانی کی گئی -
```



```
ى
آ ۋ كىمىپى
                                                                                                                ساخت میں تبدیلی
                                                      سال کے دوران کمپنی کے بورڈ آف ڈائر یکٹرز کی آڈٹ کمپٹی کی بمطابق ذمل تشکیل نوکی گئی:
                                                                                                                            چيئر مين
                                                                                                              جناب شيخ محمر برين الدين
                                                                                                                              ممبران
                                                                                         جناب ا قبال على لا كھاني (15 مئي 2018 تک)
                                                                                           جناب امین محمد لا کھانی (15 مئی 2018 سے)
                                                                                                           جناب شليم الدين احدباط
بورد جناب اقبال على لا كھانى كى قابل قدرخدمات پرانہيں خراج تحسين پيش كرتا ہے اور جناب امين محمد لا كھانى كوكمپنى كى آ دُ كے كميٹى ميں خوش آمديد كہتا ہے۔
   مالی سال18-2017 کے دوران بورڈ آڈٹ کمیٹی کے جارا جلاس منعقد ہوئے اور کمپنی کے مکمل دائرہ کارکا جائزہ لینے کے لیےمبران نے سہ ماہی بنیا د
                                                                                                              ىر بمطابق ذيل شركت كى:
                                                                      اجلاسوں میں شرکت کی تعداد
                                                                                                                            ممبركانام
                                                                                                   جناب شيخ محمر برين الدين (چيئرمين)
                                                                                       جناب ا قبال على لا كھانى (15 مئى 2018 تك)
                                                                                        جناب امین محمد لا کھانی (15 مئی 2018 ہے)
                                                                                                           جناب شليم الدين احمر باطل
                                           جومبران آڈٹ کمیٹی کے پچھا جلاسوں میں شریک نہیں ہو سکے انہیں غیر حاضری کی رخصت دے دی گئی۔
                                  آ ڈٹ کمیٹی نے بورڈ کی طرف سے منظوری سے پہلے آپ کی کمپنی کے اکا ؤنٹس اور متعلقہ عام اعلانات کا جائزہ لیا۔
                                                                                                      افرادي وسائل ومشاهره تميثي
                                                                                           افرادی وسائل ومشاہرہ تمیٹی میں تبدیلی
                                                  سمپنی کے بورڈ آف ڈائر بکٹرز کی افرادی وسائل ومشاہرہ کمیٹی کی بمطابق ذیل تشکیل نوکی گئی:
                                                                                                                             چيرُ مين
                                                                                        جناب شیخ محمر برین الدین (15 مئی 2018 سے)
                                                                                                                              ممبران
                                                                                                                 جناب اقبال على لا كهاني
                                                                                                            جناب شليم الدين احد باطل
                                                                                                                   جناب شابداحمه خان
```



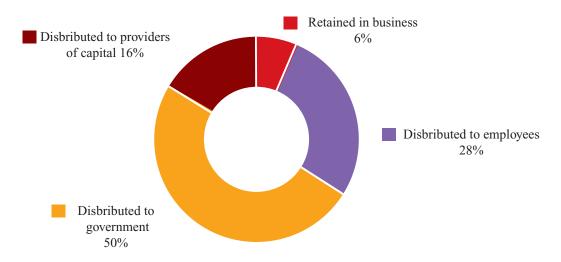
2017-18 کے دوران افرادی وسائل ومشاہر ہ کمیٹی (HR&R) کے دو(2)اجلاس منعقد ہوئے جن میں ہرمبر کی حاضری درج ذیل رہی: اجلاسول میں شرکت کی تعداد ممبركانام جناب شخ محربرين الدين (چيئرمين) (15 مئي 2018 سے) جناب اقبال على لا كهاني جناب شليم الدين احد باطل جناب شابداحمه خان جومبران افرادی وسائل ومشاہر ہ کمیٹی کے پچھا جلاسوں میں شریک نہیں ہو سکے انہیں غیر حاضری کی رخصت دے دی گئی۔ كوالثي تجمنك کوالٹی تیجنٹ سٹم کااطلاق کمپنی کومستعداورا ہے کسٹمرز برتوجہ مرکوز کرنے میں مدودیتا ہے۔ بیمیں بالکل درستی سے مجھنے کا موقع دیتا کہ سٹمر کیا جا ہتا ہے تا کہ مستقل بنیادوں پر بالکل درست حل کی فراہمی کے لیے کواکٹی اینڈ فو ڈسسٹر منجمنٹ کے ڈریعے بہترین کاروباری معمولات کا اطلاق یقینی بنایا جا سکے۔ آپ كى كېنى كودرج ذيل سرنيفكيش كاحامل بونے يرفخر بے: كوالى منجن سلم (SO 9001:2008 QMS)، فورسيفي منجن سلم (FSMS) ISO 22000:2005 انواترمنظل منجمنت سنتم (SEDEX · PAS 223:2011 ·ISO 14001:2004(EMS) سپلائير ا يتهيكل وْيِنْ الْبِيجِينِيِّ)، HACCP (بيزر دُّا ينالائسس ايندُّ كريثيكل كنفرول يوائث)اور Yum انفريشنل فو دُسيفتي اسٹيندُّ ردُّ (IFSS)-رائث شيئر ز كااجراء ہم یہاں پیتذ کرہ کرنا چاہیں گے کہ مینی نے رائٹ ایشو کی کامیاب پخیل کر لی ہے اور 403.142 ملین رویے اکٹھے کیے ہیں۔ مستقبل كي توقعات کمپنی نے برانی مشینوں کوبد لنے کے لیے حال ہی میں جرمنی سے انٹرڈ یک ڈرائیرز کے ساتھ فلی لوڈ ڈ جدیدترین سیون کلر ہائیڈ لبرگ (Heidelberg) ڈبل کوٹرآ فسیٹ پرنٹنگ مشین امپورٹ کرنے کے لیے ایل سی کھولی ہے۔ اس مشین کی اپنی جدیدترین خصوصیات کے ساتھ شمولیت ہے کوالٹی اور کارکر دگی دونوں میں بہتری ہوگی اور آفسیٹ پر بنٹنگ کوایک نیا رخ ملنے کی تو قع ہے۔ اضافی تقاضوں کی حامل اس مثین کی تنصیب کے لیے ضروری انفرااسٹر کچر کے انتظامات کیے جارہے ہیں کمپنی کے اثاثہ جات پرحالیہ سرمایہ کاری سے اب کاروبار کی ٹئی راہیں پیدا ہور ہی ہیں جس کے نتیج میں آئندہ سالوں میں مثبت نتائج دیکھیے جاسکیں گے۔ آفسیٹ پرنٹنگ کے لیے لا ہورسیٹ اپ میں اور گریویئر (Gravure) پرنٹنگ کے لیے کرا چی سیٹ اپ میں نئی فیسیلیٹیز اب کام کررہی ہیں۔ بیٹمام اقدامات زیادہ ویلیوایڈیشن کے ساتھ بلانعطل پیداوار کے ساتھ ساتھ یا کتان کے وسیع حلقوں میں موجود کشمرز کواعلی کارکر دگی کے ساتھ کم وقت میں بہتر کوالٹی کی بروڈ کٹس کی فراہمی ممکن بنا ئیں گے۔ آپ کے مپنی کے ڈائز کیٹرز پُر اعتاد ہیں کہ ویلیوا پُدڈیروڈ کٹس اوعملی کارگزاری اور بہتر کسٹمرز سروسز کے ساتھ بہتر قیمت فروخت کے اضافے کے ساتھ فروخت میں بہتری سے ہم آ ہنگی پیدا ہونے میں مدد ملے گی جس سے منافع پر موجودہ دباؤ کم ہوگا اور کمپنی کی مجموعی مالیاتی کیفیت میں جلد بہتری آئے گی۔ ہاری کمپنی کے ڈائر یکٹر ڈمسلسل تعاون ،افہام تھنہیم اورمعاونت کے لیے تمام شیئر ہولڈرز ،کشمرز ، مالیاتی اداروں ،وینڈرزاور ملاز مین سے اظہار تشکر کرتی ہے۔ Jole Lun ا قبال على لا كھانى كرا جي:17 ستمبر 2018 چير مين



Statement of Value added and its distribution

-		.1
Runeec	111	thousand
Rubecs	111	mousand

	Rupees in thousand					
	2018		2017			
Particulars	Amount	%	Amount	%		
Value added						
Gross Sales	2,862,425		2,109,903			
Material and services	(2,037,575)		(1,462,277)			
Other income	4,621		2,902			
	829,471	100%	650,528	100%		
Distribution						
To employees						
Salaries, wages and other benefits	227,841		176,723			
Workers profit participation fund	-		149			
1 1 1	227,841	28%	176,872	27%		
	,		,			
To government						
Sales tax	412,884		308,451			
Company taxation	98		912			
Workers welfare fund	-		57			
	412,982	50%	309,420	48%		
To providers of capital						
Financial charges on borrowed fund	135,258	16%	100,037	15%		
Retained in business						
Depreciation	93,151		62,299			
Amortisation of intagible assets	200		38			
(Loss) / Profit for the period	(39,961)		1,862			
	53,390	6%	64,199	10%		
	829,471	100%	650,528	100%		





Six years key operating and financial data

	Rupees in thousands					
	2018	2017	2016	2015	2014	2013
75 P. 14						
Trading results	2 440 541	1 001 450	1 (0(0(0	2 022 240	1 004 060	1 200 250
Sales	2,449,541	1,801,452	1,606,868	2,023,249	1,884,960	1,389,259
Gross profit	191,099	183,988	128,746	172,336	160,411	66,545
(Loss) / profit before taxation	(39,862)	2,775	9,522	25,010	6,969	(83,532)
(Loss) / profit after taxation	(8,264)	32,677	3,167	15,034	(11,206)	(88,566)
Financial position						
Total capital employed	2,163,472	1,907,131	1,349,893	1,135,569	961,478	709,217
Property, plant and equipment	2,261,075	1,900,552	1,467,993	755,642	719,114	655,439
Shareholder equity*	996,100	613,162	581,262	522,445	509,437	169,137
* *						
Long term liabilities	1,167,372	1,293,969	768,632	613,125	452,041	540,081
Deferred taxation	63,293	31,362	-	_	-	-
Others						
Number of employees (at year end)	304	252	237	212	216	203
Capital expenditure	454,931	495,353	707,676	156,581	95,749	34,945
Contribution to national exchequer	144,301	149,986	187,728	141,590	109,696	65,185
1	Í	Ź		,		,
Ratios						
Gross profit	7.80%	10.21%	8.01%	8.52%	8.51%	4.79%
(Loss) / profit before taxation	-1.63%	0.15%	0.59%	1.24%	0.37%	-6.01%
(Loss) / profit after taxation	-0.34%	1.81%	0.20%	0.74%	-0.59%	-6.38%
Return on equity*	-0.83%	5.33%	0.54%	2.88%	-2.20%	-52.36%
Return on capital employed	-0.38%	1.71%	0.23%	1.32%	-2.2076	-12.49%
Return on capital employed	-0.3676	1./170	0.2370	1.3270	-1.1/70	-12.4970
Current ratio	0.89:1	0.97:1	0.88:1	1.67:1	1.41 : 1	1.09:1
Debt / equity ratio	58:42	70:30	58:42	55:45	51:49	76:24
T 1	5.7	70	<i>(</i> 0	50	67	0.0
Inventory days	57	70	69	59	67	80
Receivable days	74	69	68	57	51	61
Others						
(Loss)/Earnings per share - (Rs.)*	(0.14)	0.76	0.07	0.35	(0.42)	(6.07)
Break-up value per share (Rs.)*	12.35	15.21	14.42	12.96	12.64	35.66
Market Value (Rs.)	22.50	21.47	16.94	19.31	18.86	20.49
Price earning ratio*	N / A	28.25	242.00	55.17	N / A	N / A
The cuming rand	11/11	20.23	2 12.00	55.17	11/11	14 / 11

^{*} Prior year figures have been restated to reflect changes introduced vide Companies Act, 2017 and right issue made by the Company.

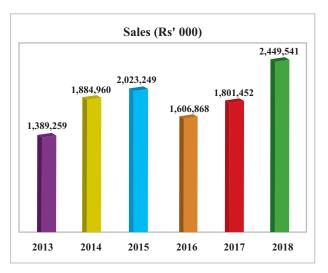


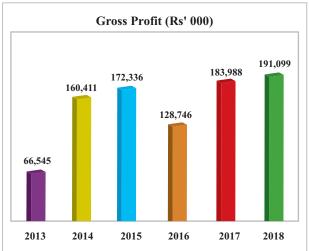
Vertical & Horizontal Analysis

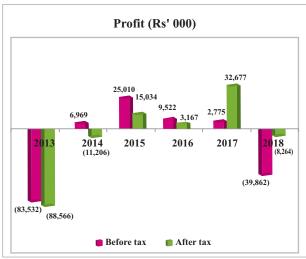
	2018		201	7	2016	;)	2015	i	201	4	2013	3
	Rs. '000	%	Rs. '000	%	Rs. '000	%	Rs. '000	%	Rs. '000	%	Rs. '000	%
VERTICAL ANALYSIS												
PROFIT & LOSS ACCOUNT Sales - net	2,449,541 10	00%	1,801,452	100%	1.606.868	100%	2,023,249	100%	1,884,960	100%	1,389,259	100%
Cost of sales	2,258,442	92%	1,617,464	90%	1,478,122	92%	1,850,913	91%	1,724,549	91%	1,322,714	95%
Gross profit Operating expenses	191,099 95,704	8% 4%	183,988 81,176	10% 5%	128,746 46,486	8% 3%	172,336 51,046	9% 3%	160,411 57,304	9% 3%	66,545 51,959	5% 4%
Operating profit	95,396	4%	102,811	6%	82,260	5%	121,290	6%	103,107	5%	14,586	1%
Financial charges	135,258	6%	100,037	6%	72,738	5%	96,280	5%	96,138	5%	98,118	7%
(Loss)/profit before taxation (Loss)/profit after taxation	(39,862) (8,264)	-2% 0%	2,775 32,677	0% 2%	9,522 3,167	1% 0%	25,010 15,034	1% 1%	6,969 (11,206)	0% -1%	(83,532) (88,566)	-6% -6%
(=) F	(*,-**)		,	_,,	-,	-,,	,	-,0	(,)	-,,	(,)	- 7
BALANCE SHEET												
Assets Property, plant and equipment	2 261 076	60%	1,900,552	62%	1,467,993	61%	755.642	45%	719,114	47%	655,439	51%
Other non-current assets	78,661	2%	45,720	2%	7,132	0%	6,517	0%	3,868	0%	4,688	1%
Current Assets	1,426,340	38%	1,099,501	36%	934,176	39%	928,366	55%	815,517	53%	619,779	48%
Total Assets	3,766,077 10	00%	3,045,773	100%	2,409,301	100%	1,690,525	100%	1,538,499	100%	1,279,906	100%
Equity & Laibilities												
Share capital & reserves		26%	613,162	20%	581,262	24%	522,445	31%	509,437	33%	169,137	13%
Non-current liabilities Current liabilities		31% 43%	1,293,969 1,138,642	42% 37%	768,632 1,059,407	32% 44%	613,125 554,955	36% 33%	452,041 577,021	29% 38%	540,081 570,688	42% 45%
T-4-1 F!4 4 L !L!!!4!												
Total Equity and Liabilities	3,766,077 10	00%	3,045,773	100%	2,409,301	100%	1,090,323	100%	1,538,499	100%	1,279,906	100%
HORIZONTAL ANALYSIS												
PROFIT & LOSS ACCOUNT												
Sales - net Cost of sales		76%	, ,	130%			2,023,249		1,884,960		1,389,259	100%
Gross profit	, ,	71% 87%	, ,	122% 276%	1,478,122		1,850,913 172,336	259%	1,724,549 160,411	241%	1,322,714 66,545	100% 100%
Operating expenses	95,704 1	84%	81,176	156%	46,486	89%	51,046	98%	57,304	110%	51,959	100%
Operating profit Financial charges		54% 38%		705% 102%	82,260 72,738	564% 74%	121,290 96,280	832% 98%	103,107 96,138	707% 98%	14,586 98,118	100% 100%
(Loss)/profit before taxation	,	48%	2,775	-3%	9,522	-11%	25,010	-30%	6,969	-8%	(83,532)	100%
(Loss)/profit after taxation	(8,264)	9%	32,677	-37%	3,167	-4%	15,034	-17%	(11,206)	13%	(88,566)	100%
BALANCE SHEET												
Assets												
Property, plant and equipment		45%		290%	1,467,993		755,642	115%	719,114	110%	655,439	100%
Other non-current assets Current Assets	78,661 16° 1,426,340 2°	78% 30%		975% 177%	934,176	152% 151%	6,517 928,366	139% 150%	3,868 815,517	83% 132%	4,688 619,779	100% 100%
Total Assets		94%		238%			1,690,525		1,538,499		1,279,906	100%
	3,700,077 2	Σ Τ/0	3,073,113	230/0	2,707,501	100/0	1,070,323	134/0	1,000,777	120/0	1,217,700	100/0
Equity & Laibilities Share capital & reserves	006 100 - 50	89%	612 162	2620/	501 262	2/1/0/	522 445	309%	500 427	301%	160 127	100%
Non-current liabilities		89% 16%		363% 240%	581,262 768,632		522,445 613,125	309% 114%	509,437 452,041	301% 84%	169,137 540,081	100%
Current liabilities		81%		200%	1,059,407		554,955	97%	577,021	101%	570,688	100%
Total Equity and Liabilities	3,766,077 29	94%	3,045,773	238%	2,409,301	188%	1,690,525	132%	1,538,499	120%	1,279,906	100%

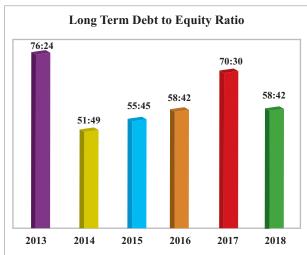


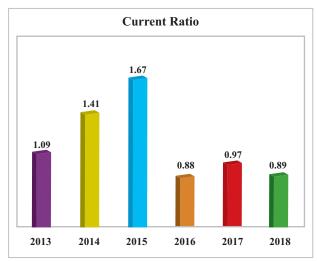
Graphs

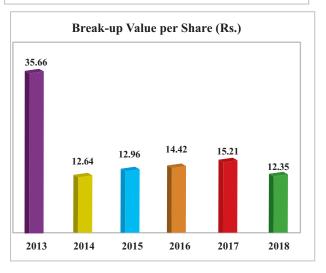


















Tel: +92 21 3568 3030 Fax: +92 21 3568 4239 www.bdo.com.pk 2nd Floor, Block-C, Lakson Square Building No. 1 Sarwar Shaheed Road Karachi-74200 Pakistan

INDEPENDENT AUDITOR'S REVIEW REPORT TO THE MEMBERS OF MERIT PACKAGING LIMITED ON THE STATEMENT OF COMPLIANCE CONTAINED IN LISTED COMPANIES (CODE OF CORPORATE GOVERNANCE) REGULATIONS, 2017

We have reviewed the enclosed Statement of Compliance with the Listed Companies (Code of Corporate Governance) Regulations, 2017 (the Regulations) prepared by the Board of Directors of Merit Packaging Limited for the year ended June 30, 2018 in accordance with the requirements of regulation 40 of the Regulations.

The responsibility for compliance with the Regulations is that of the Board of Directors of the Company. Our responsibility is to review whether the Statement of Compliance reflects the status of the Company's compliance with the provisions of the Regulations and report if it does not and to highlight any non-compliance with the requirements of the Regulations. A review is limited primarily to inquiries of the Company's personnel and review of various documents prepared by the Company to comply with the Regulations.

As a part of our audit of the financial statements we are required to obtain an understanding of the accounting and internal control systems sufficient to plan the audit and develop an effective audit approach. We are not required to consider whether the Board of Directors' statement on internal control covers all risks and controls or to form an opinion on the effectiveness of such internal controls, the Company's corporate governance procedures and risks.

The Regulations require the Company to place before the Audit Committee, and upon recommendation of the Audit Committee, place before the Board of Directors for their review and approval, its related party transactions and also ensure compliance with the requirements of section 208 of the Companies Act, 2017. We are only required and have ensured compliance of this requirement to the extent of the approval of the related party transactions by the Board of Directors upon recommendation of the Audit Committee. We have not carried out procedures to assess and determine the Company's process for identification of related parties and that whether the related party transactions were undertaken at arm's length price or not.

Based on our review, nothing has come to our attention which causes us to believe that the Statement of Compliance does not appropriately reflect the Company's compliance, in all material respects, with the requirements contained in the Regulations as applicable to the Company for the year ended June 30, 2018.

KARACHI

DATED: September 17, 2018

CHARTERED ACCOUNTANTS

Engagement Partner: Zulfikar Ali Causer



STATEMENT OF COMPLIANCE WITH LISTED COMPANIES (CODE OF CORPORATE GOVERNANCE) REGULATIONS, 2017

for the year ended June 30, 2018

The company has complied with the requirements of the Regulations in the following manner:

- 1. The total number of directors are eight as per the following:
 - a. Male: Sevenb. Female: One
- 2. The composition of Board is as follows:
- i. Independent Directors
 - Mr. Shaikh Muhammad Barinuddin
 - Mr. Farrukh Shauket Ansari
 - Mr. Moin M. Fudda
- ii. Other Non-executive Directors
 - Mr. Iqbal Ali Lakhani Chairman
 - Mr. Amin Mohammed Lakhani
 - Ms. Anushka Zulfiqar Lakhani
 - Mr. Tasleemuddin Ahmed Batlay
 - Mr. Sheikh Asim Rafiq
- 3. The Directors have confirmed that none of them is serving as a Director on more than five listed companies, including this Company.
- 4. The Company has prepared a Code of Conduct and has ensured that appropriate steps have been taken to disseminate it throughout the Company along with its supporting policies and procedures.
- 5. The board has developed a vision/mission statement, overall corporate strategy and significant policies of the company. A complete record of particulars of significant policies along with the dates on which they were approved or amended has been maintained.
- 6. All the powers of the board have been duly exercised and decisions on relevant matters have been taken by board/ shareholders as empowered by the relevant provisions of the Act and these Regulations.
- 7. The meetings of the board were presided over by the Chairman and, in his absence, by a director elected by the board for this purpose. The board has complied with the requirements of Act and the Regulations with respect to frequency, recording and circulating minutes of meeting of board.
- 8. The board of directors have a formal policy and transparent procedures for remuneration of directors in accordance with the Act and these Regulations.
- 9. Out of eight directors, three directors are exempt from training program as mentioned in regulation No. 20, sub-regulation 2 of the Regulations. Five directors attended the Directors' training course earlier.
- 10. The board has approved appointment of CFO and Head of Internal Audit, including their remuneration and terms and conditions of employment and complied with relevant requirements of the Regulations. Mr. Mansoor Ahmed was assigned the responsibilities of Company Secretary of the Company in addition to his responsibilities in other group companies.
- 11. CFO and CEO duly endorsed the financial statements before approval of the board.



STATEMENT OF COMPLIANCE WITH LISTED COMPANIES (CODE OF CORPORATE GOVERNANCE) REGULATIONS, 2017

- 12. The board has formed committees comprising of members given below:
- i. Audit Committee
 - Shaikh Muhammad Barinuddin Chairman
 - Amin Mohammed Lakhani Member
 - Tasleemuddin Ahmed Batlay Member
- ii. HR and Remunerations Committee
 - Shaikh Muhammad Barinuddin Chairman
 - Iqbal Ali Lakhani Member
 - Tasleemuddin Ahmed Batlay Member
 - Shahid Ahmed Khan Member

The board has reconstituted Audit Committee and HR & Remuneration Committee subsequent to election of directors held on May 04, 2018. Chairmen of Audit committee and HR & Remuneration Committee are independent directors.

- 13. The terms of reference of the aforesaid committees have been formed, documented and advised to the committee for compliance.
- 14. The frequency of meetings of the committees were as per following:
 - i. Audit Committee: Four Quarterly Meetings
 - ii. HR and Remuneration Committee: Two Meetings during the year
- 15. The board has set up an effective internal audit function comprising of personnel who are considered suitably qualified and experienced for the purpose and are conversant with the policies and procedures of the company.
- 16. The statutory auditors of the company have confirmed that they have been given a satisfactory rating under the quality control review program of the ICAP and registered with Audit Oversight Board of Pakistan, that they or any of the partners of the firm, their spouses and minor children do not hold shares of the company and that the firm and all its partners are in compliance with International Federation of Accountants (IFAC) guidelines on code of ethics as adopted by the ICAP
- 17. The statutory auditors or the persons associated with them have not been appointed to provide other services except in accordance with the Act, these regulations or any other regulatory requirement and the auditors have confirmed that they have observed IFAC guidelines in this regard.
- 18. We confirm that all other requirements of the Regulations have been complied with.

IQBAL ALI LAKHANI

Chairman

Karachi: September 17, 2018



Pattern of Holding of Shares

held by the shareholders as at June 30, 2018

Incorporation No. K-206/5831 CUIN Registration No. 0007464

				Registration No. 000/464
454	Number of			Total number
1,000 1,00	shareholders	From	To	of shares held
1,000 1,00	454	1	100 Shares	7 181
1,000 1,00	311	101	500 Shares	124,300
1 100,001 105,000 Shares 103,000 2 105,001 110,000 Shares 219,000 2 120,000 125,000 Shares 240,000 1 130,001 135,000 Shares 134,500 3 135,001 140,000 Shares 414,000 2 150,000 155,000 Shares 303,500 1 165,000 170,000 Shares 165,000 1 175,000 180,000 Shares 200,000 1 200,000 205,000 Shares 200,000 1 220,001 225,000 Shares 221,000 1 245,001 250,000 Shares 221,000 2 360,001 365,000 Shares 727,200 1 435,001 440,000 Shares 727,200 1 435,001 440,000 Shares 504,000 1 655,000 660,000 Shares 5,30,296 <th>276</th> <th>501</th> <th>1 000 Shares</th> <th>258,645</th>	276	501	1 000 Shares	258,645
1 100,001 105,000 Shares 103,000 2 105,001 110,000 Shares 219,000 2 120,000 125,000 Shares 240,000 1 130,001 135,000 Shares 134,500 3 135,001 140,000 Shares 414,000 2 150,000 155,000 Shares 303,500 1 165,000 170,000 Shares 165,000 1 175,000 180,000 Shares 200,000 1 200,000 205,000 Shares 200,000 1 220,001 225,000 Shares 221,000 1 245,001 250,000 Shares 221,000 2 360,001 365,000 Shares 727,200 1 435,001 440,000 Shares 727,200 1 435,001 440,000 Shares 504,000 1 655,000 660,000 Shares 5,30,296 <th>468</th> <th>1 001</th> <th>5,000 Shares</th> <th>1 346 579</th>	468	1 001	5,000 Shares	1 346 579
1 100,001 105,000 Shares 103,000 2 105,001 110,000 Shares 219,000 2 120,000 125,000 Shares 240,000 1 130,001 135,000 Shares 134,500 3 135,001 140,000 Shares 414,000 2 150,000 155,000 Shares 303,500 1 165,000 170,000 Shares 165,000 1 175,000 180,000 Shares 200,000 1 200,000 205,000 Shares 200,000 1 220,001 225,000 Shares 221,000 1 245,001 250,000 Shares 221,000 2 360,001 365,000 Shares 727,200 1 435,001 440,000 Shares 727,200 1 435,001 440,000 Shares 504,000 1 655,000 660,000 Shares 5,30,296 <th>160</th> <th>5,001</th> <th>10,000 Shares</th> <th>1,340,377</th>	160	5,001	10,000 Shares	1,340,377
1 100,001 105,000 Shares 103,000 2 105,001 110,000 Shares 219,000 2 120,000 125,000 Shares 240,000 1 130,001 135,000 Shares 134,500 3 135,001 140,000 Shares 414,000 2 150,000 155,000 Shares 303,500 1 165,000 170,000 Shares 165,000 1 175,000 180,000 Shares 200,000 1 200,000 205,000 Shares 200,000 1 220,001 225,000 Shares 221,000 1 245,001 250,000 Shares 221,000 2 360,001 365,000 Shares 727,200 1 435,001 440,000 Shares 727,200 1 435,001 440,000 Shares 504,000 1 655,000 660,000 Shares 5,30,296 <th>68</th> <th>10,001</th> <th>15,000 Shares</th> <th>208,005</th>	68	10,001	15,000 Shares	208,005
1 100,001 105,000 Shares 103,000 2 105,001 110,000 Shares 219,000 2 120,000 125,000 Shares 240,000 1 130,001 135,000 Shares 134,500 3 135,001 140,000 Shares 414,000 2 150,000 155,000 Shares 303,500 1 165,000 170,000 Shares 165,000 1 175,000 180,000 Shares 200,000 1 200,000 205,000 Shares 200,000 1 220,001 225,000 Shares 221,000 1 245,001 250,000 Shares 221,000 2 360,001 365,000 Shares 727,200 1 435,001 440,000 Shares 727,200 1 435,001 440,000 Shares 504,000 1 655,000 660,000 Shares 5,30,296 <th>32</th> <th>15,001</th> <th>20,000 Shares</th> <th>605,995</th>	32	15,001	20,000 Shares	605,995
1 100,001 105,000 Shares 103,000 2 105,001 110,000 Shares 219,000 2 120,000 125,000 Shares 240,000 1 130,001 135,000 Shares 134,500 3 135,001 140,000 Shares 414,000 2 150,000 155,000 Shares 303,500 1 165,000 170,000 Shares 165,000 1 175,000 180,000 Shares 200,000 1 200,000 205,000 Shares 200,000 1 220,001 225,000 Shares 221,000 1 245,001 250,000 Shares 221,000 2 360,001 365,000 Shares 727,200 1 435,001 440,000 Shares 727,200 1 435,001 440,000 Shares 504,000 1 655,000 660,000 Shares 5,30,296 <th>20</th> <th>20,001</th> <th>25,000 Shares</th> <th>480.873</th>	20	20,001	25,000 Shares	480.873
1 100,001 105,000 Shares 103,000 2 105,001 110,000 Shares 219,000 2 120,000 125,000 Shares 240,000 1 130,001 135,000 Shares 134,500 3 135,001 140,000 Shares 414,000 2 150,000 155,000 Shares 303,500 1 165,000 170,000 Shares 165,000 1 175,000 180,000 Shares 200,000 1 200,000 205,000 Shares 200,000 1 220,001 225,000 Shares 221,000 1 245,001 250,000 Shares 221,000 2 360,001 365,000 Shares 727,200 1 435,001 440,000 Shares 727,200 1 435,001 440,000 Shares 504,000 1 655,000 660,000 Shares 5,30,296 <th>11</th> <th>25,001</th> <th>25,000 Shares</th> <th>318,560</th>	11	25,001	25,000 Shares	318,560
1 100,001 105,000 Shares 103,000 2 105,001 110,000 Shares 219,000 2 120,000 125,000 Shares 240,000 1 130,001 135,000 Shares 134,500 3 135,001 140,000 Shares 414,000 2 150,000 155,000 Shares 303,500 1 165,000 170,000 Shares 165,000 1 175,000 180,000 Shares 200,000 1 200,000 205,000 Shares 200,000 1 220,001 225,000 Shares 221,000 1 245,001 250,000 Shares 221,000 2 360,001 365,000 Shares 727,200 1 435,001 440,000 Shares 727,200 1 435,001 440,000 Shares 504,000 1 655,000 660,000 Shares 5,30,296 <th>12</th> <th>30,001</th> <th>25,000 Shares</th> <th>300,500</th>	12	30,001	25,000 Shares	300,500
1 100,001 105,000 Shares 103,000 2 105,001 110,000 Shares 219,000 2 120,000 125,000 Shares 240,000 1 130,001 135,000 Shares 134,500 3 135,001 140,000 Shares 414,000 2 150,000 155,000 Shares 303,500 1 165,000 170,000 Shares 165,000 1 175,000 180,000 Shares 200,000 1 200,000 205,000 Shares 200,000 1 220,001 225,000 Shares 221,000 1 245,001 250,000 Shares 221,000 2 360,001 365,000 Shares 727,200 1 435,001 440,000 Shares 727,200 1 435,001 440,000 Shares 504,000 1 655,000 660,000 Shares 5,30,296 <th>12</th> <th>35,001</th> <th>40,000 Shares</th> <th>590,500 584,000</th>	12	35,001	40,000 Shares	590,500 584,000
1 100,001 105,000 Shares 103,000 2 105,001 110,000 Shares 219,000 2 120,000 125,000 Shares 240,000 1 130,001 135,000 Shares 134,500 3 135,001 140,000 Shares 414,000 2 150,000 155,000 Shares 303,500 1 165,000 170,000 Shares 165,000 1 175,000 180,000 Shares 200,000 1 200,000 205,000 Shares 200,000 1 220,001 225,000 Shares 221,000 1 245,001 250,000 Shares 221,000 2 360,001 365,000 Shares 727,200 1 435,001 440,000 Shares 727,200 1 435,001 440,000 Shares 504,000 1 655,000 660,000 Shares 5,30,296 <th>13</th> <th>33,001 40,001</th> <th>45,000 Shares</th> <th>120,500</th>	13	33,001 40,001	45,000 Shares	120,500
1 100,001 105,000 Shares 103,000 2 105,001 110,000 Shares 219,000 2 120,000 125,000 Shares 240,000 1 130,001 135,000 Shares 134,500 3 135,001 140,000 Shares 414,000 2 150,000 155,000 Shares 303,500 1 165,000 170,000 Shares 165,000 1 175,000 180,000 Shares 200,000 1 200,000 205,000 Shares 200,000 1 220,001 225,000 Shares 221,000 1 245,001 250,000 Shares 221,000 2 360,001 365,000 Shares 727,200 1 435,001 440,000 Shares 727,200 1 435,001 440,000 Shares 504,000 1 655,000 660,000 Shares 5,30,296 <th>3 1<i>4</i></th> <th></th> <th>50,000 Shares</th> <th>609,200</th>	3 1 <i>4</i>		50,000 Shares	609,200
1 100,001 105,000 Shares 103,000 2 105,001 110,000 Shares 219,000 2 120,000 125,000 Shares 240,000 1 130,001 135,000 Shares 134,500 3 135,001 140,000 Shares 414,000 2 150,000 155,000 Shares 303,500 1 165,000 170,000 Shares 165,000 1 175,000 180,000 Shares 200,000 1 200,000 205,000 Shares 200,000 1 220,001 225,000 Shares 221,000 1 245,001 250,000 Shares 221,000 2 360,001 365,000 Shares 727,200 1 435,001 440,000 Shares 727,200 1 435,001 440,000 Shares 504,000 1 655,000 660,000 Shares 5,30,296 <th>14</th> <th>45,001 50,001</th> <th>55,000 Shares</th> <th>090,200 264,106</th>	14	45,001 50,001	55,000 Shares	090,200 264,106
1 100,001 105,000 Shares 103,000 2 105,001 110,000 Shares 219,000 2 120,000 125,000 Shares 240,000 1 130,001 135,000 Shares 134,500 3 135,001 140,000 Shares 414,000 2 150,000 155,000 Shares 303,500 1 165,000 170,000 Shares 165,000 1 175,000 180,000 Shares 200,000 1 200,000 205,000 Shares 200,000 1 220,001 225,000 Shares 221,000 1 245,001 250,000 Shares 221,000 2 360,001 365,000 Shares 727,200 1 435,001 440,000 Shares 727,200 1 435,001 440,000 Shares 504,000 1 655,000 660,000 Shares 5,30,296 <th></th> <th>55,001</th> <th>55,000 Shares</th> <th>204,190</th>		55,001	55,000 Shares	204,190
1 100,001 105,000 Shares 103,000 2 105,001 110,000 Shares 219,000 2 120,000 125,000 Shares 240,000 1 130,001 135,000 Shares 134,500 3 135,001 140,000 Shares 414,000 2 150,000 155,000 Shares 303,500 1 165,000 170,000 Shares 165,000 1 175,000 180,000 Shares 200,000 1 200,000 205,000 Shares 200,000 1 220,001 225,000 Shares 221,000 1 245,001 250,000 Shares 221,000 2 360,001 365,000 Shares 727,200 1 435,001 440,000 Shares 727,200 1 435,001 440,000 Shares 504,000 1 655,000 660,000 Shares 5,30,296 <th>2</th> <th>33,001 60,001</th> <th>65,000 Shares</th> <th>209,704 127,547</th>	2	33,001 60,001	65,000 Shares	209,704 127,547
1 100,001 105,000 Shares 103,000 2 105,001 110,000 Shares 219,000 2 120,000 125,000 Shares 240,000 1 130,001 135,000 Shares 134,500 3 135,001 140,000 Shares 414,000 2 150,000 155,000 Shares 303,500 1 165,000 170,000 Shares 165,000 1 175,000 180,000 Shares 200,000 1 200,000 205,000 Shares 200,000 1 220,001 225,000 Shares 221,000 1 245,001 250,000 Shares 221,000 2 360,001 365,000 Shares 727,200 1 435,001 440,000 Shares 727,200 1 435,001 440,000 Shares 504,000 1 655,000 660,000 Shares 5,30,296 <th><u> </u></th> <th>65,001</th> <th>03,000 Shares</th> <th>127,347</th>	<u> </u>	65,001	03,000 Shares	127,347
1 100,001 105,000 Shares 103,000 2 105,001 110,000 Shares 219,000 2 120,000 125,000 Shares 240,000 1 130,001 135,000 Shares 134,500 3 135,001 140,000 Shares 414,000 2 150,000 155,000 Shares 303,500 1 165,000 170,000 Shares 165,000 1 175,000 180,000 Shares 200,000 1 200,000 205,000 Shares 200,000 1 220,001 225,000 Shares 221,000 1 245,001 250,000 Shares 221,000 2 360,001 365,000 Shares 727,200 1 435,001 440,000 Shares 727,200 1 435,001 440,000 Shares 504,000 1 655,000 660,000 Shares 5,30,296 <th>4</th> <th>05,001 70,001</th> <th>75,000 Shares</th> <th>2/2,000 1/4,2/19</th>	4	05,001 70,001	75,000 Shares	2/2,000 1/4,2/19
1 100,001 105,000 Shares 103,000 2 105,001 110,000 Shares 219,000 2 120,000 125,000 Shares 240,000 1 130,001 135,000 Shares 134,500 3 135,001 140,000 Shares 414,000 2 150,000 155,000 Shares 303,500 1 165,000 170,000 Shares 165,000 1 175,000 180,000 Shares 200,000 1 200,000 205,000 Shares 200,000 1 220,001 225,000 Shares 221,000 1 245,001 250,000 Shares 221,000 2 360,001 365,000 Shares 727,200 1 435,001 440,000 Shares 727,200 1 435,001 440,000 Shares 504,000 1 655,000 660,000 Shares 5,30,296 <th><u>Z</u></th> <th>/0,001</th> <th>75,000 Shares</th> <th>140,348</th>	<u>Z</u>	/0,001	75,000 Shares	140,348
1 100,001 105,000 Shares 103,000 2 105,001 110,000 Shares 219,000 2 120,000 125,000 Shares 240,000 1 130,001 135,000 Shares 134,500 3 135,001 140,000 Shares 414,000 2 150,000 155,000 Shares 303,500 1 165,000 170,000 Shares 165,000 1 175,000 180,000 Shares 200,000 1 200,000 205,000 Shares 200,000 1 220,001 225,000 Shares 221,000 1 245,001 250,000 Shares 221,000 2 360,001 365,000 Shares 727,200 1 435,001 440,000 Shares 727,200 1 435,001 440,000 Shares 504,000 1 655,000 660,000 Shares 5,30,296 <th>1</th> <th>85,001</th> <th>90,000 Shares</th> <th>80,000</th>	1	85,001	90,000 Shares	80,000
1 100,001 105,000 Shares 103,000 2 105,001 110,000 Shares 219,000 2 120,000 125,000 Shares 240,000 1 130,001 135,000 Shares 134,500 3 135,001 140,000 Shares 414,000 2 150,000 155,000 Shares 303,500 1 165,000 170,000 Shares 165,000 1 175,000 180,000 Shares 200,000 1 200,000 205,000 Shares 200,000 1 220,001 225,000 Shares 221,000 1 245,001 250,000 Shares 221,000 2 360,001 365,000 Shares 727,200 1 435,001 440,000 Shares 727,200 1 435,001 440,000 Shares 504,000 1 655,000 660,000 Shares 5,30,296 <th>17</th> <th>90,001</th> <th>95,000 Shares</th> <th>92,000</th>	17	90,001	95,000 Shares	92,000
2 120,000 125,000 Shares 240,000 1 130,001 135,000 Shares 134,500 3 135,001 140,000 Shares 414,000 2 150,000 155,000 Shares 303,500 1 165,000 170,000 Shares 165,000 1 200,000 205,000 Shares 200,000 1 220,001 225,000 Shares 221,000 1 245,001 250,000 Shares 2249,570 1 300,000 305,000 Shares 300,000 2 360,001 365,000 Shares 727,200 1 435,001 440,000 Shares 439,000 1 500,001 505,000 Shares 504,000 1 655,000 660,000 Shares 504,000 1 1,350,001 1,355,000 Shares 5,220,964 1 5,220,001 5,230,000 Shares 5		95,001	100,000 Shares	094,900
2 120,000 125,000 Shares 240,000 1 130,001 135,000 Shares 134,500 3 135,001 140,000 Shares 414,000 2 150,000 155,000 Shares 303,500 1 165,000 170,000 Shares 165,000 1 200,000 205,000 Shares 200,000 1 220,001 225,000 Shares 221,000 1 245,001 250,000 Shares 2249,570 1 300,000 305,000 Shares 300,000 2 360,001 365,000 Shares 727,200 1 435,001 440,000 Shares 439,000 1 500,001 505,000 Shares 504,000 1 655,000 660,000 Shares 504,000 1 1,350,001 1,355,000 Shares 5,220,964 1 5,220,001 5,230,000 Shares 5	1	100,001	105,000 Snares	103,000
1 175,000 180,000 Shares 175,000 1 200,000 205,000 Shares 200,000 1 220,001 225,000 Shares 221,000 1 245,001 250,000 Shares 249,570 1 300,000 305,000 Shares 300,000 2 360,001 365,000 Shares 727,200 1 435,001 440,000 Shares 439,000 1 500,001 505,000 Shares 504,000 1 655,000 660,000 Shares 655,000 1 1,350,001 1,355,000 Shares 5,220,964 1 5,220,001 5,225,000 Shares 5,220,964 1 5,525,001 5,530,000 Shares 5,529,500 1 7,810,001 7,815,000 Shares 7,914,318 1 7,950,000 7,955,000 Shares 7,950,000 1 12,345,001 12,350,000 Shares 12,348,212 1 17,090,001 17,095,000 Sh	2	105,001	110,000 Snares	219,000
1 175,000 180,000 Shares 175,000 1 200,000 205,000 Shares 200,000 1 220,001 225,000 Shares 221,000 1 245,001 250,000 Shares 249,570 1 300,000 305,000 Shares 300,000 2 360,001 365,000 Shares 727,200 1 435,001 440,000 Shares 439,000 1 500,001 505,000 Shares 504,000 1 655,000 660,000 Shares 655,000 1 1,350,001 1,355,000 Shares 5,220,964 1 5,220,001 5,225,000 Shares 5,220,964 1 5,525,001 5,530,000 Shares 5,529,500 1 7,810,001 7,815,000 Shares 7,914,318 1 7,950,000 7,955,000 Shares 7,950,000 1 12,345,001 12,350,000 Shares 12,348,212 1 17,090,001 17,095,000 Sh	<u>Z</u>	120,000	125,000 Shares	240,000
1 175,000 180,000 Shares 175,000 1 200,000 205,000 Shares 200,000 1 220,001 225,000 Shares 221,000 1 245,001 250,000 Shares 249,570 1 300,000 305,000 Shares 300,000 2 360,001 365,000 Shares 727,200 1 435,001 440,000 Shares 439,000 1 500,001 505,000 Shares 504,000 1 655,000 660,000 Shares 655,000 1 1,350,001 1,355,000 Shares 5,220,964 1 5,220,001 5,225,000 Shares 5,220,964 1 5,525,001 5,530,000 Shares 5,529,500 1 7,810,001 7,815,000 Shares 7,914,318 1 7,950,000 7,955,000 Shares 7,950,000 1 12,345,001 12,350,000 Shares 12,348,212 1 17,090,001 17,095,000 Sh	1 2	130,001	135,000 Shares	134,300
1 175,000 180,000 Shares 175,000 1 200,000 205,000 Shares 200,000 1 220,001 225,000 Shares 221,000 1 245,001 250,000 Shares 249,570 1 300,000 305,000 Shares 300,000 2 360,001 365,000 Shares 727,200 1 435,001 440,000 Shares 439,000 1 500,001 505,000 Shares 504,000 1 655,000 660,000 Shares 655,000 1 1,350,001 1,355,000 Shares 5,220,964 1 5,220,001 5,225,000 Shares 5,220,964 1 5,525,001 5,530,000 Shares 5,529,500 1 7,810,001 7,815,000 Shares 7,914,318 1 7,950,000 7,955,000 Shares 7,950,000 1 12,345,001 12,350,000 Shares 12,348,212 1 17,090,001 17,095,000 Sh	3	150,001	140,000 Shares	414,000
1 175,000 180,000 Shares 175,000 1 200,000 205,000 Shares 200,000 1 220,001 225,000 Shares 221,000 1 245,001 250,000 Shares 249,570 1 300,000 305,000 Shares 300,000 2 360,001 365,000 Shares 727,200 1 435,001 440,000 Shares 439,000 1 500,001 505,000 Shares 504,000 1 655,000 660,000 Shares 655,000 1 1,350,001 1,355,000 Shares 5,220,964 1 5,220,001 5,225,000 Shares 5,220,964 1 5,525,001 5,530,000 Shares 5,529,500 1 7,810,001 7,815,000 Shares 7,914,318 1 7,950,000 7,955,000 Shares 7,950,000 1 12,345,001 12,350,000 Shares 12,348,212 1 17,090,001 17,095,000 Sh	<u>Z</u>		155,000 Shares	303,300
1 200,000 205,000 Shares 200,000 1 220,001 225,000 Shares 221,000 1 245,001 250,000 Shares 249,570 1 300,000 305,000 Shares 300,000 2 360,001 365,000 Shares 727,200 1 435,001 440,000 Shares 439,000 1 500,001 505,000 Shares 504,000 1 655,000 660,000 Shares 655,000 1 1,350,001 1,355,000 Shares 1,350,296 1 5,220,001 5,225,000 Shares 5,220,964 1 5,525,001 5,530,000 Shares 5,529,500 1 7,810,001 7,815,000 Shares 7,814,318 1 7,950,000 7,955,000 Shares 7,950,000 1 12,345,001 12,350,000 Shares 12,348,212 1 17,090,001 17,095,000 Shares 17,091,204	1	105,000	1/0,000 Shares	105,000
1 435,001 440,000 Shares 504,000 1 500,000 Shares 504,000 1 655,000 Shares 655,000 1 1,350,001 1,355,000 Shares 655,000 1 1,350,001 1,355,000 Shares 1,350,296 1 5,220,001 5,225,000 Shares 5,220,964 1 5,5525,001 5,530,000 Shares 5,220,964 1 7,810,001 7,815,000 Shares 7,814,318 1 7,950,000 7,955,000 Shares 7,950,000 1 9,055,001 9,060,000 Shares 9,058,976 1 12,345,001 12,350,000 Shares 12,348,212 1 17,090,001 17,095,000 Shares 17,091,204	1	1/5,000	180,000 Snares	1/5,000
1 435,001 440,000 Shares 504,000 1 500,000 Shares 504,000 1 655,000 Shares 655,000 1 1,350,001 1,355,000 Shares 655,000 1 1,350,001 1,355,000 Shares 1,350,296 1 5,220,001 5,225,000 Shares 5,220,964 1 5,5525,001 5,530,000 Shares 5,220,964 1 7,810,001 7,815,000 Shares 7,814,318 1 7,950,000 7,955,000 Shares 7,950,000 1 9,055,001 9,060,000 Shares 9,058,976 1 12,345,001 12,350,000 Shares 12,348,212 1 17,090,001 17,095,000 Shares 17,091,204	1	200,000	205,000 Snares	200,000
1 435,001 440,000 Shares 504,000 1 500,000 Shares 504,000 1 655,000 Shares 655,000 1 1,350,001 1,355,000 Shares 655,000 1 1,350,001 1,355,000 Shares 1,350,296 1 5,220,001 5,225,000 Shares 5,220,964 1 5,5525,001 5,530,000 Shares 5,220,964 1 7,810,001 7,815,000 Shares 7,814,318 1 7,950,000 7,955,000 Shares 7,950,000 1 9,055,001 9,060,000 Shares 9,058,976 1 12,345,001 12,350,000 Shares 12,348,212 1 17,090,001 17,095,000 Shares 17,091,204	1	220,001	225,000 Snares	221,000
1 435,001 440,000 Shares 504,000 1 500,000 Shares 504,000 1 655,000 Shares 655,000 1 1,350,001 1,355,000 Shares 655,000 1 1,350,001 1,355,000 Shares 1,350,296 1 5,220,001 5,225,000 Shares 5,220,964 1 5,5525,001 5,530,000 Shares 5,220,964 1 7,810,001 7,815,000 Shares 7,814,318 1 7,950,000 7,955,000 Shares 7,950,000 1 9,055,001 9,060,000 Shares 9,058,976 1 12,345,001 12,350,000 Shares 12,348,212 1 17,090,001 17,095,000 Shares 17,091,204	1	245,001	250,000 Shares	249,570
1 435,001 440,000 Shares 504,000 1 500,000 Shares 504,000 1 655,000 Shares 655,000 1 1,350,001 1,355,000 Shares 655,000 1 1,350,001 1,355,000 Shares 1,350,296 1 5,220,001 5,225,000 Shares 5,220,964 1 5,5525,001 5,530,000 Shares 5,220,964 1 7,810,001 7,815,000 Shares 7,814,318 1 7,950,000 7,955,000 Shares 7,950,000 1 9,055,001 9,060,000 Shares 9,058,976 1 12,345,001 12,350,000 Shares 12,348,212 1 17,090,001 17,095,000 Shares 17,091,204	1	300,000	305,000 Shares	300,000
1 500,001 505,000 Shares 504,000 1 655,000 Shares 655,000 1 655,000 Shares 655,000 Shares 1,350,296 1 1,350,001 1,355,000 Shares 1,350,296 1 5,220,000 Shares 5,220,964 1 5,525,001 5,530,000 Shares 5,220,964 1 7,810,001 7,815,000 Shares 7,814,318 1 7,950,000 7,955,000 Shares 7,814,318 1 7,950,000 7,955,000 Shares 7,950,000 1 9,060,000 Shares 9,058,976 1 12,345,001 12,350,000 Shares 12,348,212 1 17,090,001 17,095,000 Shares 17,091,204	<u> </u>		365,000 Snares	/2/,200
1 655,000 660,000 Shares 655,000 1 1,350,001 1,355,000 Shares 1,350,296 1 5,220,001 5,225,000 Shares 5,220,964 1 5,525,001 5,530,000 Shares 5,529,500 1 7,810,001 7,815,000 Shares 7,814,318 1 7,950,000 7,955,000 Shares 7,950,000 1 9,055,001 9,060,000 Shares 9,058,976 1 12,345,001 12,350,000 Shares 12,348,212 1 17,090,001 17,095,000 Shares 17,091,204	1	435,001	440,000 Snares	439,000
1 1,350,001 1,355,000 Shares 1,350,296 1 5,220,001 5,225,000 Shares 5,220,964 1 5,525,001 5,530,000 Shares 5,529,500 1 7,810,001 7,815,000 Shares 7,814,318 1 7,950,000 7,955,000 Shares 7,950,000 1 9,055,001 9,060,000 Shares 9,058,976 1 12,345,001 12,350,000 Shares 12,348,212 1 17,090,001 17,095,000 Shares 17,091,204	1		505,000 Shares	504,000
1 5,525,001 5,530,000 Shares 5,529,500 1 7,810,001 7,815,000 Shares 7,814,318 1 7,950,000 7,955,000 Shares 7,950,000 1 9,055,001 9,060,000 Shares 9,058,976 1 12,345,001 12,350,000 Shares 12,348,212 1 17,090,001 17,095,000 Shares 17,091,204	1	655,000	000,000 Snares	055,000
1 5,525,001 5,530,000 Shares 5,529,500 1 7,810,001 7,815,000 Shares 7,814,318 1 7,950,000 7,955,000 Shares 7,950,000 1 9,055,001 9,060,000 Shares 9,058,976 1 12,345,001 12,350,000 Shares 12,348,212 1 17,090,001 17,095,000 Shares 17,091,204	<u> </u>	1,330,001	1,333,000 Snares	1,330,296
1 7,950,000 7,955,000 Shares 7,950,000 1 9,055,001 9,060,000 Shares 9,058,976 1 12,345,001 12,350,000 Shares 12,348,212 1 17,090,001 17,095,000 Shares 17,091,204	<u> </u>	5,220,001 5,525,001	5,225,000 Snares	5,220,904
1 7,950,000 7,955,000 Shares 7,950,000 1 9,055,001 9,060,000 Shares 9,058,976 1 12,345,001 12,350,000 Shares 12,348,212 1 17,090,001 17,095,000 Shares 17,091,204	<u>l</u> 1	5,525,001 7,810,001	5,550,000 Shares	3,329,300 7,914,319
1 12,345,001 12,350,000 Shares 12,348,212 1 17,090,001 17,095,000 Shares 17,091,204	<u>l</u> 1	/,810,001 7,050,000	/,815,000 Shares	7,814,318
1 12,345,001 12,350,000 Shares 12,348,212 1 17,090,001 17,095,000 Shares 17,091,204	<u> </u>	/,930,000 0.055,001	/,935,000 Snares	/,930,000 0.059,07 <i>6</i>
1 17,090,001 17,095,000 Shares 17,091,204	<u> </u>	9,055,001	9,000,000 Snares	9,038,970 13,249,313
	1		12,330,000 Snares	12,348,212
1,910 Total 80,628,398	1	1 /,090,001	17,095,000 Shares	17,091,204
	1,910		Total	80,628,398

	- * * * * * * * * * * * * * * * * * * *	,
Categories of shareholders	Shares held	Percentage
Directors, Chief Executive Officer, and their spouse and		
minor children	139,449	0.17
Associated Companies, undertakings and related parties	46,315,006	57.44
NIT and ICP	5,220,964	6.48
Banks, Development Financial Institutions, Non Banking	, ,	
Financial Institutions	385	-
Modarabas and Mutual Funds	1,350,296	1.67
Shareholders holding 10 %	38,498,392	47.75
General Public		
a. Local	25,851,400	32.06
b. Foreign	NIL .	=
Others	1,750,898	2.17
		1 MDL _

NOTE: some of the shareholders are reflected in more than one category.

SHAHID AHMED KHAN Chief Executive Officer



Details of Pattern of Shareholding for the year ended June 30, 2018

			SHARES HELD
	OCIATED COMPANIES, UNDERTAI	KINGS AND RELATED PARTIES	
1.	SIZA (Private) Limited		7,814,318
2.	SIZA Services (Pvt) Limited		12,348,212
3.	SIZA Commodities (Pvt) Limited		9,058,976
4.	Premier Fashions (Pvt) Limited		17,091,204
5.	Sultan Ali Lakhani		241
6.	Shaista Sultan Ali Lakhani		334
7. 8.	Fatima Lakhani		272
8. 9.	Babar Ali Lakhani Bilal Ali Lakhani		1,093 234
9. 10.	Danish Ali Lakhani		394
10.	Natasha Lakhani		862
	CUAL FUNDS		
1.	Golden Arrow Selected Stocks Fund L		1,350,296
2.	CDC - Trustee National Investment (U	nit) Trust	5,220,964
iii) DIR	ECTORS, THEIR SPOUSES AND MIN	NOR CHILDREN	
1.	Iqbal Ali Lakhani	Director	51,204
2.	Amin Mohammed Lakhani	Director	50,864
3.	Anushka Zulfiqar Lakhani	Director	14,654
4.	Tasleemuddin Ahmed Batlay	Director	14,654
5.	Shaikh Muhammad Barinuddin	Independent Director	8,500
6.	Sheikh Asim Rafiq	Nominee of NIT	NIL
7.	Farrukh Shauket Ansari	Nominee of NIT	NIL
8.	Moin M. Fudda		5,000
9.	Shahid Ahmed Khan	CEO	8,500
10.	Ronak Iqbal Lakhani		
	W/o. Iqbal Ali Lakhani		179
11.	Saira Amin Lakhani		
	W/o. Amin Mohammed Lakhani		276
iv) EXE	CUTIVES		NIL
v) <u>PUB</u>	LIC SECTOR COMPANIES AND CO	RPORATIONS	NIL
vi) BAN	KS, DEVELOPMENT FINANCE INS	TITUTIONS,	
NON	-BANKING FINANCE COMPANIES,	•	
	JRANCE COMPANIES, TAKAFUL		
MOl	DARABAS AND PENSION FUNDS:		62,932
vii) SHA	REHOLDERS HOLDING 5% OR MC	DRE	
	er than those reported at i(1), i(2), i(3),		
1.	Munaf Ibrahim	1(4) and 11(2)]	7,950,000
2.	Amina Wadalawala		5,529,500
۷,	I IIIIII II IIIIII		5,527,500
viii) IND	VIDUALS AND OTHER THAN		
THO	SE MENTIONED ABOVE		14,044,735
			80,628,398
Note: Sor	ne of the shareholders are reflected in mo	re than one Category	00,020,070
Note: Some of the shareholders are reflected in more than one Category.			





Tel: +92 21 3568 3030 Fax: +92 21 3568 4239 www.bdo.com.pk 2nd Floor, Block-C, Lakson Square Building No. 1 Sarwar Shaheed Road Karachi-74200 Pakistan

INDEPENDENT AUDITOR'S REPORT TO THE MEMBERS Report on the Audit of the Financial Statements

Opinion

We have audited the annexed financial statements of **MERIT PACKAGING LIMITED** (the Company), which comprise the statement of financial position as at June 30, 2018, and profit and loss account, statement of comprehensive income, the statement of cash flows, the statement of changes in equity for the year then ended, and notes to the financial statements, including a summary of significant accounting policies and other explanatory information, and we state that we have obtained all the information and explanations which, to the best of our knowledge and belief, were necessary for the purposes of the audit

In our opinion and to the best of our information and according to the explanations given to us, the statement of financial position, profit and loss account, statement of comprehensive income, the statement of cash flows and the statement of changes in equity together with the notes forming part thereof conform with the accounting and reporting standards as applicable in Pakistan and give the information required by the Companies Act, 2017 (XIX of 2017), in the manner so required and respectively give a true and fair view of the state of the Company's affairs as at June 30, 2018 and of the profit and other comprehensive loss, its cash flows and the changes in equity for the year then ended.

Basis for Opinion

We conducted our audit in accordance with International Standards on Auditing (ISAs) as applicable in Pakistan. Our responsibilities under those standards are further described in the Auditor's Responsibilities for the Audit of the Financial Statements section of our report. We are independent of the Company in accordance with the International Ethics Standards Board for Accountants' Code of Ethics for Professional Accountants as adopted by the Institute of Chartered Accountants of Pakistan (the Code) and we have fulfilled our other ethical responsibilities in accordance with the Code. We believe that the audit evidence we have obtained is sufficient and appropriate to provide a basis for our opinion.

Key Audit Matters

Key audit matters are those matters that, in our professional judgment, were of most significance in our audit of the financial statements of the current period. These matters were addressed in the context of our audit of the financial statements as a whole, and in forming our opinion thereon, and we do not provide a separate opinion on these matters.

Following are the Key audit matters:

S. No	Key audit matters	How the matter was addressed in our audit
1.	PROMULGATION OF COMPANIES ACT, 2017	
	Companies Act, 2017 ("the Act") was promulgated on May 30, 2017 which introduced certain new requirements including certain changes in accounting and disclosures with respect to preparation of financial statements by companies. The third and fourth schedules to the Companies Act, 2017 became applicable to Company for the first time for the preparation of these	Our procedures included the following: We obtained an understanding of the requirements regarding preparation and filing of financial statements applicable to the Company and assessed the design and operation of its key controls over preparation and filing of financial statements.



S. No	Key audit matters	How the matter was addressed in our audit
	financial statements. The Companies Act, 2017 (including its third and fourth schedules) forms an integral part of the statutory financial reporting framework applicable to the Company. In view of the significant changes in accounting and disclosures, we consider it as a key audit matter. Refer to note 3.1 and 7 to the financial statements.	 We reviewed minutes of meetings of Board of Directors, Audit Committee and internal audit reports for any recorded instances of potential noncompliance and maintained a high level of vigilance when carrying out other audit procedures for indication of non-compliance. We reviewed the financial statements to ensure that change in accounting policy with respect to surplus on revaluation of property, plant and equipment has been properly applied and accounted for and adequately disclosed in the financial statements. We reviewed financial statements to ensure completeness and accuracy of disclosures in the financial statements to ensure compliance with reporting and disclosure requirements of Companies Act, 2017.
2.	TRADE DEBTS	_
	As disclosed in note 16 to the accompanying financial statements of the company for the year ended June 30, 2018, the Company has a trade debt balance amounting to Rs. 609.587 million, which represents a significant element of Statement of financial position. A discrepancy in the valuation or existence of trade debt could cause the assets to be materially misstated, which would impact the Company's reported financial position as the valuation of aforesaid head is one of the main driver of movements in the assets of the Company. Management estimates the collectible amount of debt. For significant account balances, this estimation is performed on an individual basis. Amounts which are not individually significant, but which are past due, are assessed collectively and a provision applied according to the length of time that the amount is past due. In view of the significance of trade debts in relation to the total assets of the company, we considered impairment of trade receivables as a key audit matter due to the significant management judgment involved in determining the provision for doubtful debts and that the existence and carrying value of trade receivables could be material to the performance of the company.	 Our procedures included the following: We considered the appropriateness of impairment of trade receivables as per the Company policies and assessing compliance with applicable accounting standards; We tested the design and effectiveness of internal controls implemented by the Company through the trade receivables cycle; We critically considered management's assumptions used in determining impairment losses for both specific and collective loss components; We identified those trade receivables with credit risk exposure and checking if they are properly included in management's impairment assessment; We examined on a sample basis, evidence related to post year-end cash receipts. We reviewed and re-calculated the provision against trade receivables based on credit risk exposure and days past due as per the Company's policies to ensure that the provision is appropriate at the statement of financial position date.



S. No	Key audit matters	How the matter was addressed in our audit			
3.	CONTROL ENVIRONMENT RELATING TO THE FINANCIAL REPORTING PROCESS AND RELATED IT SYSTEMS				
	The IT control environment relating to the financial reporting process and the application controls of individual IT systems have an impact on the selected audit approach. As the financial statements are based on extensive number of data flows from multiple IT systems, consequently the financial reporting control environment is determined as a key audit matter.	Our audit procedures included the following evaluation of the financial reporting process and related control environment, as well as testing of the effectiveness of controls including general IT controls. Our audit procedures focused on testing the reconciliation and approval controls as well as on evaluating the administration of access rights. Our audit procedures extensively consisted of several substantive procedures as well as data analysis relating to the most significant balances on the profit and loss account and statement of financial position.			
4.	CAPITALIZATION OF PROPERTY, PLANT AND	EQUIPMENT			
	The Company continued to invest in capital projects with significant capital expenditure incurred during the year ended June 30, 2018. The significant level of capital expenditure requires consideration of the nature of the costs incurred to ensure that their capitalization in property, plant and equipment meets the specific recognition criteria in the Company's accounting policy, in particular for assets constructed by the Company, and the useful economic lives assigned by management are appropriate. For these reasons we considered it to be a key audit matter.	Our audit procedures included the following: Assessing and testing the design and operation of its key controls over capital expenditure and testing the amounts capitalized to supporting evidence and evaluating whether assets capitalized satisfied the required recognition criteria. We also assessed the useful economic lives assigned with reference to the Company's historical experience, including assessing the level of fully depreciated assets held by the Company.			
	Refer to notes 6.1, 6.2, 8 and 9 to the financial statements.	We reviewed the minutes of the Company's Board of Directors and Audit Committee to evaluate the completeness of management's consideration of any events that warranted changes to the useful economic lives.			
		We visited the sites where significant capital projects are ongoing to understand the nature of the projects.			
		The adequacy of the disclosures presented in the financial statements regarding property, plant and equipment was also assessed, based on the applicable accounting standards and requirements of Companies Act, 2017.			

Information Other than the Financial Statements and Auditor's Report Thereon

Management is responsible for the other information. The other information comprises the information included in the annual report but does not include the financial statements and our auditor's report thereon.

Our opinion on the financial statements does not cover the other information and we do not express any form of assurance conclusion thereon.



In connection with our audit of the financial statements, our responsibility is to read the other information and, in doing so, consider whether the other information is materially inconsistent with the financial statements or our knowledge obtained in the audit or otherwise appears to be materially misstated. If, based on the work we have performed, we conclude that there is a material misstatement of this other information, we are required to report that fact. We have nothing to report in this regard.

Responsibilities of Management and Board of Directors for the Financial Statements

Management is responsible for the preparation and fair presentation of the financial statements in accordance with the accounting and reporting standards as applicable in Pakistan and the requirements of Companies Act, 2017(XIX of 2017) and for such internal control as management determines is necessary to enable the preparation of financial statements that are free from material misstatement, whether due to fraud or error.

In preparing the financial statements, management is responsible for assessing the Company's ability to continue as a going concern, disclosing, as applicable, matters related to going concern and using the going concern basis of accounting unless management either intends to liquidate the Company or to cease operations, or has no realistic alternative but to do so.

Board of Directors are responsible for overseeing the Company's financial reporting process.

Auditor's Responsibilities for the Audit of the Financial Statements

Our objectives are to obtain reasonable assurance about whether the financial statements as a whole are free from material misstatement, whether due to fraud or error, and to issue an auditor's report that includes our opinion. Reasonable assurance is a high level of assurance, but is not a guarantee that an audit conducted in accordance with ISAs as applicable in Pakistan will always detect a material misstatement when it exists. Misstatements can arise from fraud or error and are considered material if, individually or in the aggregate, they could reasonably be expected to influence the economic decisions of users taken on the basis of these financial statements.

As part of an audit in accordance with ISAs as applicable in Pakistan, we exercise professional judgment and maintain professional skepticism throughout the audit. We also:

- Identify and assess the risks of material misstatement of the financial statements, whether due to fraud or error, design and perform audit procedures responsive to those risks, and obtain audit evidence that is sufficient and appropriate to provide a basis for our opinion. The risk of not detecting a material misstatement resulting from fraud is higher than for one resulting from error, as fraud may involve collusion, forgery, intentional omissions, misrepresentations, or the override of internal control.
- Obtain an understanding of internal control relevant to the audit in order to design audit procedures that are
 appropriate in the circumstances, but not for the purpose of expressing an opinion on the effectiveness of the
 Company's internal control.
- Evaluate the appropriateness of accounting policies used and the reasonableness of accounting estimates and related disclosures made by management.
- Conclude on the appropriateness of management's use of the going concern basis of accounting and, based on the audit evidence obtained, whether a material uncertainty exists related to events or conditions that may cast significant doubt on the Company's ability to continue as a going concern. If we conclude that a material uncertainty exists, we are required to draw attention in our auditor's report to the related disclosures in the financial statements or, if such disclosures are inadequate, to modify our opinion. Our conclusions are based on the audit evidence



obtained up to the date of our auditor's report. However, future events or conditions may cause the Company to cease to continue as a going concern.

Evaluate the overall presentation, structure and content of the financial statements, including the disclosures, and
whether the financial statements represent the underlying transactions and events in a manner that achieves fair
presentation.

We communicate with the board of directors regarding, among other matters, the planned scope and timing of the audit and significant audit findings, including any significant deficiencies in internal control that we identify during our audit.

We also provide the board of directors with a statement that we have complied with relevant ethical requirements regarding independence, and to communicate with them all relationships and other matters that may reasonably be thought to bear on our independence, and where applicable, related safeguards.

From the matters communicated with the board of directors, we determine those matters that were of most significance in the audit of the financial statements of the current period and are therefore the key audit matters. We describe these matters in our auditor's report unless law or regulation precludes public disclosure about the matter or when, in extremely rare circumstances, we determine that a matter should not be communicated in our report because the adverse consequences of doing so would reasonably be expected to outweigh the public interest benefits of such communication.

Report on Other Legal and Regulatory Requirements

Based on our audit, we further report that in our opinion:

- a) proper books of account have been kept by the Company as required by the Companies Act, 2017 (XIX of 2017);
- b) the statement of financial position, profit and loss account, statement of comprehensive income, the statement of cash flows and the statement of changes in equity together with the notes thereon have been drawn up in conformity with the Companies Act, 2017 (XIX of 2017) and are in agreement with the books of account and returns;
- c) investments made, expenditure incurred and guarantees extended during the year were for the purpose of the Company's business; and
- d) in our opinion, no zakat was deductible at source under the Zakat and Ushr Ordinance, 1980.

The engagement partner on the audit resulting in this independent auditor's report is Zulfikar Ali Causer.

KARACHI

DATED: September 17, 2018

BDO IBRAHIM & CO., CHARTERED ACCOUNTANTS

Mosh



Statement of Financial Position as at June 30, 2018

Capital work in progress 10 1,091,654 48,233 1,200,030 1,000,000,000 1,000,000,000 76 1,000,000,0000 1,000,000,000 76 1,000,000,000 1,000,000,000 76 1,000,000,0000 1,000,000,000 76 1,000,000,000 1,000,000,000 76 1,000,000,000 1,000,000,000 76 1,000,000,000 1,000,000,000 76 1,000,000,000 1,000,000,000 76 1,000,000,000 1,000,000,000 76 1,000,000,000 1,000,000,000 76 1,000,000,000 1,000,000,000 76 1,000,000,000 1,000,000,000 76 1,000,000,000 1,000,000,000 76 1,000,000,000 1,000,000,000 76 1,000,000,000 1,000,000,000 76 1,000,000,000 1,000,000,000 76 1,000,000,000 1,000,000,000 76 1,000,000,000 1,000,000,000 76 1,000,000,000 1,000,000,000 76 1,000,000,000 1,000,000,000 1,000,000,000 76 1,000,000,000 1,000,000,000 1,000,000,000 76 1,000,000,000 1,000,000,000 1,000,000,000 76 1,000,000,000	Rupees estated) 28,705,223 39,287,766 67,992,989 86,633 676,012 6,369,677 - 75,125,311 81,851,017 77,712,309 96,304,477 7,516,323
NON-CURRENT ASSETS	28,705,223 39,287,766 67,992,989 86,633 676,012 6,369,677
NON-CURRENT ASSETS	89,287,766 67,992,989 86,633 676,012 6,369,677 75,125,311 81,851,017 97,712,309 96,304,477 7,516,323
Property, plant and equipment Capital work in progress 9	89,287,766 67,992,989 86,633 676,012 6,369,677 75,125,311 81,851,017 97,712,309 96,304,477 7,516,323
2,261,075,507 1,900,551,977 1,46	87,992,989 86,633 676,012 6,369,677 75,125,311 81,851,017 97,712,309 96,304,477 7,516,323
Intangible assets	86,633 676,012 6,369,677 75,125,311 81,851,017 97,712,309 96,304,477 7,516,323
Long-term loans and advances 11	676,012 6,369,677
Long-term deposits 12 13,763,220 13,110,311 31,361,809 2,339,736,762 1,946,272,360 1,41	6,369,677 - 75,125,311 31,851,017 97,712,309 96,304,477 7,516,323
Deferred taxation	75,125,311 31,851,017 77,712,309 96,304,477 7,516,323
CURRENT ASSETS	31,851,017 97,712,309 96,304,477 7,516,323
CURRENT ASSETS Stores and spares 14 97,316,778 93,844,638 8 Stock-in-trade 15 384,901,376 326,353,452 29 Trade debts 16 609,587,372 383,985,913 29 Loans and advances 17 3,402,798 9,446,844 Trade deposits and short-term prepayments 18 1,646,155 5,019,835 1 Other receivables 19 - 123,168 2 Tax refund due from Government 20 285,808,786 250,716,042 18 Taxation - net 21 35,888,322 27,960,472 3 Cash and bank balances 22 7,787,946 2,050,678 3 TOTAL ASSETS 3,766,076,295 3,045,773,402 2,40 EQUITY AND LIABILITIES SHARE CAPITAL AND RESERVES Authorized share capital 100,000,000,000 1,000,000,000 70 Issued, subscribed and paid-up capital 24 806,283,980 403,141,990 40	31,851,017 97,712,309 96,304,477 7,516,323
Stores and spares 14 97,316,778 93,844,638 88 Stock-in-trade 15 384,901,376 326,353,452 29 383,985,913 29 383,985,913 29 383,985,913 29 383,985,913 29 383,985,913 29 383,985,913 29 383,985,913 29 383,985,913 29 383,985,913 29 383,985,913	97,712,309 96,304,477 7,516,323
Stock-in-trade 15 384,901,376 326,353,452 29 16 609,587,372 383,985,913 29 17 3,402,798 9,446,844 7 7 7 7 7 7 7 7 7	97,712,309 96,304,477 7,516,323
Trade debts 16 609,587,372 383,985,913 29 Loans and advances 17 3,402,798 9,446,844 1 Trade deposits and short-term prepayments 18 1,646,155 5,019,835 1 Other receivables 19 - 123,168 2 Tax refund due from Government 20 285,808,786 250,716,042 18 Taxation - net 21 35,888,322 27,960,472 3 Cash and bank balances 22 7,787,946 2,050,678 3 TOTAL ASSETS 3,766,076,295 3,045,773,402 2,40 EQUITY AND LIABILITIES 3,766,076,295 3,045,773,402 2,40 EQUITY AND LIABILITIES Authorized share capital 100,000,000 1,000,000,000 70 Issued, subscribed and paid-up capital 24 806,283,980 403,141,990 40	06,304,477 7,516,323
Loans and advances 17 3,402,798 9,446,844 18 1,646,155 5,019,835 123,168 22 285,808,786 250,716,042 18 22 7,787,946 2,050,678 2 2,050,678 2 2 2,050,678 2 2 2 2 2 2 2 2 2	7,516,323
Trade deposits and short-term prepayments Other receivables Tax refund due from Government Taxation - net Cash and bank balances TOTAL ASSETS TOTAL ASSETS TOTAL AND LIABILITIES SHARE CAPITAL AND RESERVES Authorized share capital 100,000,000 (2017: 100,000,000) ordinary shares of Rs. 10/-each Issued, subscribed and paid-up capital	
Other receivables Tax refund due from Government Taxation - net Cash and bank balances TOTAL ASSETS TOTAL ASSETS EQUITY AND LIABILITIES SHARE CAPITAL AND RESERVES Authorized share capital 100,000,000 (2017: 100,000,000) ordinary shares of Rs. 10/-each Issued, subscribed and paid-up capital	3,414,480
Tax refund due from Government Taxation - net Cash and bank balances TOTAL ASSETS EQUITY AND LIABILITIES SHARE CAPITAL AND RESERVES Authorized share capital 100,000,000 (2017: 100,000,000) ordinary shares of Rs. 10/-each Issued, subscribed and paid-up capital	22,134,272
Cash and bank balances 22 7,787,946 2,050,678 93 TOTAL ASSETS 3,766,076,295 3,045,773,402 2,40 EQUITY AND LIABILITIES SHARE CAPITAL AND RESERVES Authorized share capital 100,000,000 (2017: 100,000,000) ordinary shares of Rs. 10/-each 23 1,000,000,000 1,000,000,000 70 Issued, subscribed and paid-up capital 24 806,283,980 403,141,990 40	30,484,567
TOTAL ASSETS 1,426,339,533 1,099,501,042 93 3,766,076,295 3,045,773,402 2,40 EQUITY AND LIABILITIES SHARE CAPITAL AND RESERVES Authorized share capital 100,000,000 (2017: 100,000,000) ordinary shares of Rs. 10/-each 1,000,000,000 1,000,000,000 1,000,000,0	33,322,219
TOTAL ASSETS 3,766,076,295 3,045,773,402 2,40 EQUITY AND LIABILITIES SHARE CAPITAL AND RESERVES Authorized share capital 100,000,000 (2017: 100,000,000) ordinary shares of Rs. 10/-each 23 1,000,000,000 1,000,000,000 70 Issued, subscribed and paid-up capital 24 806,283,980 403,141,990 40	1,435,846
EQUITY AND LIABILITIES SHARE CAPITAL AND RESERVES Authorized share capital 100,000,000 (2017: 100,000,000) ordinary shares of Rs. 10/-each Issued, subscribed and paid-up capital 24 806,283,980 403,141,990 40	34,175,510
SHARE CAPITAL AND RESERVES Authorized share capital 100,000,000 (2017: 100,000,000) ordinary shares of Rs. 10/-each 23 1,000,000,000 1,000,000,000 70 Issued, subscribed and paid-up capital 24 806,283,980 403,141,990 40	9,300,821
Issued, subscribed and paid-up capital 24 806,283,980 403,141,990 40	00,000,000
Issued, subscribed and paid-up capital 24 806,283,980 403,141,990 40	
Surplus on revaluation of property,)3,141,990
plant and equipment 25 213,604,147 214,346,961 27 Revenue reserve	15,117,511
Accumulated losses 26 (23,788,350) (4,326,679) (3	36,998,093
	31,261,408
NON-CURRENT LIABILITIES	
	00,000,000
	58,490,880 141,000
Long-term deposits 542,059 645,165 1,167,372,045 1,293,968,754 76	
CURRENT LIABILITIES 1,167,372,045 1,293,968,754 76	
	68,631,880
Mark-up accrued 30 24,709,340 18,770,233	58,631,880
Short-term borrowings 31 800,005,989 738,390,427 82	58,631,880 77,591,613
Un-claimed dividend 129,143 129,143	58,631,880
	58,631,880 77,591,613 12,121,636 22,459,301 129,143
	68,631,880 77,591,613 12,121,636 12,459,301 129,143 17,105,840
CONTINGENCIES AND COMMITMENTS 33	58,631,880 77,591,613 12,121,636 22,459,301 129,143
TOTAL EQUITY AND LIABILITIES 3,766,076,295 3,045,773,402 2,40	68,631,880 77,591,613 12,121,636 12,459,301 129,143 17,105,840

The annexed notes from 1 to 57 form an integral part of these financial statements.

Chief Executive Officer



Profit and Loss Account for the year ended June 30, 2018

		2018	2017
	Note	Rupees	Rupees
Sales - net	34	2,449,541,047	1,801,452,074
Cost of sales	35	(2,258,441,623)	(1,617,464,470)
Gross profit		191,099,424	183,987,604
General and administrative expenses	36	(54,458,938)	(43,713,203)
Selling and distribution expenses	37	(39,524,099)	(35,472,774)
Other income	38	4,621,182	2,902,028
Other operating expenses	39	(6,341,791)	(4,892,243)
		(95,703,646)	(81,176,192)
Operating profit		95,395,778	102,811,412
Financial charges	40	(135,257,911)	(100,036,503)
(Loss) / profit before taxation		(39,862,133)	2,774,909
Taxation	41	31,598,423	29,901,861
Net (loss) / profit for the year		(8,263,710)	32,676,770
(Loss) / earnings per share - basic and diluted	42	(0.14)	0.76

Appropriations have been reflected in the statements of changes in equity.

The annexed notes from 1 to 57 form an integral part of these financial statements.

Chief Executive Officer

Chief Financial Officer



Statement of Comprehensive Income for the year ended June 30, 2018

	2018	2017
	Rupees	Rupees
Net (loss) / profit for the year	(8,263,710)	32,676,770
Other comprehensive income Items that will not be reclassified subsequently to profit and loss account:		
Actuarial losses on remeasurement of post employment benefit plans 43.1.2	(333,551)	(1,323,617)
Deferred tax asset	96,730 (236,821)	397,085 (926,532)
Total comprehensive (loss) / income for the year	(8,500,531)	31,750,238

The annexed notes from 1 to 57 form an integral part of these financial statements.

Chief Executive Officer



Cash Flow Statement for the year ended June 30, 2018

		2018	2017
	Note	Rupees	Rupees
CASH FLOWS FROM OPERATING ACTIVITIES			
Cash generated from operations	44	205,168,174	63,237,577
Taxes paid - net		(22,739,197)	(12,959,371)
Financial charges paid		(129,318,804)	(93,387,906)
Long-term loans and advances		686,192	(524,018)
Long-term deposits		(756,013)	(6,236,469)
Net cash generated from / (used in) operating activities		53,040,352	(49,870,187)
CASH FLOWS FROM INVESTING ACTIVITIES			
Capital expenditure		(454,931,259)	(495,353,121)
Proceeds from sale of property, plant and equipment	8.8	121,790	594,439
Ijarah lease rentals payment - net		(740,514)	(296,333)
Net cash used in investing activities		(455,549,983)	(495,055,015)
CASH FLOWS FROM FINANCING ACTIVITIES			
Proceeds from long term financing		107,212,796	682,001,245
Repayment of long-term financing		(151,882,033)	(52,392,337)
Repayment of short term financing		(250,000,000)	(400,000,000)
Subscription against right issue, net of share issue cost		391,300,574	-
Proceeds from short term financing			
(excluding running finance)		-	350,000,000
Net cash generated from financing activities		96,631,337	579,608,908
Net (decrease) / increase in cash and cash equivalents		(305,878,294)	34,683,706
Cash and cash equivalents at beginning of the year		(486,339,749)	(521,023,455)
Cash and cash equivalents at end of the year		(792,218,043)	(486,339,749)
CASH AND CASH EQUIVALENTS:			
Cash and bank balances	22	7,787,946	2,050,678
Short-term running finance	31	(800,005,989)	(488,390,427)
		(792,218,043)	(486,339,749)

The annexed notes from 1 to 57 form an integral part of these financial statements.

Chief Executive Officer

Chief Financial Officer



Statement of Changes in Equity for the year ended June 30, 2018

	Issued, subscribed and paid-up capital	Capital Reserve Surplus on revaluation of property, plant & equipment		nue Reserves Accumulated losses	Total Equity
	Rupees	Rupees	Rupees	Rupees	Rupees
Balance as at July 01, 2016 as previously reported	403,141,990	-	106,800,000	(143,798,093)	366,143,897
Impact of changes in accounting policies (net of tax) - note 7	-	215,117,511	-	-	215,117,511
Balance as at July 1, 2016 as (Restated)	403,141,990	215,117,511	106,800,000	(143,798,093)	581,261,408
Total comprehensive income for the year ended June 30, 2017					
Profit for the year	-	-	-	32,676,770	32,676,770
Remeasurement of defined benefit liability - net	-	-	-	(926,532)	(926,532)
	-	-	-	31,750,238	31,750,238
Transferred to unappropriated profit on account of					
incremental depreciation (net of tax) - note 25	-	(921,176)	-	921,176	-
Revaluation surplus on property, plant and equipment					
adjustment, due to change in tax rate - note 25	-	150,626	-	-	150,626
Balance as at June 30, 2017 (Restated)	403,141,990	214,346,961	106,800,000	(111,126,679)	613,162,272
Balance as at July 1, 2017 (Restated)	403,141,990	214,346,961	106,800,000	(111,126,679)	613,162,272
Total comprehensive income for the year ended June 30, 2017					
Loss for the year	-	-	-	(8,263,710)	(8,263,710)
Remeasurement of defined benefit liability - net	-	-	-	(236,821)	(236,821)
	-	-	-	(8,500,531)	(8,500,531)
Transferred to unappropriated profit on account of					
incremental depreciation (net of tax) - note 25	-	(880,276)	-	880,276	-
Revaluation surplus on property, plant and equipment					
adjustment, due to change in tax rate - note 25	-	137,462	-	-	137,462
Transaction with owners					
Issue of ordinary shares	403,141,990	-	-	-	403,141,990
Share issue costs	-	-	-	(11,841,416)	(11,841,416)
Balance as at June 30, 2018	806,283,980	213,604,147	106,800,000	(130,588,350)	996,099,777

The annexed notes from 1 to 57 form an integral part of these financial statements.

Chief Executive Officer

MUHAMMAD AAQIL JAH Chief Financial Officer



Notes to the Financial Statements

for the year ended June 30, 2018

1. NATURE AND STATUS OF THE COMPANY

Merit Packaging Limited ("the Company") was incorporated on January 28, 1980 in Pakistan as a public limited company under the repealed Companies Ordinance, 1984 and is listed on the Pakistan Stock Exchange. The registered office of the Company is situated at Lakson Square Building No. 2, Sarwar Shaheed Road, Karachi. The Company is mainly engaged in the manufacture and sale of printing and packaging materials.

2. GEOGRAPHICAL LOCATION AND ADDRESSES OF BUSINESS UNITS

The registered office of the Company is located at Lakson Square Building No. 2, Sarwar Shaheed Road, Karachi, Pakistan. The two factories of the Company are located at Plot No. 17-B, Sector 29, Korangi Industrial Township, Karachi, Pakistan, and Plot No. 224/B, Sunder Industrial Estate, Sunder, Raiwand Road, Lahore, Pakistan.

3. BASIS OF PREPARATION

3.1 Statement of compliance

These financial statements have been prepared in accordance with the approved accounting and reporting standards as applicable in Pakistan. The approved accounting and reporting standards applicable in Pakistan comprise of :

- International Financial Reporting Standards (IFRS) issued by the International Accounting Standards Board (IASB) as notified under the Companies Act, 2017; and
- Provisions of and directives issued under the Companies Act, 2017.

Where provisions of and directives issued under the Companies Act, 2017 differ from the IFRS, the provisions of and directives issued under the Companies Act, 2017 have been followed.

The third and fourth schedules to the Companies Act, 2017 became applicable to Company for the first time for the preparation of these financial statements. The Companies Act, 2017 (including its third and fourth schedules) forms an integral part of the statutory financial reporting framework applicable to the Company. Specific additional disclosures and changes to the existing disclosures have been included in these financial statements.

3.2 Basis of measurement

These financial statements have been prepared under the historical cost convention, except for revaluation of certain property, plant and equipment at fair value and recognition of certain employees retirement benefits at present value.

These financial statements are prepared following accrual basis of accounting except for cash flow information.

The preparation of these financial statements in conformity with approved accounting standards requires the management to make estimates, assumptions and use judgments that affect the application of policies and reported amounts of assets and liabilities and income and expenses. Estimates, assumptions and judgments are continually evaluated and are based on historic experience and other factors including reasonable expectations of future events. Revisions to accounting estimates are recognized prospectively commencing from the period of revision.

3.3 Functional and presentation currency

Items included in the financial statements of the Company are measured using the currency of the primary economic environment in which the Company operates (the functional currency). The financial statements are presented in Pak Rupees, which is the Company's functional and presentation currency.



for the year ended June 30, 2018

4. NEW STANDARDS, INTERPRETATIONS AND AMENDMENTS TO PUBLISHED APPROVED ACCOUNTING STANDARDS

4.1 Amendments that are effective in current year and are relevant to the Company

The Company has adopted the amendments to the following approved accounting standards as applicable in Pakistan which became effective during the year.

Amendments to IAS 7 'Statement of Cash Flow' became effective for the annual periods beginning on or after July 01, 2017 which is relevant to the Company. Amendments require disclosures that enable users of financial statements to evaluate changes in liabilities arising from financing activities, including both changes arising from cash flow and non-cash changes.

Amendments to IAS 12 'Income Taxes' became effective for the annual periods beginning on or after July 01, 2017. The amendment clarifying the requirements on recognition of deferred tax assets for unrealized losses on debt instruments measured at fair value.

4.2 Amendments not yet effective

The following amendments with respect to the approved accounting standards as applicable in Pakistan would be effective from the dates mentioned below against the respective standards:

Effective date (annual periods beginning on or after)

IFRS 2 Share-based Payments - Amendment to clarify the classification and measurement of share-based payment transactions. The amendments cover three accounting areas (a) measurement of cash-settled share-based payments; (b) classification of share-based payments settled net of tax withholdings; and (c) accounting for a modification of a share-based payment from cash-settled to equity-settled

January 01, 2018

IFRS 3 Business Combinations - Amendment requiring an entity to remeasure its previously held interest at fair value when it obtains control of a business that is a joint operation

January 01, 2019

IFRS 4 Insurance Contract - Amendments regarding applying IFRS 9- Financial Instruments with IFRS 4 - Insurance Contracts (Amendments to IFRS 4). The amendments provide two options for entities that issue insurance contracts within the scope of IFRS 4 that are overlay approach and deferral approach

Overlay approach: an option that permits entities to reclassify, from profit or loss to other comprehensive income, some of the income or expenses arising from designated financial assets

Deferral approach: an optional temporary exemption from applying IFRS 9 for entities whose predominant activity is issuing contracts within the scope of IFRS 4

The application of both approaches is optional and an entity is permitted to stop applying them before the new insurance contracts standard is applied

January 01, 2018



Notes to the Financial Statements

for the year ended June 30, 2018

Effective date (annual periods beginning on or after)

IFRS 9 Financial Instrument - Prepayment Features with Negative Compensation and modifications of financial liabilities. The amendment allow debt instruments with negative compensation prepayment features to be measured at amortized cost or fair value through other comprehensive income. The amendment also clarified that gains and losses arising on modifications of financial liabilities that do not result in derecognition should be recognized in profit or loss

January 01, 2019

IFRS 11 Joint Arrangement - The proposed amendments is to eliminate diversity in practice in the accounting for previously held interests in the assets and liabilities of a joint operation in transactions in which an entity obtains control, or joint control, of a joint operation that meets the definition of a business

January 01, 2019

IAS 12 Income tax - Recognize the income tax consequences of dividends where the transactions or events that generated distributable profits are recognized. The amendment clarifies that all income tax consequences of dividends (including payments on financial instruments classified as equity) are recognized consistently with the transaction that generates the distributable profits

January 01, 2019

IAS 19 Employee Benefits - The amendments require an entity:

To use the updated actuarial assumptions to determine current service cost and net interest for the remainder of the annual reporting period after plan amendment, curtailment and settlement when entity measure its net defined benefit liability, and;

To recognize in profit or loss as part of past service cost, or gain or loss on settlement, any reduction in a surplus, even if that surplus was not previously recognized because of impact of the asset ceiling

January 01, 2019

IAS 28 Investment in Associates and Joint Ventures - Clarification that an entity may elect, at initial recognition, to measure investments in an associate or joint venture at fair value through profit or loss separately for each associate or joint venture measuring an associate or joint venture at fair value

The amendment clarifies that an entity applies IFRS 9 'Financial Instruments' long-term interests in an associate or joint venture that form part of the net investment in the associate or joint venture but to which the equity method is not applied

January 01, 2019

IAS 40 Investment Property - Amendment to state that an entity shall transfer a property to, or from, investment property when, and only when, there is evidence of a change in use. A change of use occurs if property meets, or ceases to meet, the definition of investment property

January 01, 2018

4.3 Standards or interpretations not yet effective

The following new standards have been issued by the International Accounting Standards Board (IASB), which have been adopted locally by the Securities and Exchange Commission of Pakistan effective from the dates mentioned below against the respective standard:



for the year ended June 30, 2018

Effective date (annual periods beginning on or after)

IFRS 9	Financial Instruments	July 01, 2018
IFRS 15	Revenue from Contracts with Customers	July 01, 2018
IFRS 16	Leases	January 1, 2019

The following new standards and interpretations have been issued by the International Accounting Standards Board (IASB), which have not been adopted locally by the Securities and Exchange Commission of Pakistan (SECP):

IFRS 1 First Time Adoption of International Financial Reporting Standards

IFRS 14 Regulatory Deferral Accounts

IFRS 17 Insurance Contracts

The effects of IFRS 15 - Revenues from Contracts with Customers and IFRS 9 - Financial Instruments are still being assessed, as these new standards may have a significant effect on the Company's future financial statements.

The Company expects that the adoption of the other amendments and interpretations of the standards will not have any material impact and therefore will not affect the Company financial statement in the period of initial application.

5. SIGNIFICANT TRANSACTIONS AND EVENTS AFFECTING THE FINANCIAL POSITION AND PERFORMANCE

- a) During the year ended June 30, 2018, total issue of 40,314,199 right shares of Rs. 10 each amounting to Rs. 403,141,990 to the subscribers of the right shares have been allotted by the Allotment Committee in their meeting held on January 17, 2018 formed as per resolution passed by the Board of Directors in their meeting held on January 15, 2018.
- b) During the year ended June 30, 2018, total transfer from capital work in progress to property, plant and equipment amounted to Rs. 859.731 million.
- c) For discussion on the Company's performance, please refer to Director's report.

6. SIGNIFICANT ACCOUNTING POLICIES

The principal accounting policies applied in the presentation of these financial statements are set out below. These policies have been consistently applied to all the years presented, unless otherwise stated.

6.1 Property, plant and equipment

6.1.1 Owned

These are stated at cost less accumulated depreciation and impairment losses, if any, except for leasehold land, building on leasehold land and plant and machinery which are stated at revalued amount less accumulated depreciation, if any.

Depreciation is charged using the straight line method, whereby the cost or revalued amount of an asset less estimated residual value, if not insignificant, is written off over its estimated useful life.

The asset's residual values and useful lives are reviewed at each financial year end and adjusted if impact on depreciation is significant. Full month's depreciation is charged on addition, while no depreciation is charged in the month of disposal or deletion of assets.



Notes to the Financial Statements

for the year ended June 30, 2018

Incremental depreciation charged for the year on revalued assets is transferred from surplus on revaluation of property, plant and equipment to retained earnings during the year.

Maintenance costs and normal repairs are charged to profit and loss account as and when incurred. Major renewals and improvements are capitalized when it is probable that respective future economic benefits will flow to the Company and the cost of the item can be measured reliably and the assets so replaced, if any, are retired.

Gains and losses on disposal of property, plant and equipment are taken to the profit and loss account, and the related surplus on revaluation is transferred directly to retained earnings.

6.1.2 Leased

Finance lease

Leases where the Company has substantially all the risks and rewards of ownership are classified as finance leases. Assets subject to finance lease are stated at lower of present value of minimum lease payments under the lease agreement and the fair value of leased assets. The related obligation under the lease less financial charges allocated to future period are shown as liabilities.

Depreciation is charged on these assets by applying the straight line method at the rates given in note 8 to the financial statements. Financial charges are calculated at the rate implicit in the lease.

Operating lease

Leases including Ijarah financing where a significant portion of the risks and rewards of ownership are retained by the lessor are classified as operating leases. Payments made under operating leases are charged to profit and loss account on a straight-line basis over the lease / Ijarah term unless another systematic basis is representative of the time pattern of the Company's benefit.

6.1.3 Capital work-in-progress

Capital work-in-progress are stated at cost and consists of expenditure incurred, advances made and other costs directly attributable to operating fixed assets in the course of their construction and installation. Cost also includes applicable borrowing costs. Transfers are made to relevant operating fixed assets category as and when assets are available for use intended by the management.

6.2 Intangible assets

These are stated at cost less accumulated amortization and impairment loss, if any. Amortization is charged to profit and loss account over the useful life of the asset on a systematic basis applying the straight line method.

Software development costs are only capitalized to the extent that future economic benefits are expected to be derived by the Company.

6.3 Stores and spares

Stores and spares are stated at cost which is determined by using weighted average method except for goods in transit and in bond which are valued at cost comprising invoice value plus other charges paid thereon. Adequate provision is made for slow moving and obsolete items on periodic basis.

Spare parts of capital nature which can be used only in connection with an item of property, plant and equipment are classified as operating fixed assets under "Plant and machinery" category and are depreciated over a time period not exceeding the useful life of the related assets.



for the year ended June 30, 2018

6.4 Stock-in-trade

Stock-in-trade are stated at lower of weighted average cost and net realizable value, except for goods in transit and in bond which are stated at cost. Cost of work-in-process and finished goods comprises cost of direct material, labor and appropriate portion of manufacturing overheads. Adequate provision is made for slow moving and obsolete items on periodic basis.

Net realizable value signifies the estimated selling price in the ordinary course of business less cost necessary to be incurred to make the sale.

6.5 Trade debts and other receivables

Trade debts and other receivables are carried at original invoice amount being the fair value of the consideration to be received in future. An estimated provision is made against debts considered doubtful of recovery whereas debts considered irrecoverable are written off.

6.6 Taxation

6.6.1 Current

Current tax is the expected tax payable on the taxable income for the year, using tax rates enacted or substantively enacted at the reporting date, and any adjustment to tax payable in respect of previous years.

6.6.2 Deferred

Deferred tax is recognized using the balance sheet liability method in respect of all temporary differences arising from differences between the carrying amount of assets and liabilities in the financial statements and the corresponding tax bases. Deferred tax liabilities are generally recognized for all taxable temporary differences and deferred tax assets are recognized to the extent that it is probable that taxable profit will be available against which the deductible temporary differences, unused tax losses and tax credits can be utilized.

Deferred tax assets and liabilities are measured at the tax rates that are expected to apply to the period when the asset is realized or the liability is settled, based on tax rates (and tax laws) that have been enacted or substantively enacted by the balance sheet date.

The Company recognizes deferred tax asset/liability on deficit/surplus on revaluation of property, plant and equipment which is adjusted against the related deficit/surplus.

6.7 Surplus on revaluation of property, plant and equipment

Any revaluation increase arising on the revaluation of land, buildings, leasehold improvements and plant and machinery is recognised in other comprehensive income and presented as a separate component of equity as "Revaluation surplus on property, plant and equipment", except to the extent that it reverses a revaluation decrease for the same asset previously recognised in profit or loss, in which case the increase is credited to profit or loss to the extent of the decrease previously charged. Any decrease in carrying amount arising on the revaluation of land, buildings, leasehold improvements and plant and machinery is charged to profit or loss to the extent that it exceeds the balance, if any, held in the revaluation surplus on property, plant and equipment relating to a previous revaluation of that asset.

The revaluation reserve is not available for distribution to the Company's shareholders. The surplus on revaluation to the extent of incremental depreciation charged (net of deferred tax) is transferred to unappropriated profit.

During the year the Company changed its accounting policy in respect of the accounting and presentation of revaluation surplus on property, plant and equipment. Previously, the Company's accounting policy was in accordance with the provisions of repealed Companies Ordinance, 1984. Those provisions and resultant previous policy of the Company was not in alignment with the accounting treatment and presentation of revaluation surplus as prescribed in the IFRS. However, the Companies Act, 2017 has not specified any accounting treatment for revaluation surplus, accordingly the Company has changed the accounting policy



Notes to the Financial Statements

for the year ended June 30, 2018

and is now following the IFRS for prescribed accounting treatment and presentation of revaluation surplus. The detailed information and impact of this change in policy is provided in note 7 below.

6.8 Borrowings and their cost

Borrowings are initially recorded at the proceeds received. In subsequent periods, borrowings are stated at amortized cost using the effective yield method.

Borrowing costs are recognized as an expense in the period in which these are incurred except to the extent of borrowing costs that are directly attributable to the acquisition, construction or production of a qualifying asset. Such borrowing costs, if any, are capitalized as part of the cost of that asset.

6.9 Trade and other payables

Liabilities for trade and other amounts payable are stated at cost which is the fair value of the consideration to be paid in future for goods and services received, whether or not billed to the Company.

6.10 Provisions

A provision is recognized in the balance sheet when the Company has a present legal or constructive obligation as a result of a past event, it is probable that an outflow of resources embodying economic benefits will be required to settle the obligation and a reliable estimate can be made of the amount of obligation. Provisions are determined by discounting future cash flows at appropriate discount rate wherever required. Provisions are reviewed at each balance sheet date and adjusted to reflect current best estimate.

6.11 Cash and bank balances

Cash in hand and at bank are carried at nominal amount.

6.12 Impairment losses

The Company assesses at each balance sheet date whether there is any indication that assets other than stores and spares, stock in trade and deferred tax assets may be impaired. If such an indication exists, the recoverable amount of the assets is estimated in order to determine the extent of impairment loss, if any.

Where carrying values exceed the estimated recoverable amount, assets are written down to the recoverable amounts and the resulting impairment loss is recognized as expense in the profit and loss account, unless the asset is carried at revalued amount. Any impairment loss of a revalued asset is treated as a revaluation decrease.

6.13 Financial instruments

6.13.1 Financial assets

The Company classifies its financial assets in the following categories: at fair value through profit or loss, loans and receivables, held to maturity and available for sale. The classification depends on the purpose for which the financial assets were acquired. Management determines the classification of its financial assets at initial recognition. All the financial assets of the Company are carried as loans and receivables.

Loans and receivables

Loans and receivables are non-derivative financial assets with fixed or determinable payments that are not quoted in an active market. These are included in current assets, except for maturities greater than 12 months after the balance sheet date, which are classified as non-current assets. The Company's loans and receivables comprise 'trade debts', 'loans and deposits', 'other receivables' and 'cash and cash equivalents' in the balance sheet.

6.13.2 Financial liabilities

All financial liabilities are recognized at the time when the Company becomes a party to the contractual provisions of the instrument.



for the year ended June 30, 2018

A financial liability is derecognized when the obligation under the liability is discharged or cancelled or expired. Where an existing financial liability is replaced by another from the same lender on substantially different terms, or the terms of an existing liability are substantially modified, such an exchange or modification is treated as a derecognition of the original liability and the recognition of a new liability, and the difference in respect of carrying amounts is recognized in the profit and loss account.

6.14 Offsetting of financial assets and financial liabilities

Financial asset and financial liability is offset and the net amount is reported in the balance sheet if the Company has a legally enforceable right to set-off the recognized amounts and intends either to settle on a net basis or to realize the asset and settle the liability simultaneously.

6.15 Foreign currency translation

Transactions in foreign currencies are translated into Pak rupees at the exchange rates prevailing at the date of transactions. Monetary assets and liabilities in foreign currencies are translated into Pak rupees at the rates of exchange prevailing at the balance sheet date. Foreign exchange differences are recognized in the profit and loss account.

6.16 Employee retirement benefits

6.16.1Defined benefit plan

The Company has a gratuity scheme for all its permanent employees who attain the minimum qualification period for entitlement to gratuity. The Gratuity Fund is maintained by a trust created and duly approved. Contributions to the fund are made based on actuarial recommendations. The most recent actuarial valuation was carried out at June 30, 2018 using the projected unit credit method (refer note 43). The remeasurement gains/losses as per actuarial valuation done at financial year end are recognized immediately in other comprehensive income and all other expenses are recognized in accordance with IAS 19 "Employee Benefits" in the profit and loss account.

6.16.2Defined contribution plan

The Company operates a recognized provident fund scheme covering all permanent employees. Equal contributions are made to the Fund by the Company and the employees in accordance with the rules of the scheme.

6.16.3 Compensated absences

The liability in respect of compensated absences of employees is accounted for in the period in which the absences accrue.

6.17 Revenue recognition

Revenue comprises of the fair value of the consideration received or receivable from the sale of goods and services in the ordinary course of the Company's activities. Revenue from sale of goods is shown net of sales tax and sales discounts, if any.

Revenue is recognized when it is probable that the economic benefits associated with the transactions will flow to the Company and the amount of revenue can be measured reliably. The revenue arising from different activities of the Company is recognized on the following basis:

- Sale of goods are recorded when the risks and rewards are transferred, that is, on dispatch of goods to customers.
- Scrap sales are recognized on delivery to customers at realized amounts.
- Profit on bank deposit is accrued on time proportion basis by reference to the principle outstanding and the applicable rate of return.
- Commission on insurance premium are recognized on accrual basis.



Notes to the Financial Statements

for the year ended June 30, 2018

6.18 Cash and cash equivalents

For the purpose of cash flow statement, cash and cash equivalents comprise of cash in hand and balance with banks. Cash and cash equivalents also include bank overdrafts / short term financing that are repayable on demand and form an integral part of the Company's cash management.

6.19 Dividend and appropriation to reserves

Dividend and appropriation to reserves are recognized in the financial statements in the period in which these are approved.

6.20 Share capital

Share capital is classified as equity and recognized at the face value. Incremental costs directly attributable to the issue of new shares are shown as a deduction in equity.

6.21 Earnings / Loss per share

The Company presents earnings / loss per share data for its ordinary shares. Basic earnings / loss per share is calculated by dividing the profit or loss attributable to ordinary shareholders of the Company by weighted average number of ordinary shares outstanding during the period.

6.22 Related parties transactions

Transactions with related parties are based at an arm's length price and the transfer price is determined in accordance with the comparable uncontrolled price method.

6.23 Segment reporting

An operating segment is a component of the Company that engages in business activities from which it may earn revenues and incur expenses including revenues and expenses that relate to transactions with any of the Company's other components. The Company has only one reportable segment.

6.24 Significant accounting judgements and critical accounting estimates / assumptions

The preparation of financial statements in conformity with approved accounting standards requires the use of certain critical accounting estimates. It also requires management to exercise its judgement in the process of applying the Company's accounting policies. The matters involving a higher degree of judgement or complexity, or areas where assumptions and estimates are significant to the financial statements are as follows:

6.24.1 Defined benefit plan

Certain actuarial assumptions have been adopted as disclosed in note 43 to these financial statements for valuation of present value of defined benefit obligation and fair value of plan assets. Any changes in these assumptions in future years might affect actuarial gains / losses recognized in those years with corresponding effect on carrying amount of defined benefit plan liability / asset.

6.24.2 Provision for taxation

The Company takes into account the current income tax law and decisions taken by appellate authorities. Instances where the Company's view differs from the view taken by the tax authorities at the assessment stage and where the Company considers that it's view on items of material nature is in accordance with law, the amounts are shown as contingent liabilities.

6.24.3 Property, plant and equipment

The estimates for revalued amounts, if any, of different classes of property, plant and equipment, are based on valuation performed by external and internal professional valuers and recommendation of technical teams



for the year ended June 30, 2018

of the Company. The said recommendations also include estimates with respect to residual values and depreciable lives. Further, the Company reviews the value of the assets for possible impairment on an annual basis. Any change in the estimates in future years might affect the carrying amounts of the respective items of property, plant and equipment with a corresponding effect on the depreciation charge and impairment.

6.24.4 Stores, spares and stock in trade

The Company has made estimates for realizable amount of slow moving and obsolete stores, spares and stock-in-trade to determine provision for slow moving and obsolete items. Any future change in estimated realizable amounts might affect carrying amount of stores, spares and stock-in-trade with corresponding affect on amounts recognized in profit and loss account as provision/reversal.

7. Change in accounting policy of revaluation surplus on property, plant and equipment

On July 01, 2017 the Company changed its accounting policy for the revaluation surplus on property, plant and equipment, in accordance with requirements of the accounting and reporting standards as applicable in Pakistan under the Companies Act, 2017. Previously, the Company's accounting policy for surplus on revaluation of property, plant and equipment was in accordance with the provisions of section 235 of the repealed Companies Ordinance, 1984. Further, the revaluation surplus on property, plant and equipment was shown as a separate item below equity, in accordance with the presentation requirement of the repealed Companies Ordinance, 1984.

The Companies Act, 2017 has not retained the above mentioned specific accounting and presentation requirements of revaluation surplus on property, plant and equipment. Consequently, this impacted the Company's accounting policy for revaluation surplus on property, plant and equipment, and now the related accounting and presentation requirements set out in IAS 16 'Property, Plant and Equipment' are being followed by the Company. The new accounting policy is explained under note 6.7. Further, the revaluation surplus on property, plant and equipment is now presented in the statement of financial position and statement of changes in equity as a capital reserve i.e. part of equity.

In these financial statements the above explained change in accounting policy has been accounted for retrospectively, with the restatement of the comparative information.

The effect of the change is recognition and presentation of Rs. 213.604 million for revaluation surplus on property, plant and equipment as a capital reserve i.e. separate component of equity and derecognition of surplus on revaluation of property, plant and equipment of Rs. 213.604 million, previously presented below equity in the statement of financial position. Further, there is no effect on the profit and loss account and statement of comprehensive income for the year ended June 30, 2018.

	As	at July 01, 201	6	A	s at July 01, 201	17
	As previously reported on June 30, 2016	Adjustments Increase / (Decrease)	As restated on July 1, 2016	As previously reported on June 30, 2017	Adjustments Increase / (Decrease)	As restated on July 1, 2017
		(Rupees)			
Surplus on revaluation of property, plant and equipment (with in	equity) -	215,117,511	215,117,511	-	214,346,961	214,346,961
Accumulated losses	(36,998,093)	-	(36,998,093)	(4,326,679)	-	(4,326,679)
Net impact on equity	(36,998,093)	215,117,511	178,119,418	(4,326,679)	214,346,961	210,020,282
Surplus on revaluation of property, plant and equipment (below e	equity) 215,117,511	(215,117,511)	-	214,346,961	(214,346,961)	-
	178,119,418	-	178,119,418	210,020,282	-	210,020,282
Impact of change in accounting policy - June 30, 2018						Rupees
Surplus on revaluation of property, plant and equipment (within a	equity)					213,604,148
Accumulated losses						(23,788,350)
Surplus on revaluation of property, plant and equipment (below e	equity)					(213,604,148)
						(23,788,350)



Notes to the Financial Statements

for the year ended June 30, 2018

8. PROPERTY, PLANT AND EQUIPMENT

Description	land (note 8.1)	Building/ improvements on leasehold land	machinery (note 8.3)	Furniture and fixtures	Vehicles	Office equipment	Computer	Electrical installation	
	Rupees	Rupees	Rupees	Rupees	Rupees	Rupees	Rupees	Rupees	Rupees
Net carrying value basis									
year ended June 30, 2018									
Opening net book value	205,333,320	136,754,746	976,774,509	6,507,368	14,681,396	4,306,512	2,614,664	40,009,782	1,386,982,297
Addition (at cost)		31,029,393	799,874,510	386,000	1,458,924	1,303,305	7,723,739	17,955,484	859,731,355
Disposal (NBV)				(6)	(13,201)	(4:	2) (28	-	(13,277)
Depreciation charged		(5,770,104)	(78,268,439)	(902,875)	(2,638,915)	(1,342,77	2) (1,313,327	(2,914,957)	(93,151,389)
Closing net book value (refer note 8.2)	205,333,320	162,014,035	1,698,380,580	5,990,487	13,488,204	4,267,003	9,025,048	55,050,309	2,153,548,986
Gross carrying value basis									
year ended June 30, 2018									
Cost / revalued amount	205,333,320	217,713,590	2,190,676,625	10,880,120	24,175,555	9,172,47	6 13,915,842	67,547,168	2,739,414,696
Accumulated depreciation	200,000,020	(53,366,336)	(477,960,187)	(4,889,633)	(10,687,351)	(4,905,47			(569,136,433)
Accumulated impairment		(2,333,219)	(14,335,858)	-	-	-	- (1,070,77	(60,200)	(16,729,277)
Closing net book value (refer note 8.2)	205,333,320	162,014,035	1,698,380,580	5,990,487	13,488,204	4,267,00	3 9,025,048		2,153,548,986
<u>g</u> ()	=======================================	,,	-,-,-,,	-,,,,,,,,	,,	,,	,,,,,,,,,,		_,,
Depreciation rate									
(% per annum)		2.50% to 3.33%	2.50% to 20%	3.33% to 20%	3.33% to 25%	3.57% to 20%	5% to 33.33%	3.33% to 4%	
Description		Leasehold land (note 8.1)	improvements on leasehold land	machinery (note 8.3)	Furniture and fixtures	Vehicles	Office equipment	1	ctrical allation Total
		Rupees	Rupees	Rupees	Rupees	Rupees	Rupees	Rupees Ru	upees Rupees
Net carrying value basis year ended June 30, 2017									
Opening net book value	205,333,320	119,212,426	569,925,766	1,470,688	13,962,446	2,778,99	6 2,350,476	13,671,105	928,705,223
Addition (at cost)		21,958,859	457,706,842	5,873,604	3,447,726	2,482,62	2 1,412,163	28,189,391	521,071,207
Disposal (NBV)	-	-	(1)	-	(495,120)	-	-	-	(495,121)
Depreciation charged	-	(4,416,539)	(50,858,098)	(836,924)	(2,233,656)	(955,10	6) (1,147,975	(1,850,714)	(62,299,012)
Closing net book value	205,333,320	136,754,746	976,774,509	6,507,368	14,681,396	4,306,51	2,614,664	40,009,782	1,386,982,297
Gross carrying value basis									
year ended June 30, 2017									
Cost / revalued amount	205,333,320	186,684,197	1,390,849,871	11,008,220	22,798,431	10,013,77	8 7,633,509	49,591,684	1,883,913,010
Accumulated depreciation		(47,596,232)	(399,739,504)	(4,500,852)	(8,117,035)	(5,707,26			(480,201,436)
Accumulated impairment		(2,333,219)	(14,335,858)	-	•	(*,***,=*		(60,200)	(16,729,277)
Net book value	205,333,320	136,754,746	976,774,509	6,507,368	14,681,396	4,306,51			1,386,982,297
	200,000,020		,,	-,- 07,000	,504,070	1,000,01	2,01,001	10,000,102	
Depreciation rate									

^{8.1} This leasehold land of 17,111 square yards is located at Sector 29, Korangi Industrial Township, Karachi.



for the year ended June 30, 2018

- 8.2 The cost of fully depreciated assets which are still in use as at June 30, 2018 is Rs. 57.283 million (2017: 32.380 million) having written down value of Rs. 2.431 million (2017: Rs. 0.750 million).
- 8.3 Plant and machinery includes capital spares amounting to Rs. 200.808 million (2017: 86.363 million) having written down value of Rs. 179.214 million (2017: 74.133 million).

		Note	2018 Rupees	2017 Rupees
8.4	The depreciation charge for the year has been allocated as follows:			
	Cost of sales General and administrative expenses Selling and distribution expenses	35 36 37	90,748,037 1,118,992 1,284,360 93,151,389	59,959,695 1,221,073 1,118,245 62,299,013

8.5 The Company has revalued its leasehold land, building and improvement on leasehold land and plant and machinery on September 01, 2004, June 25, 2009, June 30, 2012 and May 27, 2016 by an independent valuer M/s. Akbani and Javed Associates on the basis of market value.

The incremental value of the leasehold land, building and improvement on leasehold land and plant and machinery so revalued are being depreciated over the remaining useful lives of these assets at the date of revaluation.

Out of the revaluation surplus, an amount of Rs. 217.231 million (2017: Rs. 218.471 million) including land remains undepreciated as at June 30, 2018.

8.6 Had there been no revaluation, the net book value of the specific classes of property, plant and equipment would have been as follows:

	Net book value		
	2018	2017	
	Rupees	Rupees	
Leasehold land	608,737	608,737	
Building / Improvements on leasehold land	157,692,371	132,121,763	
Plant and machinery	1,690,195,785	967,661,219	
	1,848,496,893	1,100,391,719	

8.7 Fair value measurement

- 8.7.1 Fair value of property, plant and equipment are based on the valuations carried out by an independent valuer M/s Akbani & Javed Associates Engineering & Valuation Consultants on the basis of market value.
- 8.7.2 Fair value of land and building are based on assumptions considered to be level 2 in the fair value hierarchy due to significant observable inputs used in the valuation, while fair value of plant and machinery are considered to be level 3 in the fair value hierarchy due to significant unobservable inputs used in the valuation.

Valuation techniques used to derive level 2 fair values - Land and Building

Fair value of land and building has been derived using a sales comparison approach. Sale prices of comparable land and buildings in close proximity are adjusted for differences in key attributes such as location and size of the property. Moreover value of building also depends upon the type of construction, age and quality. The most significant input in this valuation approach is price / rate per square foot in particular locality. This valuation is considered to be level 2 in fair value hierarchy due to significant observable inputs used in the valuation.



Notes to the Financial Statements

for the year ended June 30, 2018

Valuation techniques used to derive level 3 fair values - Plant and Machinery

In the absence of current prices in an active market, the fair value is determined by taking into account the following factors:

- Make, model, country of origin etc.;
- Operational capacity;
- Present physical condition;
- Resale prospects; and
- Obsolescence.

The valuation is considered to be level 3 in the fair value hierarchy due to the above unobservable inputs used in the valuation. Most significant input in this valuation is the current replacement cost which is adjusted for factors above.

8.7.3 A reconciliation from opening balances to closing balances of fair value measurements categorised in level 3 is provided below:

	2018 Rupees	2017 Rupees
Opening balance (level 3 recurring fair values) Additions - Cost Disposals - WDV Depreciation charge	976,774,509 799,874,510 - (78,268,439)	569,925,766 457,706,842 (1) (50,858,098)
Closing balance (level 3 recurring fair values)	1,698,380,580	976,774,509

- 8.7.4 There were no transfers between levels 2 and 3 for recurring fair value measurement during the year.
- 8.8 The following operating fixed assets were disposed off during the year:

Description	Cost/ revaluation	Accumulated depreciation/impairment	Book value	Sale proceeds	Mode of disposal	Particulars of buyer
	Rupees	Rupees	Rupees	Rupees		
Vehicles	40,300	27,100	13,200	17,000	Company Policy	Hasan Raza - Ex employee
	41,500	41,499	1	30,000	Insurance Claim	Century Insurance Company Limited
	81,800	68,599	13,201	47,000		
Plant and machines	ry 47,757	47,757	-	2,300	Scrap	Super Cool Players - Karachi
Office equipment	2,144,607	2,144,565	42	53,500	Scrap	Super Cool Players - Karachi
Computers equipme	nt 1,441,407	1,441,379	28	17,440	Scrap	Super Cool Players - Karachi
Furniture and fixtu	res 514,100	514,094	6	1,550	Scrap	Super Cool Players - Karachi
Total - 2018	4,229,671	4,216,394	13,277	121,790		
Total - 2017	1,513,440	1,018,319	495,121	594,439		



Notes to the Financial Statements for the year ended June 30, 2018

	1	Note	2018 Rupees	2017 Rupees
9.	CAPITAL WORK-IN-PROGRESS			
	This comprises of:			
	Civil works Plant and machinery		64,990,295 42,536,226	66,353,207 447,216,473
		9.1	107,526,521	513,569,680
9.1	Movement of carrying amount			
	Year end June 30, 2017 Opening balance Additions (at cost) Transfer to fixed assets	9.2	513,569,680 453,688,196 (859,731,355)	539,287,766 495,353,121 (521,071,207)
	Closing balance		107,526,521	513,569,680

^{9.2} This includes borrowing cost capitalized amounting to Rs. 36.264 million (2017: Rs. 36.232 million) as per IAS 23. The rate of capitalization is 7.15% (2017: 6.96%) per annum.

10. INTANGIBLE ASSETS

	Net carrying value basis Opening book value Additions (at cost) Amortisation charged Closing net book value	10.1	48,233 1,243,061 (199,640) 1,091,654	86,633 (38,400) 48,233
	Gross carrying value basis Cost Accumulated amortisation		6,475,877 (5,384,223)	5,232,817 (5,184,584)
	Net book value		1,091,654	48,233
	Amortisation rate per annum		20%	20%
10.1	The amortisation for the year has been allocated as follows:			
	Cost of sales General and administrative expenses Selling and distribution expenses	35 36 37	62,934 106,758 29,948	14,000 24,400
			199,640	38,400
11.	LONG-TERM LOANS AND ADVANCES			
	(Secured - considered good) Loans			
	Due from employees Current portion shown under current assets	11.1 17	727,638 (213,800)	676,030 (208,000)
	Advance to supplier	,	513,838	468,030 732,000
			513,838	1,200,030



Notes to the Financial Statements

for the year ended June 30, 2018

- 11.1 These represent interest free loans provided to employees for the purchase of motor vehicles in accordance with the terms of employment and are secured by original registration documents of vehicle and demand promissory notes. The loans are repayable over a period of five years in equal monthly installments.
- 11.2 Chief Executive Officer and Directors have not taken any loans / advances from the Company.

			2018	2017
		Note	Rupees	Rupees
12.	LONG-TERM DEPOSITS			
	Power and fuel Deposit against Ijarah finance Others	12.1	4,995,727 375,034 8,392,459	4,995,727 523,790 7,590,794
			13,763,220	13,110,311

12.1 These deposits do not carry any interest or markup and are not recoverable within one year.

13. DEFERRED TAXATION

Deferred taxation comprises of: Taxable temporary differences:			
Surplus on revaluation of fixed assets	5	3,626,873	4,123,872
Accelerated tax depreciation allowance		218,963,275	166,578,183
Gross deferred tax liabilities		222,590,148	170,702,055
Deductible temporary differences:			
Unabsorbed tax depreciation		220,846,045	154,684,001
Turnover tax		-	12,723,089
Tax credit		61,299,098	31,361,809
Employee retirement benefit		969,598	902,967
Provision for slow moving and obsolete items		1,454,195	1,305,011
Provision for doubtful debts		944,821	695,118
Provision for compensated absences		368,934	391,869
Gross deferred tax assets		(285,882,691)	(202,063,864)
13	.2	63,292,543	31,361,809

- 13.1 Total deferred tax asset arising due to timing difference calculated at applicable tax rates as at balance sheet date amounted to Rs. 175.855 million (2017: Rs. 92.078 million) debit. Out of this deferred tax asset of Rs. 112.562 million (2017: Rs. 60.717 million) has not been recognized in these financial statements in accordance with the stated accounting policy of the Company.
- 13.2 Deferred tax asset has been recognized to the extent of excess deductible temporary differences over and above taxable temporary differences. The deferred tax asset recognized includes an unadjusted tax credit available on capital expenditure at a rate of 10% under section 65B of Income Tax Ordinance, 2001 amounting to Rs. 61.299 million (2017: Rs. 31.362 million), which is carried forward and adjustable against future tax liability for two years including minimum tax on turnover.



Notes to the Financial Statements for the year ended June 30, 2018

		Note	2018 Rupees	2017 Rupees
		1010	Rupces	rapees
14.	STORES AND SPARES			
	Stores	,		
	In hand In transit		56,202,642 1,047,483	48,452,304 670,697
	Canada		57,250,125	49,123,001
	Spares In hand In transit		42,645,036 1,362,735	45,019,953 2,862,093
			44,007,771	47,882,046
			101,257,896	97,005,047
	Provision for slow moving and obsolete stores and spares	14.1	(3,941,118)	(3,160,409)
			97,316,778	93,844,638
14.1	Provision for slow moving and obsolete stores and spares comprises:			
	Balance at beginning of the year Provision for the year		3,160,409 780,709	2,944,237 216,172
	Balance at end of the year		3,941,118	3,160,409
15.	STOCK-IN-TRADE Raw materials			
	In hand		257,767,080	226,634,929
	In transit		28,933	919,660
	Packing materials		257,796,013 9,318,785	227,554,589 5,049,467
	Provision for slow moving and obsolete stock in trade	15.1	267,114,798 (1,073,348)	232,604,056 (1,189,626)
	Work-in-process	35	266,041,450 61,445,937	231,414,430 42,882,044
	Finished goods	35	57,413,989	52,056,978
			384,901,376	326,353,452
15.1	Provision for slow moving and obsolete stock in trade comprises:			
	Balance at beginning of the year (Reversal) for the year		1,189,626 (116,278)	1,284,450 (94,824)
	Balance at end of the year		1,073,348	1,189,626
16.	TRADE DEBTS			
	(Unsecured - considered good) Due from associated companies Others	16.1	53,564,595 556,022,777	25,100,847 358,885,066
	O MINIO		609,587,372	383,985,913
	Considered doubtful Provision for doubtful debts	16.4	3,258,003 (3,258,003)	2,317,058 (2,317,058)
			609,587,372	383,985,913



Notes to the Financial Statements

for the year ended June 30, 2018

Note	2018 Rupees	2017 Rupees
16.1 This comprises amounts receivable from:		
Century Paper and Board Mills Limited GAM Corporation (Private) Limited SIZA Foods (Private) Limited Colgate-Palmolive (Pakistan) Limited Caraway (Private) Limited	2,544,638 248,300 540,088 47,247,920 2,983,649 53,564,595	3,973,260 - 1,115,250 20,012,337 - 25,100,847
16.2 The aging of related party balances at the balance sheet date is as follows: Not past due Past due 1-30 days Past due 30-90 days Past due over 90 days	51,590,706 289,323 1,088,446 596,120	23,551,901 1,375,901 173,045
	53,564,595	25,100,847

^{16.3} The maximum amount due from related parties at the end of any month during the year was Rs. 55.952 million (2017: Rs. 38.879 million).

16.4 Provision for doubtful debts

	Balance at beginning of the year Provision for doubtful debts Bad debts written off Balance at end of the year		2,317,058 3,258,003 (2,317,058) 3,258,003	2,317,058
17.	LOANS AND ADVANCES			
	Loans (Secured - considered good) Current portion of long-term loans Advances (Unsecured - considered good)	11	213,800	208,000
	To employees To suppliers	17.1 17.2	524,561 2,664,437	58,250 9,180,594
			3,188,998	9,238,844
			3,402,798	9,446,844

^{17.1} These loans are granted to employees of the Company which do not carry mark-up in accordance with their terms of employment.

^{17.2} This represents advances to suppliers in the normal course of business and does not carry any interest or markup.

^{17.3} Chief Executive Officer and Directors have not taken any loans and advances from the Company.



for the year ended June 30, 2018

		Note	2018 Rupees	2017 Rupees
18.	TRADE DEPOSITS AND SHORT TERM PREPAYMENTS			
	Security deposits Prepayments	18.1 18.2	486,000 1,160,155	2,973,660 2,046,175
			1,646,155	5,019,835

- 18.1 This represents short term deposits in the normal course of business and does not carry any interest or markup.
- 18.2 This includes prepaid insurance premium of Rs. 0.005 million (2017: Rs. 1.000 million) to M/s Century Insurance Company limited, an associated undertaking.

19. OTHER RECEIVABLES

(Unsecured-considered good)			
Due from associated company	19.1	-	123,168

19.1 This represents insurance claim receivable from Century Insurance Company Limited, an associated company.

20. TAX REFUND DUE FROM GOVERNMENT

	Sales tax and special excise duty receivable Income tax refundable	198,908,880 86,899,906	178,535,852 72,180,190
		285,808,786	250,716,042
21.	TAXATION - NET		
	Advance tax	35,888,322	27,960,472
	Provision for taxation 41	-	-
		35,888,322	27,960,472

21.1 The income tax assessments of the Company have been finalised by the tax authorities upto Tax Year 2017 (accounting year ended June 30, 2017).

22. CASH AND BANK BALANCES

Cash with banks in current accounts Cash in hand	6,766,206 1,021,740	760,919 1,289,759
	7,787,946	2,050,678

23. AUTHORIZED SHARE CAPITAL

Number of ordinary shares of Rs.10/- each 2018 2017 No. of shares

100,000,000	100,000,000	Ordinary shares of Rs. 10/- each	1,000,000,000	1,000,000,000



Notes to the Financial Statements

for the year ended June 30, 2018

				2018	2017
			Note	Rupees	Rupees
24.	· · · · · · · · · · · · · · · · · · ·	SCRIBED AND of ordinary	D PAID-UP CAPITAL		
	shares of R	s.10/- each			
	2018	2017			
	77,775,551 2,852,847	37,461,352 2,852,847	Fully paid in cash Issued as bonus shares fully paid	777,755,510 28,528,470	374,613,520 28,528,470
	80,628,398	40,314,199		806,283,980	403,141,990
	46,312,710	22,543,068	Shares held by associated undertakings	463,127,100	225,430,680

24.1 During the year ended June 30, 2018, total issue of 40,314,199 right shares of Rs. 10 each amounting to Rs. 403,141,990 to the subscribers of the right shares have been allotted by the Allotment Committee in their meeting held on January 17, 2018 formed as per resolution passed by the Board of Directors in their meeting held on January 15, 2018.

25. SURPLUS ON REVALUATION OF FIXED ASSETS

Gross surplus Balance as at July 01, Transfer to unappropriated profit in respect of incremental depreciation charged during the year - (net of deferred tax) Related deferred tax liability	218,470,833 (880,276) (359,537) (1,239,813)	219,786,799 (921,176) (394,790) (1,315,966)
Surplus on revaluation of fixed assets as at June 30,	217,231,020	218,470,833
Related deferred tax effect: Balance as at July 01, Effect of changes in tax rate Incremental depreciation charged during the year	(4,123,872) 137,462 359,537 (3,626,873)	(4,669,288) 150,626 394,790 (4,123,872)
	213,604,147	214,346,961

25.1 The revaluation surplus on property, plant and equipment is a capital reserve, and is not available for distribution to the shareholders in accordance with section 241 of the Companies Act, 2017.

26. ACCUMULATED LOSSES

	Revenue reserve General reserve Accumulated losses		106,800,000 (130,588,350)	106,800,000 (111,126,680)
			(23,788,350)	(4,326,680)
27.	SUBORDINATED LOAN - UNSECURED			
	From associated undertaking	27.1	100,000,00	100,000,000



for the year ended June 30, 2018

27.1 This subordinated loan has been obtained from an associated undertaking. The rate of markup is 0.5% over last business day of three months KIBOR of preceding quarter. During the year, the effective mark-up rate was 6.74% per annum (2017: 6.58% per annum). This loan shall remain sub-ordinated to the financing facilities extended by the banks to the Company. The loan shall not be repaid until the entire amount of financing facilities and any payments due in respect of financing facilities or any other finance extended / provided by the banks to the Company, have been paid in full by the Company to the banks and the banks have notified to the sponsors of such payments; and / or the banks otherwise give any permission in writing to the Company to make full or part of the payments due under the long term financing to the associated undertakings.

	Note	2018 Rupees	2017 Rupees
LONG TERM FINANCING			
Secured From banking companies Al Baraka Bank (Pakistan) Limited Dubai Islamic Bank Pakistan Limited Habib Bank Limited Bank Islami Pakistan Limited JS Bank Limited UBL Bank Limited Less: Current portion shown under current liabilities	32	137,959,310 166,556,007 186,417,585 175,000,000 97,850,000 96,753,486 (233,706,402)	156,250,000 221,985,802 223,969,823 200,000,000 103,000,000 (151,882,036)
Unsecured	28.1 28.2	626,829,986	753,323,589
From associated undertaking	28.2	440,000,000 1,066,829,986	440,000,000 1,193,323,589

- 28.1 These loans have been obtained from financial institutions for the purpose of financing capital expenditure and secured against first pari passu charge on specific property, plant and equipments of the Company. The effective rate of mark-up was 6.73% to 7.91% (2017: 6.59% to 7.73%) payable quarterly. The tenure of these financing facilities is five to six years including one year grace period.
- 28.2 This loan has been obtained from an associated undertaking. An aggregate amount of Rs. 540 million was received out of which Rs. 100 million has been converted into subordinated loan (note 27). During the year, the repayment of loan has been rescheduled and the amount is now repayable in twenty equal quarterly installments commencing from July 2020. The rate of markup is 0.5% over last business day of three months KIBOR of preceding quarter. During the year, the effective mark-up rate was 6.74% per annum (2017: 6.58% per annum).

29. TRADE AND OTHER PAYABLES

Creditors 29.1 Accrued liabilities	516,597,173 18,964,796	209,925,113 15,178,926
Payable to gratuity fund 43.1.		2,045,670
Advances from customers	533,621	997,311
Short term deposits	-	5,000
Retention money payable	-	53,400
Workers' Welfare Fund	250,956	250,956
Workers' Profit Participation Fund 29.2	· -	149,028
Others	1,151,527	865,133
	544,053,599	229,470,537

29.1 This includes an amount of Rs. 1.346 million (2017: Rs. Nil) payable in foreign currency equivalent to Pak Rupees and amount payable to associated companies amounting to Rs. 273.565 million (2017: Rs. 63.776 million).



Notes to the Financial Statements

for the year ended June 30, 2018

		Note	2018 Rupees	2017 Rupees
29.2	Workers' Profit Participation Fund			
	Balance at July 01 Interest on funds utilized in Company's business Allocation for the year	40 39	149,028 3,503	511,381 15,257 149,028
			152,531	675,666
	Amount paid during the year		(152,531)	(526,638)
	Balance at June 30		-	149,028
30.	MARK-UP ACCRUED Mark-up accrued on: Short-term borrowings Long term financing		14,529,055 10,180,285	9,052,780 9,717,453
			24,709,340	18,770,233
31.	SHORT-TERM BORROWINGS			_
	From banking companies - secured Running finance From associated company - unsecured	31.1 31.2	800,005,989	488,390,427 250,000,000
			800,005,989	738,390,427

31.1 The Company has short term running finance facilities from various banks under mark-up arrangements in aggregate amount of Rs. 1,170.000 million (2017: Rs. 870.000 million) having mark-up at rates ranging from 7.15% to 7.70% (2017: 6.91% to 7.58%) per annum calculated on a daily product basis and payable quarterly. The unutilized balance at the end of the year was Rs. 369.995 million (2017: Rs. 381.610 million).

The Company also has a facility for opening letters of credit under mark-up arrangements as at June 30, 2018 amounting to Rs. 490.000 million (2017: Rs. 490.000 million) from various commercial banks. The unutilized balance at the end of the year was Rs. 94.420 million (2017: Rs. 479.721 million).

These arrangements are secured by pari passu hypothecation charge on stores and spares, stock-in-trade and trade debts.

31.2 This short-term borrowing facility was obtained from an associated undertaking. The rate of markup was 0.5% over last business day of three months KIBOR of preceding quarter. This has now been repaid.

32. CURRENT PORTION OF LONG TERM-FINANCING

Current portion	28	233,706,402	151,882,036
-----------------	----	-------------	-------------

33. CONTINGENCIES AND COMMITMENTS

33.1 Contingencies

There was no contingent liability as at the balance sheet date.

33.2 Commitments

The Company was committed as at the balance sheet date as follows:



for the year ended June 30, 2018

- a) Stores, spares and raw materials under contractual obligation amounted to Rs. 9.547 million (2017: Rs. 3.538 million).
- b) Capital expenditures under letter of credit amounted to Rs. 395.518 million (2017: Rs. 10.279 million).
- c) The amount of future Ijarah rentals for Ijarah financing and the period in which these payments will become due are as follows.

		2018	2017	
	Note	Rupees	Rupees	
Not later than one year		1,086,252	796,488	
Later than one year and not later than five years		3,110,950	2,787,708	
		4,197,202	3,584,196	
SALES - NET				
Gross sales		2,862,425,284	2,109,902,951	
Sales tax		(412,884,237)	(308,450,877)	
		2,449,541,047	1,801,452,074	
COST OF SALES				
Materials consumed		1,751,213,532	1,209,548,461	
Salaries, wages and other benefits	35.1	175,709,528	134,021,406	
Packing material consumed		51,457,672	42,460,048	
Outsourced services		26,163,677	39,050,317	
Stores and spares consumed		60,367,550	48,116,009	
Power and fuel		67,520,759	42,753,709	
Depreciation	8.4	90,748,037	59,959,695	
Amortisation	10.1	62,934	14,000	
Rent, rates and taxes		25,385,750	12,850,489	
Repairs and maintenance		10,504,152	5,978,467	
Vehicle running expenses		1,829,470	1,369,901	
Insurance	22.2 ()	10,674,321	8,182,685	
Ijarah lease rentals	33.2 (c)	190,303	95,038	
Printing and stationery		1,281,757	972,434	
Communication charges		1,422,390	1,147,036	
Travelling and conveyance Fees and subscription		2,317,524 651,250	1,133,346	
Software license fee		1,604,941	863,895 1,022,693	
Other expenses		3,256,980	2,551,599	
Manufacturing cost		2,282,362,527	1,612,091,228	
Opening work-in-process		42,882,044	63,105,673	
Closing work-in-process	15	(61,445,937)	(42,882,044)	
		(18,563,893)	20,223,629	
Cost of goods manufactured		2,263,798,634	1,632,314,857	
Opening stock of finished goods		52,056,978	37,206,591	
Closing stock of finished goods	15	(57,413,989)	(52,056,978)	
		(5,357,011)	(14,850,387)	
	·	2,258,441,623	1,617,464,470	

^{35.1} Salaries and other benefits include Rs. 6.193 million (2017: Rs. 4.992 million) in respect of staff retirement benefits.



Notes to the Financial Statements

for the year ended June 30, 2018

		2018	2017
	Note	Rupees	Rupees
GENERAL AND ADMINISTRATIVE EXPENSES			
Salaries and other benefits	36.1	40,049,180	32,963,927
Depreciation	8.4	1,118,992	1,221,073
Amortisation	10.1	106,758	24,400
Rent, rates and taxes		646,200	319,286
Repairs and maintenance		475,084	378,602
Ijarah lease rentals	33.2 (c)	550,211	201,295
Vehicle running expenses		2,900,855	1,549,205
Insurance		329,073	341,410
Printing and stationery		933,124	746,380
Communication charges		1,386,772	1,178,895
Travelling and conveyance		1,477,452	961,227
Fees and subscription		677,329	441,963
Software license fee		1,752,481	736,965
Service fee to associated undertakings		1,600,080	2,250,359
Electricity charges		87,133	61,272
Others		368,214	336,944
		54,458,938	43,713,203

^{36.1} Salaries and other benefits include Rs. 2.260 million (2017: Rs. 2.372 million) in respect of staff retirement benefits.

37. SELLING AND DISTRIBUTION EXPENSES

Salaries and other benefits	37.1	12,082,196	9,737,235
Depreciation	8.4	1,284,360	1,118,245
Amortisation	10.1	29,948	_
Repairs and maintenance		46,923	51,618
Vehicle running expenses		1,708,891	1,486,609
Insurance		281,197	266,771
Printing and stationery		86,811	84,424
Communication charges		704,319	737,462
Travelling and conveyance		1,200,497	1,609,623
Software license fee		729,519	327,471
Advertisement		968,435	440,509
Cartage outward		20,205,687	17,811,298
Others		195,316	1,801,509
		39,524,099	35,472,774

^{37.1} Salaries and other benefits include Rs. 0.626 million (2017: Rs. 0.602 million) in respect of staff retirement benefits.

38. OTHER INCOME

Insurance agency commission from associated undertaking	2,089,836	1,162,931
Scrap sales	2,422,833	1,639,779
Gain on disposal of property, plant and equipment	108,513	99,318
	4,621,182	2,902,028



for the year ended June 30, 2018

			2018	2017
		Note	Rupees	Rupees
39.	OTHER OPERATING EXPENSES			
	Legal and professional charges		1,312,696	1,446,335
	Auditors' remuneration: Statutory audit		353,000	353,000
	Special reports and sundry services		244,480	162,700
	Out-of-pocket expenses		208,600	184,980
			806,080	700,680
	Workers' Profit Participation Fund	29.2	-	149,028
	Workers' Welfare Fund		-	56,631
	Director fees Donations		420,000	130,000 62,000
	Foreign exchange loss	39.1	25,306	30,511
	Bad debt expense	0,11	3,258,003	2,317,058
	Brokerage and commission		519,706	-
			6,341,791	4,892,243
39.1	Exchange loss / (gain) is earned from actual currency translation.			
40.	FINANCIAL CHARGES			
	Mark-up / interest on:			
	Sub-ordinated loan		6,737,206	6,582,192
	Long-term financing		70,968,460	48,510,979
	Short-term borrowings Interest on Workers Profit Participation Fund	29.2	56,220,796 3,503	44,061,330 15,257
	interest on workers from farticipation fund	29.2	133,929,965	99,169,758
	Bank charges and commission		1,327,946	866,745
	Bank charges and commission		135,257,911	100,036,503
44	TAN ATHON			
41.	TAXATION			
	Current	21	-	-
	Prior		98,119	912,241
	Deferred		(31,696,542)	(30,814,102)
		41.1	(31,598,423)	(29,901,861)

41.1 The current year's tax liability of the Company amounts to Rs. 30.650 million (2017: Rs. 18.170 million). This has been fully adjusted against available tax credit of Rs. 113.145 million (2017: Rs. 49.532 million) under section 65B at the rate 10% on the cost of plant and machinery capitalised during this year and last year. Unadjusted tax credit of Rs. 82.495 million (2017: Rs. 31.362 million) is available for adjustment against two subsequent years' tax charge. The Company has booked deferred tax asset of Rs. 61.299 million (2017: Rs. 31.362 million) against this unadjusted tax credit.

41.2 Comparison of tax provision against tax assessments

		1	ax assessment /
Tax / Financial Years		Tax provision	Tax return
		Rupees	Rupees
2016-17	41.2.1	-	(27,966,961)
2015-16	41.2.2	-	(33,328,707)
2014-15	41.2.3	7,575,192	(29,460,832)



Notes to the Financial Statements

for the year ended June 30, 2018

- 41.2.1 Tax liability for Tax Year 2017 amounting to Rs. 18.170 million, was fully adjusted against the available tax credits under section 65B. Tax refundable as per assessment, represents refundable as declared in the tax return of the Company arising due to advance taxes suffered during the tax year.
- 41.2.2Tax liability for Tax Year 2016 amounting to Rs. 16.085 million, was fully adjusted against available tax credits under section 65B. Tax refundable as per assessment, represents refundable as declared in the tax return of the Company arising due to advance taxes suffered during the tax year.
- 41.2.3 Tax liability for Tax Year 2015 amounting to Rs. 20.912 million was adjusted to the extent of Rs. 13.337 million, against available tax credits under section 65B. Tax refundable as per assessment represents, refundable as amended by the Commissioner of the Income Tax vide an order passed under section 122(5A) dated June 6, 2017.
- 41.3 The numerical reconciliation between average tax rate and the applicable tax rate has not been presented during the year in these financial statements as the total tax liability of the Company is covered under Section 113 "Minimum tax" of the Income Tax Ordinance, 2001.
- 41.4 The applicable income tax rate for Tax Year 2018 was reduced to 30% on account of changes made to Income Tax Ordinance 2001 through Finance Act 2015. Deferred tax is computed at the rate of 29% on account of changes made to Income Tax Ordinance, 2001 through Finance Act 2018, applicable to the expected period when temporary differences are expected to be reversed / utilised.

		2018	2017
		Rupees	Rupees
42.	EARNINGS PER SHARE - BASIC AND DILUTED		(Restated)
	(Loss) / profit for the year (Rupees) Weighted average number of ordinary shares outstanding (Loss) / earnings per share - basic and diluted (Rupees)	(8,263,710) 60,146,272 (0.14)	32,676,770 43,248,519 0.76

There is no dilutive effect on the basic earnings per share of the Company.

43. RETIREMENT BENEFIT

43.1 Defined benefit plan

The scheme provides for terminal benefits for all its permanent employees who qualify for the scheme at varying percentages of last drawn basic salary. The percentage depends on the number of service years with the Company. Annual charge is based on actuarial valuation carried out as at June 30, 2018, using the Projected Unit Credit Actuarial Cost Method.

The Company faces the following risks on account of gratuity:

Final salary risk - The risk that the final salary at the time of cessation of service is greater than what the Company has assumed. Since the benefit is calculated on the final salary, the benefit amount would also increase proportionately.

Asset volatility - Most assets are invested in risk free investments i.e. Government Bonds / Treasury bills. However, investments in equity instruments is subject to adverse fluctuations as a result of change in the market price.

Discount rate fluctuation - The plan liabilities are calculated using a discount rate set with reference to corporate bond yields. A decrease in corporate bond yields will increase plan liabilities, although this will be partially offset by an increase in the value of the current plans' bond holdings.



for the year ended June 30, 2018

Investment risks - The risk of the investment underperforming and not being sufficient to meet the liabilities. This risk is mitigated by closely monitoring the performance of investment.

Risk of insufficiency of assets - This is managed by making regular contribution to the Fund as advised by the actuary.

			2018	2017
		Note	Rupees	Rupees
43.1.1	Liability recognised in balance sheet			
	Fair value of plan assets	43.1.3	48,066,503	47,499,994
	Present value of defined benefit obligation	43.1.4	(54,622,029)	(49,545,664)
-	Closing net liability	29	(6,555,526)	(2,045,670)
43.1.2	Movement of the liability recognized in the balance sheet			
	Opening net liability		(2,045,670)	1,459,893
	Charge for the year	43.1.5	(6,986,519)	(3,741,478)
	Remeasurement losses recognized in other comprehensive income	43.1.6	(333,551)	(1,323,617)
_	Contribution made during the year		2,810,214	1,559,532
_	Closing net liability		(6,555,526)	(2,045,670)
43.1.3	Movement in the fair value of plan assets			
	Fair value as at July 01		47,499,994	45,695,824
	Expected return on plan assets	43.1.5	3,798,389	3,313,973
	Remeasurement - Actuarial losses	43.1.6	(3,191,623)	(1,538,102)
	Contribution by the employer		2,810,214	1,559,532
_	Benefits paid	43.1.4	(2,850,471)	(1,531,233)
-	Fair value as at June 30	43.1.1	48,066,503	47,499,994
43.1.4	Movement in the present value of defined benefit obligation			
	Obligation as at July 01		(49,545,664)	(44,235,931)
	Current service cost	43.1.5	(6,935,274)	(3,903,853)
	Interest cost	43.1.5	(3,849,634)	(3,151,598)
	Remeasurement - Actuarial gains	43.1.6	2,858,072	214,485
_	Benefits paid	43.1.3	2,850,471	1,531,233
-	Obligation as at June 30	43.1.1	(54,622,029)	(49,545,664)
43.1.5	Expenses recognised in profit and loss account			
	Current service cost	43.1.4	6,935,274	3,903,853
	Interest cost	43.1.4	3,849,634	3,151,598
_	Expected return on plan assets	43.1.3	(3,798,389)	(3,313,973)
_	Expense for the year	43.1.2	6,986,519	3,741,478
	Actual return on plan assets		606,766	1,775,871



Notes to the Financial Statements for the year ended June 30, 2018

_			2018	2017
		Note	Rupees	Rupees
43.1.6	Remeasurement losses recognized in other comprehens	sive income		
	Remeasurement gain on defined benefit obligation	43.1.4	2,858,072	214,485
_	Remeasurement losses on plan assets	43.1.3	(3,191,623)	(1,538,102)
	Remeasurement losses	43.1.2	(333,551)	(1,323,617)

43.1.7 Composition of the fair value of plan assets

	20	2018		2017	
	Rupees	Percentage	Rupees	Percentage	
Debt	27,735,811	58%	26,475,298	56%	
Equity and Mutual fund	7,734,069	16%	8,957,901	19%	
Cash with banks	12,596,623	26%	12,066,795	25%	
	48,066,503		47,499,994		

43.1.8 The expected contribution to funded gratuity scheme for the year ending June 30, 2019 is Rs. 5.482 million. This is the amount by which the net defined benefit liability is expected to increase. The amount of remeasurement to be recognised in other comprehensive income will be worked out as at the next valuation.

		2018	2017
		Percentage	Percentage
43.1.9	Principal actuarial assumptions		
	Following were the significant actuarial assumptions used in the valuation:		
	Discount rate per annum Expected rate of return on plan assets per annum Expected rate of increase in salary per annum (short term) Expected rate of increase in salary per annum (long term)	9.00% 9.00% 9.25% 9.00%	8.00% 8.00% 8.25% 8.00%
43.1.10	Sensitivity analysis	Rupees	Percentage
	Current liability +1% discount rate -1% discount rate +1% salary increase rate -1% salary increase rate +10% withdrawal rate -10% withdrawal rate 1 year mortality age set back 1 year mortality age set forward	54,622,029 50,415,134 59,542,770 59,740,196 50,173,633 54,407,596 54,836,463 54,651,318 54,592,850	-7.70% 9.01% 9.37% -8.14% -0.39% 0.39% 0.05%

43.1.11 Maturity Profile

Year 1	7,870,091
Year 2	2,598,637
Year 3	1,850,681
Year 4	3,585,740
Year 5	7,971,719
Year 6 to year 10	32,942,300
Year 11 and above	104,054,741

Undiscounted Payments



for the year ended June 30, 2018

43.2 Defined contribution plan

The Company has contributory provident fund scheme for benefit of all its permanent employees under the title of "Merit Packaging Limited - Employees Contributory Provident Fund Trust". The fund is maintained by the Trustees and all decisions regarding investments and distribution of income etc. are made by the Trustees.

- 43.2.1 The Trustees have intimated that the size of the Fund as at December 31, 2017 was Rs. 102.5 million (2016: Rs. 117.707 million).
- 43.2.2 As intimated by the Trustees, the cost of the investment made at December 31, 2017 was Rs. 84.623 million (2016: Rs. 87.574 million) which is equal to 82.56% (2016: 74.40%) of the total fund size. The fair value of the investment was Rs. 93.576 million at that date. The category wise break up of investment as per Section 218 of the Companies Act, 2017 is given below:

	Rupees	Percentage
Debt	50,126,893	48.90%
Mutual fund	36,610,137	35.72%
Cash with banks	6,839,416	6.67%

43.2.3 According to the Trustees, investments out of provident fund have been made in accordance with the provisions of Section 218 of the Companies Act, 2017 and the rules made thereunder.

		Note	2018 Rupees	2017 Rupees
44.	CASH GENERATED FROM OPERATIONS			
	(Loss) / profit before taxation Adjustment for non-cash items and other items:		(39,862,133)	2,774,909
	Gain on disposal of operating property, plant and equipment		(108,513)	(99,318)
	Financial charges		135,257,911	100,036,503
	Depreciation		93,151,389	62,299,013
	Amortisation		199,640	38,400
	Provision for doubtful debts		3,258,003	2,317,058
	Provision for slow moving stock and obsolete items		664,431	121,348
	Ijarah lease rentals		740,514	296,333
			233,163,375	165,009,337
	Profit before working capital changes		193,301,242	167,784,246
	Working capital changes	44.1	11,866,932	(104,546,669)
			205,168,174	63,237,577
44.1	Working capital changes			
	(Increase) / decrease in current assets:			
	Stores and spares		(4,252,849)	(12,209,793)
	Stock-in-trade		(58,431,646)	(28,546,319)
	Trade debts		(228,859,462)	(89,998,494)
	Loans and advances		6,044,046	(1,930,521)
	Trade deposits and short-term prepayments		3,373,680	8,394,645
	Other receivables Tax refund due from Government		123,168	22,011,104
	Tax retund due from Government		(20,379,516)	(52,822,598)
	Increase in current liabilities:		(302,382,579)	(155,101,976)
	Trade and other payables (excluding unclaimed dividend)		314,249,511	50,555,307
	Trade and other payables (excluding unclaimed dividend)			
			11,866,932	(104,546,669)



Notes to the Financial Statements

for the year ended June 30, 2018

45. RECONCILIATION OF MOVEMENT OF LIABILITIES TO CASH FLOWS ARISING FROM FINANCING ACTIVITIES

	Liabi		
Description	Long Term	Short Term	Total
	Financing	Financing	
]	Rupees	
			_
Balance as at July 1, 2017	1,445,205,625	250,000,000	1,695,205,625
Proceeds from long term financing	107,212,796	=	107,212,796
Repayment of long-term financing	(151,882,033)	-	(151,882,033)
Repayment of short term financing	-	(250,000,000)	(250,000,000)
Balance as at June 30, 2018	1,400,536,388	-	1,400,536,388

46. TRANSACTIONS WITH RELATED PARTIES

The related parties comprise of related group companies, local associated companies, staff retirement funds, directors and key management personnel.

Transactions with related parties and remuneration and benefits to key management personnel under the terms of their employment are as follows:

Nature of transaction	Nature of Relation	Basis of Relation	2018	2017
			Rupees	Rupees
Sales of goods, Services and Reimburser	ment of expenses:			
Colgate Palmolive Pakistan Limited	Associated company	Common Director	272,133,270	155,019,862
Century Paper & Board Mills Limited	Associated company	Common Director	27,843,107	30,352,366
GAM Corporation (Private) Limited	Associated company	Common Director	3,145,145	2,292,838
SIZA Foods (Private) Limited	Associated company	Common Director	3,046,947	2,166,584
Caraway (Private) Limited	Associated company	Common Director	5,547,990	-
Ajinomoto Lakson Pakistan (Private)Limited	Associated company	Common Management	1,182,594	-
Purchase of goods, services and Reimbu	rsement of expenses:			
Century Paper & Board Mills Limited	Associated company	Common Director	1,379,138,181	975,560,755
Century Insurance Company Limited	Associated company	Common Director	19,019,149	15,279,661
Princeton Travels (Private) Limited	Associated company	Common Director	1,924,164	5,524,368
Lakson Business Solutions Limited	Associated company	Common Director	2,421,326	1,384,005
SIZA Services (Private) Limited	Associated company	Common Director and		
		15.31% shares held	1,456,860	1,447,260
SIZA (Private) Limited	Associated company	Common Director and		
		9.70% shares held	114,258	521,736
Sybrid (Private) Limited	Associated company	Common Director	161,839	145,255
Cyber Internet Services (Private) Limited	Associated company	Common Director	522,792	256,073
Express Publication (Private) Limited	Associated company	Common Management	235,848	-
SIZA Foods (Private) Limited	Associated company	Common Director	87,000	72,900
Colgate Palmolive Pakistan Limited	Associated company	Common Director	-	671,707
Rent & Other Allied Charges				
Hassanali & Gulbano Lakhani Foundation	Associated company	Trustee	237,594	223,398



Notes to the Financial Statements for the year ended June 30, 2018

Nature of transaction	Nature of Relation	Basis of Relation	2018 Rupees	2017 Rupees
Insurance Agency Commission				
Century Insurance Company Limited	Associated company	Common Director	2,089,836	1,162,931
Insurance Claim				
Century Insurance Company Limited	Associated company	Common Director	1,215,395	813,979
Loan obtained				
SIZA Commodities (Private) Limited	Associated company	Common Director at 11.24% shares held		350,000,000
Loan Repayment SIZA Commodities (Private) Limited	Associated company	Common Director		
SIZA Commodities (Filvate) Emilied	Associated company	and 11.24% shares h		100,000,000
SIZA Services (Private) Limited	Associated company	Common Director at 15.31% shares held	nd	300,000,000
Markup Accrued				
SIZA (Private) Limited	Associated company	Common Director at 9.70% shares held		35,543,836
SIZA Commodities (Private) Limited	Associated company	Common Director as	nd	
SIZA Services (Private) Limited	Associated company	11.24% shares held Common Director at 15.31% shares held	nd	2,203,645 8,400,595
Others				, ,
Remuneration and other benefits	Key Management Personnel	Employees	24,079,079	21,153,137
Contribution to Staff Retirement	1 CISOIMCI	Employees	21,075,075	21,100,107
Benefit Plans	Employees Fund		12,050,234	7,682,167
			2018	2017
			Rupees	Rupees
Year end balances				
Receivable from associated compa	anies		53,564,595	25,224,015
Payable to associated companies			281,845,655	67,134,793
Long-term financing from associa	ted company		440,000,000	440,000,000
Sub-ordinated loan			100,000,000	100,000,000
Short-term financing from associa	ted company		-	250,000,000

^{46.2} There are no transactions with key management personnel other than under their terms of employment.



Notes to the Financial Statements

for the year ended June 30, 2018

47. REMUNERATION OF CHIEF EXECUTIVE AND EXECUTIVES

The aggregate amounts charged in the financial statements for remunerations, including all benefits to Chief Executive and Executives of the Company were as follows:

		2018			2017	
	Chief			Chief		
	Executive	Executives	Total	Executive	Executives	Total
	Rupees	Rupees	Rupees	Rupees	Rupees	Rupees
Managerial remuneration	4,284,600	4,194,420	8,479,020	3,626,532	2,778,228	6,404,760
House rent	1,923,876	1,874,928	3,798,804	1,627,752	1,241,820	2,869,572
Bonus	713,025	695,845	1,408,870	603,347	460,888	1,064,235
Retirement benefits	385,296	353,254	738,550	326,064	138,636	464,700
Motor vehicle expenses	191,780	589,189	780,969	164,276	379,795	544,071
Medical allowances	427,524	416,652	844,176	361,716	275,952	637,668
Total	7,926,101	8,124,288	16,050,389	6,709,687	5,275,319	11,985,006
Number of persons	1	3	4	1	2	3

- 47.1 The current and corresponding year figures include remunerations of Company's Executives whose basic salary exceeds twelve hundred thousand rupees in a financial year.
- 47.2 The Chief Executive and Executives are also provided with free use of Company maintained cars.
- 47.3 Aggregate amount charged in these financial statements in respect of directors fee is Rs. 0.420 million (2017: Rs. 0.130 million) paid to three non-executive Directors.

48. CAPACITY AND PRODUCTION

Printing is a service industry involving the processing of printing material on a mix of different size machines having 1 to 9 colour units. The paper and board used is dependent on the customers' requirements ranging from 38 gsm to 450 gsm of a large variety of products involving several processes during and post printing. Due to many variables and complexities involved, the capacity is not determinable.

	2018	2017
	Rupees	Rupees
49. FINANCIAL INSTRUMENTS BY CATEGORY		
Financial assets as per balance sheet		
Loans and receivables at amortized cost		
Long-term loans	727,638	676,030
Long-term deposits	13,763,220	13,110,311
Trade debts	609,587,372	383,985,913
Short-term deposits	486,000	2,973,660
Other receivables	-	123,168
Cash and bank balances	7,787,946	2,050,678
	632,352,176	402,919,760
Financial liabilities as per balance sheet		
Financial liabilities measured at amortized cost		
Subordinated loan	100,000,000	100,000,000
Long-term financing	1,300,536,388	1,345,205,625
Long-term deposits	542,059	645,165
Trade and other payables	544,053,599	229,470,537
Mark-up accrued	24,709,340	18,770,233
Short-term borrowings	800,005,989	738,390,427
	2,769,847,375	2,432,481,987



for the year ended June 30, 2018

50. FAIR VALUE OF FINANCIAL ASSETS AND LIABILITIES

Fair value is the amount for which an asset could be exchanged, or a liability settled, between knowledgeable, willing parties, in an arm's length transaction. The carrying values of all financial assets and liabilities reflected in the financial statements approximate their fair values.

51. FINANCIAL RISK MANAGEMENT OBJECTIVES AND POLICIES

51.1 Risk management policies

The Company's objective in managing risks is the creation and protection of share holders' value. Risk is inherent in the Company's activities, but it is managed through a process of ongoing identification, measurement and monitoring, subject to risk limits and other controls. The process of risk management is critical to the Company's continuing profitability. The Company is exposed to credit risk, liquidity risk and market risk (which includes interest rate risk and price risk) arising from the financial instruments it holds.

The Company finances its operations through equity, borrowings and management of working capital with a view to maintaining an appropriate mix between various sources of finance to minimize risk.

51.2 Credit risk

Credit risk represents the accounting loss that would be recognized at the reporting date if counter parties fail to perform as contracted and arises principally from trade and other receivables. The Company's policy is to enter into financial contracts with reputable counter parties in accordance with the internal guidelines and regulatory requirements.

Exposure to credit risk

The carrying amounts of the financial assets represent the maximum credit exposures before any credit enhancements. The carrying amounts of financial assets exposed to credit risk at reporting date are as under:

	2018	2017
	(Rupees i	in thousands)
Loans and deposits	14,977	16,760
Trade debts	609,587	383,986
Other receivables	-	123
Bank balances	6,766	761
	631,330	401,630
The aging of trade receivable at the reporting date is:		
Not past due	519,685	283,544
Past due 1-30 days	48,674	55,752
Past due 30-90 days	29,696	37,147
Past due 90 days	11,532	7,543
	609,587	383,986

All the trade debtors at balance sheet date are domestic parties.

To manage exposure to credit risk in respect of trade receivables, management performs credit reviews taking into account the customer's financial position, past experience and other factors. Where considered necessary, advance payments are obtained from certain parties. Sales made to certain customers are secured through letters of credit.



Notes to the Financial Statements

for the year ended June 30, 2018

The exposure to banks is managed by dealing with variety of major banks and monitoring exposure limits on continuous basis. The rating of banks ranges from A to AAA.

Concentration of credit risk

Concentration of credit risk arises when a number of counter parties are engaged in similar business activities or have similar economic features that would cause their abilities to meet contractual obligation to be similarly affected by the changes in economic, political or other conditions. The Company believes that it is not exposed to major concentration of credit risk.

Impaired assets

During the year no assets have been impaired, impairment on account of trade debts amounts to Rs 3.258 million (2017: Rs. 2.317 million).

51.3 Liquidity risk

Liquidity risk is the risk that the Company will encounter difficulty in meeting its financial obligations as they fall due. The Company's approach to managing liquidity is to ensure, as far as possible, that it will always have sufficient liquidity to meet its liabilities when due, under both normal and stress conditions, without incurring unacceptable losses or risking damage to the Company's reputation.

The following are the contractual maturities of financial liabilities, including interest payments and excluding the impact of netting agreements, if any:

				2018			
	Carrying Amount	Contractual Cash Flows	Six months or less	Six to Twelve months	One to Two years	Two to Five years	Over Five years
			(Rup	ees in thous	ands)		
Subordinated loan	100,000	135,491	3,529	3,471	7,019	12,008	109,464
Long term financing	1,300,536	1,590,780	164,844	160,239	321,610	594,480	349,607
Long term deposits	542	542	-	-	-	542	-
Trade and other payables	544,054	544,054	544,054	-	-	-	-
Mark-up accrued	24,709	24,709	24,709	-	-	-	-
Short term borrowings	800,006	800,006	800,006	-	-	-	-
	2,769,847	3,095,582	1,537,142	163,710	328,629	607,030	459,071
				2017			
	Carrying Amount	Contractual Cash Flows	Six months or less	Six to Twelve months	One to Two years	Two to Five years	Over Five years
			(Rup	pees in thous	sands)		
Subordinated loan	100,000	126,891	3,332	3,278	6,208	9,198	104,875
Long term financing	1,345,206	1,628,176	93,517	150,075	397,631	674,014	312,939
Long term deposits	645	645	-	-	· -	645	-
Trade and other payables	229,470	229,470	229,470	_			
Mark-up accrued	18,770	18,770	18,770	-		-	-
Short term borrowings	738,390	738,390	738,390	-	-	-	-
	2,432,481	2,742,342	1,083,479	153,353	403,839	683,857	417,814



for the year ended June 30, 2018

51.4 Market risk

Market risk is the risk that changes in market price, such as foreign exchange rates, interest rates and equity prices will effect the Company's income or the value of its holdings of financial instruments.

51.4.1 Currency risk

Foreign currency risk is the risk that the value of financial asset or a liability will fluctuate due to a change in foreign exchange rates. It arises mainly where receivables and payables exist due to transactions entered into in foreign currencies. The Company's exposure to foreign currency risk is as follows:

	2018	2017
	(Rupees	in thousands)
Foreign bills payable	1,346	-
Contractual obligations	405,065	13,817
Net exposure	406,411	13,817

The following significant exchange rates have been applied:

Aver	age rate	Repo	orting date rate
2018	2017	2018	2017
	(Ru	pees)	
110.63	104.74	121.60	104.86

At reporting date, if the PKR had strengthened by 10% against the US Dollar with all other variables held constant, post-tax (loss) / profit for the year would have been lower / higher by the amount shown below, mainly as a result of net foreign exchange gain on net foreign currency exposure at reporting date.

	Ave	rage rate_	Repo	rting date rate
	2018	2017	2018	2017
_		(Rupees in	1 thousand	s)
Effect on (loss) or profit	40,641	1,382	40,641	1,382

The weakening of the PKR against US Dollar would have had an equal but opposite impact on the post tax (loss) / profits.

The sensitivity analysis prepared is not necessarily indicative of the effects on (loss) / profit for the year and assets / liabilities of the Company.

51.4.2Interest rate risk

Interest rate risk is the risk that the fair value or future cash flows of a financial instrument will fluctuate because of changes in market interest rates. Majority of the interest rate exposure arises from long term loans and short term borrowings. At the balance sheet date the interest rate profile of the Company's interest-bearing financial instruments is as follows:



Notes to the Financial Statements

for the year ended June 30, 2018

	2018	2017	2018	2017
	Effe	ective rate	Carry	ing amount
	(In	percent)	(Rupees	in thousands)
Financial Liabilities				
Variable rate instruments				
Long term loans	7.12%	6.90%	 1,300,563	1,345,206
Subordianted loan	6.74%	6.58%	 100,000	100,000
Short term borrowings	7.63 %	7.02%	800,006	738,390

Cash flow sensitivity analysis for variable rate instruments

A change of 100 basis points in interest rates at the reporting date would have decreased / (increased) loss for the year by the amounts shown below. This analysis assumes that all other variables, in particular foreign currency rates, remain constant. The analysis is performed on the same basis for 2017.

	Profit a	Profit and loss	
	100 bp	100 bp	
	Increase	Decrease	
As at June 30, 2018			
Cash flow sensitivity - Variable rate financial liabilities (Rs' 000)	(22,005)	22,005	
As at June 30, 2017			
Cash flow sensitivity - Variable rate financial liabilities (Rs' 000)	(21,836)	21,836	

The sensitivity analysis prepared is not necessarily indicative of the effects on (loss) / profit for the year and assets / liabilities of the Company.

52. CAPITAL RISK MANAGEMENT

The Company's objectives when maintaining capital are to safeguard the entity's ability to continue as a going concern, so that it can continue to provide returns for shareholders and benefits for other stakeholders through the optimisation of the debt and equity balance.

The Company sets the amount of capital it requires in proportion to risk. The Company manages its capital structure and makes adjustments to it in the light of changes in economic conditions and the risk characteristics of the underlying assets. In order to maintain or adjust the capital structure, the Company may issue new shares or adjust the amount of dividends paid to shareholders.

The Company management believes on maintaining appropriate mix of debt and equity capital and monitors capital on the basis of the net debt to equity ratio. The net debt is defined as long and short term borrowings offset by cash and bank balances. The equity includes ordinary share capital and reserves.

The Company is not subject to any externally imposed capital requirements.



for the year ended June 30, 2018

53. FAIR VALUE MEASUREMENT OF FINANCIAL INSTRUMENTS

Fair value is the price that would be received to sell an asset or paid to transfer a liability in an orderly transaction between market participants at the measurement date.

Underlying the definition of fair value is the presumption that the Company is a going concern and there is no intention or requirement to curtail materially the scale of its operations or to undertake a transaction on adverse terms.

A financial instrument is regarded as quoted in an active market if quoted prices are readily and regularly available from an exchange dealer, broker, industry group, pricing service or regulatory agency, and those prices represent actual and regularly occurring market transactions on an arm's length basis.

IFRS 13 'Fair Value Measurement' requires the Company to classify fair value measurements and fair value hierarchy that reflects the significance of the inputs used in making the measurements of fair value hierarchy has the following levels:

- Level 1: Quoted prices (unadjusted) in active markets for identical assets or liabilities.
- Level 2: Inputs other than quoted prices included within level 1 that are observable for the asset either directly that is, derived from prices.
- Level 3: Inputs for the asset or liability that are not based on observable market data (that is unadjusted) inputs.

Transfer between levels of the fair value hierarchy are recognised at the end of the reporting period during which the changes have occurred.

As of the reporting date, none of the financial instruments of the Company are carried at fair value.

The carrying values of all other financial assets and liabilities reflected in the financial statements approximate their fair values.

54. DATE OF AUTHORISATION FOR ISSUE

These financial statements were authorized for issue on September 17, 2018 by the Board of Directors of the Company.

			2018	2017
			No. of er	nployees
55.	NUN	MBER OF EMPLOYEES		
	a)	Number of employees as at June 30	304	252
		Average number of employees during the year	280	250
	b)	Number of factory employees as at June 30	264	212
		Average number of factory employees during the year	239	208



for the year ended June 30, 2018

CORRESPONDING FIGURES

Corresponding figures have been rearranged and reclassified, wherever necessary for the purpose of comparison. However, no significant reclassifications has been made during the year.

57. **GENERAL**

Figures have been rounded off to the nearest rupee, unless otherwise stated.

Chief Executive Officer

Chief Financial Officer







Form of Proxy

I/We				
of				
a member of l	MERIT PACKAGINO	G LIMITED hereby ap	point	
of —				
or failing him				
of				
22 nd day of O	ne Annual General ctober 2018 and at any	adjournment thereof.		Company to be held on the
Folio No.	CDC Participant ID No.	CDC Account/ Sub-Account No.	No. of Shares Held	Signature
Name _			Name	
Notes · -	1 The provy must h	ne a member of the Cor	mnany	

- 2. The signature must tally with the specimen signature/s registered with the Company.
- 3. If a proxy is granted by a member who has deposited his/her shares into Central Depository Company of Pakistan Limited, the proxy must be accompanied with participant's ID number and CDC account/sub-account number alongwith attested photocopies of Computerized National Identity Card (CNIC) or the Passport of the beneficial owner. Representatives of corporate members should bring the usual documents required for such purpose.
- 4. The Instrument of Proxy properly completed should be deposited at the Registered Office of the Company not less than 48 hours before the time of the meeting.



			ر انهم کن
	ا کرتے ہیں مسلمی امساہ	پیچنگ کمیٹڈ مقرر کرتا 1 کرتی ہوں	
			کنک کفی دفیر ملام
		ی اسما ق	ِ یا ان کی غیرحاضری میں ^ک ن
	ه و ه بطو رمیر ۱/ هما را امختار نا مه (پیکیجنگ لمیٹڈ کا رکن ہے ک	
	ند ہور ہا ہے یا اس کے کسی ملتو ی		
		ما ری طرف سے حق رائے وہی	
	/ ہما رے دستخط سے جا ری ہوا۔	۔۔۔۔۔ ۲۰۱۸ کومیر ہے	ر خبر
	حصص کی تعدا د	سی ڈی سی کھا تہ نمبر	فو ليونمبر
وستخط			
	گواه نمبر ۲		دا هنمبرا
	نواه پر دستنظ		د اه بر ا خط
	- نام		
	ا كن يل ابن طرق عن شاختر	. ۋىنمېر	' بیوٹرا رُزڈ قو می شناختی کا ر
ن کا ر ڈ نمبر	- جبيونرانزدنو في سنا ⁹		
ن کا ر ڈنمبر	- پیورانزدنو ی سنا (- پیته — -		
ن کا ر ڈنمبر			ر ایات:
		کمپنی کا رکن (ممبر) ہو نا ضروری .	۔ مقار (پراکس) کا



MERIT PACKAGING LIMITED

A Lakson Group Company

17-B, Sec 29, Korangi Industrial Area, Karachi-75180/Pakistan Tel: (92 213) 501 7180, 5544, website: www.meritpack.com